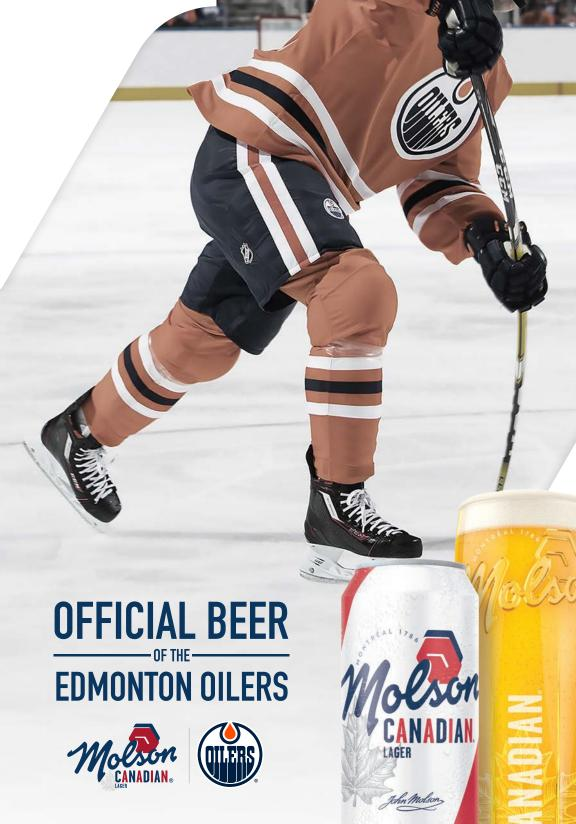
# EDMONTON OILERS



# 2020-21 SEASON MEDIA GUIDE





"MUST BE LEGAL DRINKING AGE. MOLSON CANADIAN IS A REGISTERED TRADEMARK OF MOLSON CANADA 2005.
THE EDMONTON OILERS NAME AND ASSOCIATED LOGOS ARE TRADEMARKS OF EDMONTON OILERS HOCKEY CORP. AND ARE USED UNDER LICENSE.

LAGER



# **EDMONTON OILERS**


#### TABLE OF CONTENTS

Table of Contents		Adam Larsson	
Ice District Overview		Connor McDavid	
About OEG		James Neal	
About Rogers Place	4	Ryan Nugent-Hopkins	
TEAM MANAGEMENT AND STAFF		Darnell Nurse	
Daryl A. Katz - Owner & Governor	6	Joakim Nygard	
Bob Nicholson - Chief Executive Officer & Vice Chair OEG		Jesse Puljujarvi	
Tom Anselmi, President & COO, EOHC & ICE District		Kris Russell	
Ken Holland - General Manager and		Patrick Russell	
President of Hockey Operations	9	Mike Smith	
All-Time Oilers General Manager Records		Kyle Turris	
Keith Gretzky - Assistant General Manager		Kailer Yamamoto	90
Bill Scott - Director, Salary Cap Management and		IN THE SYSTEM	
Assistant to the President, Hockey Operations	13	Tyler Benson	94
Wayne Gretzky - Vice Chair OEG		Maxim Berezkin	
Kevin Lowe - Vice Chair OEG/ Alternate Governor		Filip Berglund	
Tyler Wright- Director of Amateur Scouting		Matei Blumel	
Bob Green - Assistant Director of Amateur Scouting		Evan Bouchard	
Archie Henderson - Director of Pro Scouting		Skyler Brind'amour	
Oilers Scouting/ Hockey Operations Staff		Philip Broberg	
		Matthew Cairns	
COACHING STAFF/ TEAM STAFF		Maxim Denezhkin	
Dave Tippett - Head Coach		Filip Engaras	
Tippett Head Coaching Records		Anton Forsberg	
All-Time Oilers Head Coaching Records		Joseph Gambardella	
Jim Playfair - Associate Coach		Dylan Holloway	
Glen Gulutzan - Assistant Coach		Philip Kemp	
Brian Wiseman - Assistant Coach		Michael Kesselring	
All-Time Oilers Coaching Staffs		Ilya Konovalov	
Dustin Schwartz - Goaltending Coach		William Lagesson	
David Pelletier - Skating Coach	32	Raphael Lavoie	
Jeremy Coupal - Video Coach		Theodor Lennstrom	
Medical Staff	33	Jeremias Lindewall	
Oilers Training Staff		Kirill Maksimov	
Oilers Communications & Team Services	34	Cooper Marody	
2019-20 OILERS ORGANIZATIONAL DEPTH CHART	36	Tomas Mazura	
2013-20 OILLING ONGANIZATIONAL DEI TII GIIANT	30	Ryan McLeod	
PLAYER PROFILES		Markus Niemelainen	
Josh Archibald	40	Aapeli Rasanen	
Tyson Barrie	42	Olivier Rodrigue	
Ethan Bear	44	Ostap Safin	
Alex Chiasson	46	Dmitri Samorukov	
Leon Draisaitl	48	Carter Savoie	
Tyler Ennis	50	Patrik Siikanen	
Gaetan Haas	52	Stuart Skinner	
Caleb Jones	54	Anton Slepyshev	
Dominik Kahun	56	Tyler Tullio	
Zack Kassian	58	Dylan Wells	
Jujhar Khaira		Bogdan Yakimov	
Oscar Klefbom	62	-	
Slater Koekkoek		OILERS VS OPPONENTS	116
Mikko Koskinen	66		

Published by THE EDMONTON OILERS HOCKEY CLUB

Editors: Shawn May/ Kaite Doyle | Photography: Andy Devlin, LA MEDIA Photography & Design | Other images: Getty Images, Jeff Vinnick Statistical Assistance provided by: NHL Statistics/ records.nhl.com/ NHL.com | Layout by RR Donnelley | All Contents Herein Copyright @ 2021





# **EDMONTON'S ICE DISTRICT**

# **DOWNTOWN REIMAGINED**

ICE District is located in the heart of downtown Edmonton, one of the fastest growing cities in Canada. It's a 25-acre development combining condos, a public plaza, sports, entertainment, 208,000 square feet of retail space and 1.3 million square feet of office space all in one location. It's much more than a state-of-the-art arena. It's a place to gather. A place to celebrate. A place where you - and our city - are always at your best!

#### THE VISION

ICE District is Edmonton's potential brought to life. A oncein-a-lifetime opportunity to develop 25+ acres in the heart of a modern metropolis. The creation of one of Canada's largest multi-use projects that combines offices, condos, a public plaza, sports, entertainment and shopping all in one location. It's a living, urban district that will draw people from all corners of the city, the country and the world.

#### **OUR PARTNERS**

ICE District started with Daryl Katz and a vision. Katz Group partnered with the City of Edmonton to build Rogers Place. the catalyst for ICE District. In 2012, Katz Group then joined forces with ONE Properties to create ICE District Properties, the vibrant mixed-use development surrounding the arena. Through their partnership, Katz Group and ONE Properties aim to bring Edmontonians together and attracts visitors to a city that's truly world class.



# ABOUT OILERS ENTERTAINMENT GROUP

Oilers Entertainment Group (OEG) delivers leading sports, entertainment and other special event programming to fans and patrons in Canada and the United States. OEG owns the five-time Stanley Cup Champion Edmonton Oilers, the WHL's Edmonton Oil Kings, the AHL's Bakersfield Condors, and operates Rogers Place, the new home of the Oilers and Oil Kings in downtown Edmonton. OEG also owns one of Canada's most accomplished television, event and brand-promotion companies as well as Silver Pictures Entertainment.





# **ABOUT ROGERS PLACE**

The vision of Rogers Place was born when Daryl Katz purchased the Oilers in 2008. At the time he stated a desire to not only find the Oilers a new home in downtown Edmonton, but to do it in a style that would transform our City and encourage further downtown development. Through his partnership with the City of Edmonton, that vision has already been realized, and now continues to expand as Rogers Place has become the anchor of ICE District, a mixed-use sports and entertainment development that is helping to revitalize and invigorate life in Edmonton's downtown core.

Rogers Place itself is an 819,200 square foot, five-concourse facility. The project also includes the Edmonton Downtown Community Arena; the 34,000 square-foot Ford Hall; and connective infrastructure to the LRT system bringing the total project size to 1,110,900 square feet.

Rogers Place and ICE District meld an iconic architectural design, an unprecedented level of new development in the heart of downtown and an unparalleled level of entertainment capacity.

#### BY THE NUMBERS

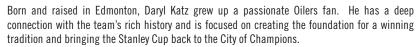
- Hockey Capacity: 18.347
- Concert Capacity: 20,000 +
- Premium Spaces:
  - o 57 Scotiabank Suites
  - o 24 Theatre Boxes
  - o 900 Loge Seats
- Over 1,250 TV screens
- The largest true high-definition centre ice scoreboard in the NHL



TEAM MANAGEMENT AND STAFF







Daryl began building what is now Oilers Entertainment Group in 2008. Today, with more than 1,600 full and part time staff, OEG houses Katz Group's growing sports & entertainment businesses and operates Rogers Place, one of the leading sports and entertainment venues in North America. Rogers Place was designed and built in a landmark collaboration between Katz Group and the City of Edmonton.

Away from the ice, Daryl has committed significant time, energy and capital to make his vision for a revitalized downtown Edmonton a reality. ICE District is an ambitious multi-billion dollar project that is transforming the heart of our downtown into a vibrant, walkable and sustainable sports and entertainment district, with a host of new commercial, residential and public amenities. With Rogers Place now open, and the surrounding ICE District development well underway, we're seeing an exciting rebirth of Edmonton's urban core.

Daryl was born and raised in Edmonton, and graduated from the University of Alberta's Faculty of Law in 1985. Daryl and his wife Renee are proud parents of Harrison and Chloe, co-founders of the Hockey Helps Kids charitable initiative. He also serves on the National Hockey League Board of Governors.





BOB NICHOLSON CHAIRMAN, EDMONTON OILERS HOCKEY CLUB

Bob Nicholson, 67, is in his seventh season with the Edmonton Oilers. On June 10, 2019, Nicholson was named Chairman, Edmonton Oilers Hockey Club. The structure change allows Nicholson to devote his energies to OEG's hockey franchises and growing sports businesses.

Nicholson was hired by the Katz Group on June 13, 2014, as Vice-Chairman of Oilers Entertainment Group (OEG), a sports and entertainment company that manages the Katz Group's growing family of sports and entertainment assets, including the operation of Rogers Place, the home of the Edmonton Oilers since 2016-17.

He was appointed as Chief Executive Officer and Vice Chair of OEG on April 24, 2016, bringing his exceptional skills as a motivator, team builder and leader to OEG. Working closely with Chairman

and owner Daryl Katz, Nicholson was overseeing all aspects of operations including expansion of the group's sports and entertainment offerings, delivering outstanding fan experiences, securing major new sponsorships and events, and operating Rogers Place, North America's leading sports and entertainment venue.

Since joining OEG in 2014, Nicholson oversees the Edmonton Oilers Hockey Club hockey operations. As Chairman of the Edmonton Oilers Hockey Club, he works closely with Ken Holland, Oilers President of Hockey Operations and General Manager. He also serves as an Alternate Governor for the Oilers on the NHL Board of Governors.

Nicholson joined the Oilers after a long and successful tenure with Hockey Canada, serving as the President and CEO from 1988 to 2014, where he oversaw all operations for competitions Canada participated in internationally, including the IIHF World Hockey Championships and Olympic Winter Games, and has overseen Canada winning 72 medals in international competition since 1990, 44 of which were gold, including seven Olympic gold medals.

Nicholson also served as the Senior Vice President of the Canadian Hockey Association from 1992 to 1998 and Vice President of Programs with the Canadian Amateur Hockey Association from 1990 to 1991. He has been heavily involved with international hockey, serving on the International Ice Hockey Federation's Player Safety Committee and currently holds the position of Vice President of the International Ice Hockey Federation which he was re-elected to in May 2016.

Before joining Canada's national hockey body, Nicholson was Technical Director with the British Columbia Amateur Hockey Association from 1979 to 1989. He was inducted into the B.C. Hockey Hall of Fame in 2004. He played minor hockey and Junior A hockey in Penticton, helping the Penticton Broncos win the BCJHL and B.C.-Alberta championships, and also played NCAA hockey at Providence College in Rhode Island. Bob was awarded the Order of Hockey in Canada in 2016 for his outstanding contribution to the game of hockey in Canada.

Nicholson was elected vice-president of the International Ice Hockey Federation (IIIFF) in 2012, and has served on IIIFF council in this capacity since then. He has served as chairman of several IIIFF committees, including the development and coaching committee, the competition and inline committee and sat on the events and coaching committees as well.

Nicholson and wife Lorna have two daughters. Mandi and MJ, and one son. Grant.



AMANDA BACON
SENIOR EXECUTIVE ASSISTANT TO THE CHAIRMAN AND
GENERAL MANAGER/ PRESIDENT OF HOCKEY OPERATIONS





## TOM ANSELMI

PRESIDENT BUSINESS OPERATIONS AND COO, EDMONTON OILERS HOCKEY CLUB & ICE DISTRICT

Anselmi joined the Edmonton Oilers Hockey Club and Oilers Entertainment Group as President, Business Operations and Chief Operating Officer (COO) on June 10, 2019.

Anselmi is responsible for all aspects of OEG's day-to-day business operations. This includes Team Business Operations and programming and operations of ICE District, including Rogers Place, Ford Hall and ICE Plaza, sales and marketing, guest experience, food and beverage, human resources and finance.

He is an accomplished senior executive in the sports and entertainment industry. Prior to joining OEG, he was, most recently, the President and Chief Executive Officer of the NHL's Ottawa Senators. Prior to that, Anselmi was President and Chief Operating Officer of Maple Leaf Sports

and Entertainment in Toronto. He originally joined MLSE in 1996 and was responsible for the overall development of Air Canada Centre. He was promoted to Chief Operating Officer in 1999 and President in 2012. Anselmi was a key member of the team that launched MLSE and built it into one of the world's most admired sports and entertainment organizations.

Prior to joining MLSE, Anselmi was Vice President, General Manager of Arena Operations for Canucks Sports and Entertainment in Vancouver. He spent a number of years at Toronto's Skydome (now Rogers Centre) during the development of the facility and during its initial operating phase. Prior to his focus on sports and entertainment, he was involved in several major capital projects across North America in the mining sector.

Anselmi attended Ryerson University and the University of Saskatchewan, where he studied Engineering. A long-time supporter of Canada's military, in 2011, he received the Chief of Defence Staff commendation, the highest military honour a civilian can receive. He has served on a number of community boards including Basketball Canada, Molson Indy, MLSE Foundation, University of Saskatchewan Athletics, Toronto Board of Trade, Covenant House, and is currently a member on the board of directors of Canada's Walk of Fame and the Huntsville Hospital Foundation.





KEN HOLLAND
PRESIDENT OF HOCKEY OPERATIONS/ GENERAL MANAGER

Ken Holland, 65, was named President of Hockey Operations and General Manager of the Oilers on May 7, 2019. He enters his second season in this role with the Oilers.

Holland now has 962 regular season wins as an NHL general manager, and a 618 winning percentage.

He became the 11th general manager in NHL history to reach 1,700 career regular-season games on Oct. 24, 2020 as the Oilers defeated Washington 4-3 (OT).

Holland joined the Ollers after serving as general manager of the Detroit Red Wings for 22 seasons, capturing four Presidents Trophies (2002, 2004, 2006, 2008), 10 division championships (1991, 2001-2004, 2006-2009, 2011), five regular season conference titles (2002, 2004, 2006-08) and

reaching 100 regular season points in 13 of his last 18 seasons.

A native of Vernon, BC, Holland helped the Red Wings capture four Stanley Cup championships (1997, 1998, 2002, 2008), the most recent three while serving as general manager.

Over his time as general manager with the Red Wings, Holland guided the team to more combined regular-season and post-season wins (1,098) than any other NHL franchise. The Red Wings reached the playoffs for his first 19 seasons as general manager, giving the organization 25 consecutive seasons in the NHL post-season (1990-2016) - the third-longest streak in NHL history. For his efforts, he was named the NHL's GM of the Decade (2000-09) by Sports Illustrated.

Prior to taking over as general manager of the Red Wings in 1997, Holland served in a number of different roles within the organization, including as assistant general manager (1994-97), general manager of the Red Wings' American Hockey League affiliate (1994-97), amateur scouting director (1989-94) and western Canada scout (1985-89).

Internationally, Holland has served on several management staffs for Hockey Canada, helping Canada win gold medals at the 2010 and 2014 Olympic Winter Games and at the 2016 World Cup of Hockey. Holland was also general manager with Canada at the 2006 World Hockey Championship in Latvia, where Canada finished fourth overall and assistant general manager at the 2005 World Hockey Championship in Austria, helping Canada win a silver medal.

This past season, Holland was selected to the Hockey Hall of Fame on June 24, 2020, entering in the builder's category.

As a goaltender, he was drafted by Toronto in the 12th round, 188th overall, in the 1975 NHL Entry Draft, reaching the NHL for four games with Hartford and Detroit. Holland retired as a player after the 1984-85 season, transitioning soon afterwards into scouting.

Holland played junior hockey for the WHL's Medicine Hat Tigers from 1973-75. Holland twice signed with NHL teams as a free agent — in 1980 with Hartford and 1983 with Detroit. He spent most of his pro career in the AHL with Binghamton, Springfield and Adirondack. Holland was named to the AHL Second All-Star Team in 1982 and the NAHL Second All-Star Team in 1977. He made his NHL debut in 1980-81, playing one game with Hartford followed by three games for Detroit in 1983-84. Holland retired as a player after the 1984-85 season.

In February 1998, Holland was inducted into the Binghamton (NY) Sports Hall of Fame. In 2019, Holland was inducted into the BC Sports Hall of Fame as a builder.

Holland and his wife Cindi have four children, sons Brad and Greg, and daughters Julie and Rachel. Ken and Cindi also have five grandchildren.



#### **EDMONTON OILERS GENERAL MANAGER RECORDS BY SEASON**

			R	FGIII A	R SEAS	ınn				P	PLAYOF	FS		
GENERAL MANAGER	SEASON	GC	W	L	0/T	PTS	PCT.	RANK	GC	w	L	T	PCT.	PLAYOFF RESULT
Ken Holland	2019-20	71	37	25	9	83	0.585	2nd - Pacific/ 12th overall	4	1	3	0	0.250	Lost in Qualifying round
b. 11/10/1955	OILERS CAREER	71	37	25	9	83	0.585	Ziid - l'acilic/ 12tii ovelali	4	1	3	O	0.250	Lost in Quantying round
Vernon, B.C.	NHL CAREER	1.841		574	99	2.267	0.505		238	136	-	0	0.230	Detroit Red Wings (1997-2019)
vernon, b.o.	MIIL OAKEEK	1,071	1,000	3/7	33	2,201	0.010		200	100	102	U	0.071	Edmonton Oilers (2019-20)
														LUIIIUIILUII UIICIS (2013-20)
PAST GENERAL N	1ANAGERS IN CH	IRONO	LOGIC	AL OR	DER									
			R	<b>EGULA</b>	R SEAS	ON				P	PLAYOF	FS		
	SEASON	GC	W	L	0/T	PTS	PCT.	RANK	GC	W	L	T	PCT.	PLAYOFF RESULT
Larry Gordon	1979-80	80	28	39	13	69	0.431	4th - Smythe/ 16th overall	3	0	3	_	0.000	Lost Preliminary Round
b. 7/19/1938	OILERS CAREER	80	28	39	13	69	0.431	•	3	0	3	_	0.000	
Unknown birthplac	е													
d. 3/19/2013														
			D	ECIII A	R SEAS	n N					PLAYOF	EC		
	SEASON	GC	W	LUULA	O/T	PTS	PCT.	RANK	GC	w	LAIUI	٦,	PCT.	PLAYOFF RESULT
**Glen Sather	1980-81	80	29	35	16	74	0.463	4th - Smythe/ 14th overall	9	5	4	_	0.556	Lost Quarter-Final
b. 9/2/1943			48	17	15	111	0.403		5	2	3	_	0.400	
	1981-82	80	47	21	12	106	0.663	1st - Smythe/ 2nd overall		11	5	_	0.400	Lost Division Semi-Final
High River, Alta.	1982-83	80						1st - Smythe/ 3rd overall	16			_		Lost Stanley Cup Final
	1983-84	80	57	18	5	119	0.744	1st - Smythe/ 1st overall	19	15	4		0.700	Won the Stanley Cup
	1984-85	80	49	20	11	109	0.681	1st - Smythe/ 2nd overall	18	15	3	-		Won the Stanley Cup
	1985-86*	80	56	17	7	119	0.744	1st - Smythe/ 1st overall	10	6	4	-	0.600	Lost Division Semi-Final
	1986-87	80	50	24	6	106	0.663	1st - Smythe/ 1st overall	21	16	5	-	0.762	Won the Stanley Cup
	1987-88	80	44	25	11	99	0.619	2nd - Smythe/ 3rd overall	19	16	2	1		Won the Stanley Cup
	1988-89	80	38	34	8	84	0.525	3rd - Smythe/ 7th overall	7	3	4	-		Lost Division Semi-Final
	1989-90	80	38	28	14	90	0.563	2nd - Smythe/ 5th overall	22	16	6	_	0.727	Won the Stanley Cup
	1990-91	80	37	37	6	80	0.500	3rd - Smythe/ 11th overall	18	9	9	-		Lost Conference Final
	1991-92	80	36	34	10	82	0.513	3rd - Smythe/ 12th overall	16	8	8	-	0.500	Lost Conference Final
	1992-93	84	26	50	8	60	0.357	5th - Smythe/ 20th overall				-		
	1993-94	84	25	45	14	64	0.381	6th - Pacific/ 23rd overall		_	-	-	-	
	1994-95	48	17	27	4	38	0.396	5th - Pacific/ 22nd overall	_	_	_	-	_	
	1995-96	82	30	44	8	68	0.415	5th - Pacific/ 21st overall		-		-		
	1996-97	82	36	37	9	81	0.494	3rd - Pacific/ 13th overall	12	5	7	-	0.417	Lost Conference Semi-Final
	1997-98	82	35	37	10	80	0.488	3rd - Pacific/ 15th overall	12	5	7	-	0.417	Lost Conference Semi-Final
	1998-99	82	36	38	8	78	0.476	2nd - Northwest/ 16th overall	4	0	4	-		Lost Conference Quarter-Final
	1999-00	82	32	26	24	88	0.537	2nd - Northwest/ 14th overall	5	1	4	-		Lost Conference Quarter-Final
	OILERS CAREER		766	614	206	1,736	0.547	111 1 1 1 1 1 1 1 1 1 1 1 1 1 1 1 1 1 1		133	79	1	0.627	
	^^ Won the Jack	Adams	Award	as NHL	Coacn	of the Ye	ar/ Induct	ed into the Hockey Hall of Fame ir	1 1997					
			R	<b>EGULA</b>	R SEAS	ON				P	PLAYOF	FS		
	SEASON	GC	W	L	0/T	PTS	PCT.	RANK	GC	W	L	T	PCT.	PLAYOFF RESULT
Kevin Lowe	2000-01	82	39	28	15	93	0.567	2nd - Northwest/ 12th overall	-	-	-	_	-	
b. 4/15/1959	2001-02	82	38	28	16	92	0.561	3rd - Northwest/ 15th overall	_	_	_	-	_	
Lachute, Que.	2002-03	82	36	26	20	92	0.561	4th - Northwest/ 14th overall	6	2	4	_	0.333	Lost Conference Quarter-Final
	2003-04	82	36	29	17	89	0.543	4th - Northwest/ 17th overall	-	-	-	_	-	
	2005-06	82	41	28	13	95	0.579	3rd - Northwest/ 14th overall	24	15	9	-	0.625	Lost Stanley Cup Final
	2006-07	82	32	43	7	71	0.433	5th - Northwest/ 25th overall	-	_	_	_	_	
	2007-08	82	41	35	6	88	0.537	4th - Northwest/ 19th overall	_	_	_	-	_	
	OILERS CAREER	574	263	217	94	620	0.540		30	17	13	_	0.567	
			R	FGIII A	R SEAS	.nn				P	PLAYOF	FS		
	SEASON	GC	w.	Luota	O/T	PTS	PCT.	RANK	GC	w.	L	ĭ	PCT.	PLAYOFF RESULT
Steve Tambellini	2008-09	82	38	35	9	85	0.518	4th - Northwest/ 21st overall	_	-	_			. 201011 1120011
b. 5/14/1958	2009-10	82	27	47	8	62	0.378	5th - Northwest/ 30th overall	_	_	_	_	_	
Trail, B.C.	2010-11	82	25	45	12	62	0.378	5th - Northwest/ 30th overall	_	_	_	_	_	
, -	2011-12	82	32	40	10	74	0.451	5th - Northwest/ 29th overall	_	_	_	_	-	
	2012-13	48	19	22	7	45	0.469	3rd - Northwest/ 24th overall	_	_	_	_	_	
	OILERS CAREER	376	141	189	46	328	0.436		-	-	-	-	-	



			R	EGULA	R SEAS	ON				P	LAYOF	FS		
	SEASON	GC	W	L	0/T	PTS	PCT.	RANK	GC	W	L	T	PCT.	PLAYOFF RESULT
Craig MacTavish	2013-14	82	29	44	9	67	0.409	5th - Pacific/ 28th overall	_	_	_	_	_	
b. 8/15/1958	2014-15	82	24	44	14	62	0.378	6th - Pacific/ 28th overall	_	_	_	_	_	
London, Ont.	OILERS CAREER	164	53	88	23	129	0.393		-	-	-	-	-	
			R	EGULA	R SEAS	ON				Р	LAYOF	FS		
	SEASON	GC	W	L	0/T	PTS	PCT.	RANK	GC	W	L	T	PCT.	PLAYOFF RESULT
Peter Chiarelli	2015-16	82	31	43	8	70	0.427	7th - Pacific/ 29th overall	_	_	_	_	_	
b. 8/5/1964	2016-17*	82	47	26	9	103	0.628	2nd - Pacific/ 8th overall	13	7	6	_	0.538	Lost Conference Semi-Final
Nepean, Ont.	2017-18	82	36	40	6	78	0.476	6th - Pacific/ 23rd overall						
	2018-19	50	23	24	3	49	0.490	_	_	_	-	_	_	
	OILERS CAREER	296	137	133	26	300	0.507		_	-	_	_	_	
	NHL CAREER	980	523	377	111	1,167	0.595		97	57	40	_	0.588	Boston Bruins (2006-15)
	*Finalist for NHL	Genera	l Mana	ger of t	he Yea	r								
			R	EGULA	R SEAS	ON				Р	LAYOF	FS		
	SEASON	GC	W	L	0/T	PTS	PCT.	RANK	GC	W	L	T	PCT.	PLAYOFF RESULT
Keith Gretzky	2018-19	32	12	14	6	30	0.469	5th - Pacific/ 28th overall	_	_	_	_	_	
b. 2/16/1967 Brantford, Ont.	OILERS CAREER	32	12	14	6	30	0.469		-	-	-	-	-	





KEITH GRETZKY ASSISTANT GENERAL MANAGER

Keith Gretzky, 53, enters his fifth season with the Oilers as Assistant General Manager. Gretzky was hired on July 2, 2016, after spending five years with the Boston Bruins. In this role, Gretzky serves as the general manager of the team's American Hockey League (AHL) affiliate, the Bakersfield Condors and works closely Ken Holland, the president of hockey operations and general manager.

The native of Brantford, ON served as interim general manager for the Oilers from Jan. 23 through the end of the regular season, leading all hockey operations for that time.

Gretzky served as the Director of Amateur Scouting for Boston in 2015-16 prior to joining the Oilers. Gretzky also served as an Amateur Scout with Boston for three years and spent time with the Arizona Coyotes scoring staff prior to joining the Bruins.

The native of Brantford, Ontario joined the Phoenix/Arizona Coyotes as an amateur scout in 2001 and after five years in that position, he was named the club's Director of Amateur Scouting. He served from 2006-2011 in that capacity, overseeing all of the team's amateur scouting and running their NHL Draft.

As a player, Gretzky was selected in the third round, 56th overall, by the Buffalo Sabres in the 1985 NHL Draft. He played six pro seasons in the AHL, IHL ECHL, and in Europe, after his junior career in the Ontario Hockey League. He retired as a player after the 1992-93 season and spent five seasons (1995-2000) coaching in Bakersfield (WCHL) and Asheville (UHL).

Gretzky has two children, daughter Kayla and son Dillon.





BILL SCOTT
DIRECTOR, SALARY CAP MANAGEMENT & ASSISTANT TO THE PRESIDENT, HOCKEY OPERATIONS

Bill Scott, 39, enters his eightth season with the Oilers and his fifth season as the team's Director of Salary Cap Management and Assistant to the President of Hockey Operations. Scott previously served as the club's Assistant General Manager for two seasons.

The native of Unionville, Ontario was promoted to the Oilers on April 21, 2014, after serving as General Manager of the Oklahoma City Barons since 2010. He played a key role in the Barons reaching the Calder Cup playoffs in all four of his seasons as General Manager.

Scott works closely with Oilers President of Hockey Operations and General Manager Ken Holland and he also as Governor for the Oilers American Hockey League affiliate, the Bakersfield Condors (AHI)

As a member of the Oilers Hockey Management team, Scott's responsibilities include player and staff contract negotiations, scheduling, salary arbitration, salary cap management and all day to day administrative duties. He is also the club's liaison to the NHL regarding matters pertaining to the Collective Bargaining Agreement.

Scott served as the Director of Hockey Operations with the American Hockey League for four seasons. His duties included creation of league schedule, assisting in determining player fines and suspensions, supervising regular season and playoff games, and interpreting by-laws as well as the Collective Bargaining Agreement for member teams.

Scott graduated from Michigan State University with a Bachelor's Degree in Business Management. At school, he worked for the men's hockey team which went to the NCAA Frozen Four Tournament in 2001 and served as the ECHL's Manager of Hockey Operations for three seasons.

Scott and his wife Amy have two children, Ava and Will.





### **WAYNE GRETZKY**

ALTERNATE GOVERNOR

Wayne Gretzky, 59, enters his fifth season as Alternate Governor for the Edmonton Oilers. Gretzky works closely with owner Daryl Katz, and Oilers Chairman Bob Nicholson in all aspects of the organization.

Iconic Oilers captain and all-time hockey great, Gretzky works with the OEG team on the commercial side of the business to attract world-class sports and entertainment partnerships and events to Rogers Place, as well as supporting development initiatives in ICE District.

Gretzky has held many notable management positions with Hockey Canada, including serving as a Senior Advisor for the men's hockey team at the 2010 Winter Olympics in Vancouver, winning a gold medal. He also held senior management positions with Team Canada at the Olympic Games, including serving as Canada's Executive Director at the 2006 Olympic Winter Games in Torino and

winning a gold medal as Canada's Executive Director at the 2002 Olympic Winter Games in Salt Lake City. He also received the Olympic Order from the International Olympic Committee for outstanding contributions to the game of hockey in 2002. Gretzky captured gold at the 2004 World Cup of Hockey as Canada's Executive Director and served as Canada's Executive Director at the 2001 IIHF World Hockey Championship in Germany.

The Brantford, Ontario native enjoyed a 20-year Hall of Fame career and at the time of his retirement, he held or shared 61 NHL records. Gretzky is the NHL's all-time leader in goals (894), assists (1,963) and points (2,857), as well as the all-time leader in playoff goals (122), playoff assists (260) and playoff points (382) and is the only player to record 200 or more points in an NHL season, reaching the mark four times (1981-82, 1983-84, 1984-85, 1985-86). Gretzky played nine seasons for the Edmonton Oilers (1979-88), winning four Stanley Cups (1984, 1985, 1987, 1988), as well as suiting up for the Los Angeles Kings (1988-96), St. Louis Blues (1996) and New York Rangers (1996-99).

Gretzky is the most decorated player in NHL history which includes: winning the Hart Trophy as the NHL's Most Valuable Player a record nine times (1980-87, 1989), the Art Ross Trophy as the NHL's leading scorer 10 times (1981-87, 1990-91, 1994), the Conn Smythe Trophy as playoff MVP twice (1985, 1988), the Lady Byng Trophy as the NHL's most gentlemanly player five times (1980, 1991, 1992, 1994, 1999), the Lester B. Pearson Award as the NHL's most valuable player, as voted on by the players, five times (1982, 1983, 1984, 1985, 1987) and MVP of the NHL All-Star Game three times (1983, 1989, 1999). He was named to the NHL First All-Star Team eight times (1981-87, 1991) and is the only player in NHL history to have his number retired leaguewide, after retiring from the NHL as a player on April 15, 1999.

In the fall of 1999, he became the 10th player to have the mandatory three-year waiting period waved for induction into the Hockey Hall of Fame. Gretzky was also inducted into the International Ice Hockey Federation Hall of Fame in 2000.

Following his retirement as a player, Gretzky served as Head Coach and Managing Partner of the Phoenix Coyotes from June 2000 through September 2009.

In 2016-17, Gretzky was named as one of the NHL's top 100 players of all-time and also served as the official ambassador for the league's centennial celebrations.

Internationally, Gretzky represented Canada as a player on eight occasions and was the leading scorer in six of his eight international appearances. His final international appearance for Canada as a player was at the 1998 Olympic Winter Games in Nagano. He played for Canada in four Canada Cups (1981, 1984, 1987, 1991), one World Cup (1996), one World Championship (1982) and one World Junior Championship (1978).

Gretzky captained Canada at the 1987 and 1991 Canada Cup, as well as the 1996 World Cup of Hockey. He was named to the All-Star team and tournament MVP at the 1987 Canada Cup, posting 21 points (3G, 18A) in nine games, and winning the tournament. He won the 1984 Canada Cup with Canada, and was named to the All-Star Team.



Gretzky won a bronze medal with Canada at the 1982 IIHF World Hockey Championship and was named to the tournament All-Star Team. In his first international appearance for Canada, he won a bronze medal with Canada at the 1978 IIHF World Junior Hockey Championship and was named the tournament's Top Forward and named to the tournament All-Star Team; he was the first 16-year-old to represent Canada at the IIHF World Junior Hockey Championship.

Wayne and his wife Janet have five children, daughters Paulina and Emma and sons Ty, Trevor and Tristan. He is a grandfather of two, Tatum and River, born to his daughter Paulina and her fiancé, golfer Dustin Johnson.

Gretzky is in business with his son Ty, who founded Gretzky Hockey Schools in 2014, and recently expanded his wine business, Wayne Gretzky Estates, to produce his own house brand of whisky, called Wayne Gretzky Red Cask Whisky.

He created the Wayne Gretzky Foundation, which is dedicated to helping disadvantaged youngsters throughout North America to participate in hockey. In collaboration with the Hockey Canada Foundation, the Wayne Gretzky Foundation funds the Future Team Canada Program which rewards and recognizes 13 minor hockey teams across the country for displaying positive values. He also serves as Honorary Chairman of Ronald McDonald Children's Charities in Canada.

Gretzky was presented with the Order of Canada in January 1998 and was one of the five inaugural honourees into the Order of Hockey in Canada in 2012.





KEVIN LOWE ALTERNATE GOVERNOR

Kevin Lowe, 61, is an Alternate Governor of Oikers Entertainment Group (OEG). Previously, Lowe served as the Oilers President of Hockey Operations for seven seasons and prior to that he spent eight seasons as the Oilers General Manager.

Lowe was selected to the Hockey Hall of Fame on June 24, 2020.

A new era in Oilers' history was ushered in when Lowe was named to the position of General Manager on June 9, 2000. With the announcement, the first-ever draft pick in Oilers' history replaced Glen Sather, who held the position since June of 1979. Lowe's appointment came a year after he was named Head Coach of the Oilers on June 18, 1999. Over those years the team's payroll was annually near the bottom of the league however the team was a league leader in dollars spent

for points earned in standings including many playoff appearances. As GM, he became one of only 40 general managers in the history of the NHL to get his team to the Stanley Cup finals in 2006, losing in game seven to the Carolina Hurricanes.

It took the popular Lowe only three seasons from his retirement from the game as a player to make his way to the position of General Manager. After a brilliant playing career in the National Hockey League with the Edmonton Oilers and New York Rangers, Lowe announced his retirement from the game on July 30, 1998 and joined the coaching ranks as he served as an assistant coach with Ron Low's Edmonton staff in 1998-99.

The 1999-00 season saw Lowe become the seventh head coach in Oilers history. In his lone season behind the Edmonton bench, Lowe guided the Oilers to a second place finish in the Northwest Division with a 32-26-16-8 record, only eight points behind the first place Colorado Avalanche, and a berth in the Stanley Cup Playoffs.

Lowe's expertise has also translated into success for Team Canada on the international stage. On November 8, 2000, Lowe was named as Assistant Executive Director of Canada Olympic Hockey for the 2002 Winter Olympic Games in Salt Lake City, Utah. Working with former teammate Wayne Gretzky, Team Canada's Executive Director, head coach Pat Quinn and Director of Player Personnel, Steve Tambellini, Lowe helped put together a team of NHL players that won the Olympic gold medal for Canada for the first time in 50 years. A 5-2 victory over the United States in the gold medal final on February 24, 2002 saw Team Canada become the first Canadian squad to win Olympic gold since the Edmonton Waterloo Mercurys won at Oslo, Norway in 1952. He reprised that role with Team Canada at the 2006 Winter Olympics in Turin, Italy and was a member of Team Canada's management team that put together the gold medal winning roster at the 2004 World Cup of Hockey. Lowe, along with Doug Armstrong and Ken Holland, assisted General Manager Steve Yzerman to help guide Canada's Olympic Team to another historic gold medal victory in the 2010 Vancouver Olympics. Lowe once again represented his country as a part of Team Canada's management team at the 2014 Sochi Winter Olympics, where Canada won gold again.

Lowe was the Oilers' first-ever draft pick when he was selected 21st overall in the 1979 NHL Amateur Draft on August 9, 1979. During 19 seasons in the NHL, including 15 as an Oiler, Lowe played in 1,254 regular season games and 214 playoff games, winning six Stanley Cup championships. The first five Cup championships came with Edmonton as he was a member of each of the Oilers' titles in 1984, 1985, 1987, 1988 and 1990 and was followed by a sixth with the New York Rangers in 1994. In his 15 seasons with Edmonton, the Oilers never failed to qualify for the Stanley Cup Playoffs with Lowe in the lineup. In fact, Lowe only missed post-season play once in his 19-year career as New York missed the 1992-93 playoffs during his first season in Manhattan.

Besides being the first draft choice in Oilers' history, Lowe also scored the first goal in team history as he beat Tony Esposito at 9:49 of the first period in Edmonton's first NHL game on October 10, 1979 at Chicago Stadium. The goal launched a career that saw him play for 19 seasons without spending a day in the minors. That goal was also assisted by Wayne Gretzky, marking the "Great One's" first ever point in the NHL.

Lowe holds the Oilers' record for most games played in both the regular season (1,037) and playoffs (172) and is one of only 45 players in NHL history to have played in 1,000 games with one franchise. He also ranks among Edmonton's all-time leaders as he is eighth in assists (309), 11th in points (383) and third in penalty minutes (1,236).



He became the sixth captain in Oilers' history in 1990-91, fulfilling the promise of his junior career that saw him named the first Anglo-Canadian captain of the Quebec Remparts.

On the international stage he represented Canada at the 1982 World Championships and was a member of Team Canada that won the 1984 Canada Cup. He also played in seven NHL All-Star Games (1984-86, 1988-90, 1993).

Off the ice, he was no less of a leader. In 1990, Lowe became the only player to win the King Clancy Memorial Trophy and the Budweiser/NHL Man of the Year Award in the same season. Both awards are presented for leadership qualities and humanitarian contributions. He was also the Oilers' nominee for the Bill Masterton Memorial Trophy that season. His work with the Edmonton Christmas Bureau has set the standard for the Oilers' commitment to community involvement. He was the Honorary Chair from 1982-83 to 1991-92 and Honorary Co-Chair from 2005 to present.

Lowe, has a son, Shane, and he and his wife Karen, a two-time Olympic alpine skiing bronze medal winner for Canada at the 1988 Winter Olympics in Calgary, have three daughters - Devyn, Darby and Karly - and a son, Keegan, who was drafted by the Carolina Hurricanes in the 3rd round, 73rd overall, at the 2011 NHL Entry Draft. Kevin and Karen are supporters of SwimDrinkFish Canada, the Waterkeeper Alliance and Zebra Society. Lowe was inducted into the Alberta Hockey Hall of Fame in 2019, and was named to the Quebec Remparts All-Star Team (from 1969 to 1985) as part of the QMJHL's 50th anniversary celebrations in 2018-19.





TYLER WRIGHT
DIRECTOR OF AMATEUR SCOUTING

Wright, 47, joined the Oilers on June 29, 2019 as Director of Amateur Scouting, after spending the last six years as the Detroit Red Wings in the same role. Prior to joining Detroit, Wright spent six years with the Columbus Blue Jackets in the same role. He enters his second season with the Oilers.

Prior to joining Detroit, Wright worked for the Columbus Blue Jackets for six years, including two years as director of amateur scouting and four years in player development.

A former first-round draft selection of the Edmonton Oilers 12th overall in 1991, Wright was selected by Columbus in the 2000 expansion draft and played 309 games as a Blue Jacket, registering 57 goals and 51 assists for 108 points with 436 penalty minutes. He also served as an

alternate captain during the 2000-01, 2001-02 and 2003-04 seasons. His best campaign was the Jackets' inaugural 2000-01 season, when he posted a career-high 16 goals and 16 assists with a team-leading 140 penalty minutes. He was traded to Anaheim for former Red Wings' star Sergei Fedorov in Nov. 2005.

The Kamsack, Saskatchewan native appeared in 613 games in 13 NHL seasons, accumulating 149 points (79G, 70A) and 854 penalty minutes with the Blue Jackets, Anaheim Ducks, Pittsburgh Penguins and Edmonton Oilers.

Internationally, Wright represented Canada at the 1992 and 1993 World Junior Hockey Championships, winning gold in 1993, and also played for Canada at the 2002 World Hockey Championship.

Born on April 6, 1973 in Canora, SK, but was raised in Kamsack, SK

Wright and his wife Christina have three children, daughters Kennady and Ava and son Tanner.





**BOB GREEN**CHIEF AMATEUR SCOUT

Bob Green, 59, enters his eightth season with the Oilers, after joining the team's scouting staff in 2013.

As Chief Amateur Scout, he will work closely with the Director of Amateur Scouting, Tyler Wright to prepare for the NHL Draft, as well as identifying and recruiting NCAA, CHL and European free agent players.

Prior to joining the Edmonton Oilers in 2014, Green served as the General Manager of the Edmonton Oil Kings of the Western Hockey League (WHL) for six seasons and was honoured as the WHL's Executive of the Year in 2011-12 and 2012-13; in both seasons, Green guided the Oil Kings to the WHL finals. In 2011-12 the Oil Kings posted the best record in the WHL with a mark of 50-15-3-4

for 107 points, capturing the Scotty Munro Memorial Trophy. The Oil Kings went on to capture the Ed Chynoweth Cup, marking their first WHL championship in modern franchise history, as well as earning them a trip to the Memorial Cup.

Green has also spent time throughout his career serving as the Assistant General Manager and Director of Player Personnel for the Medicine Hat Tigers, where he oversaw the Tigers scouting program and WHL Bantam Draft for seven seasons after starting with Medicine Hat in 1993.





# ARCHIE HENDERSON

DIRECTOR OF PRO SCOUTING

Henderson, 63, joined the Edmonton Oilers as Director of Pro Scouting on June 29, 2019. Henderson spent the last four seasons as a pro scout for the Detroit Red Wings. He enters his second season with the Oilers.

Henderson has been an NHL pro scout for 20 seasons, also working for the Ottawa Senators (2007-10) and Washington Capitals (1993-2004).

A native of Calgary, Alberta, Henderson played more 632 games over 11 professional seasons before joining the scouting ranks. A forward, Henderson was drafted by the Washington Capitals in the 10th round, 156th overall, in the 1977 NHL Entry Draft, after three seasons in the WHL with Lethbridge and Victoria. He spent time with Washington, the Minnesota North Stars and the

Hartford Whalers from 1980-83. He attended the Oilers training camp in 1984, before being assigned to the team's AHL affiliate in Nova Scotia. Henderson appeared in 23 NHL games, posting four points (3G, 1A), 92 penalty minutes and a -3 plus-minus rating. The long-time minor leaguer is regarded as one of the toughest of his time, topping 200 penalty minutes seven times before retiring in 1988. During his professional career, he also made stops in Port Huron and Saginaw in the International Hockey League (IHL), Nashville and Fort Worth in the Central Hockey League (CHL) and played over 400 games in the American Hockey League (AHL) with Hershey, Binghamton, New Haven, Nova Scotia and Maine. Was voted most popular player with Nashville (CHL) in 1981-82, and was named an honorary citizen of Nashville in 1982. Henderson was a longtime executive member with the PHPA (Professional Hockey Players' Association), earning him the 2019 Executive Director's Honouring the Past Award.

Henderson was also a teammate of Oilers General Manager Ken Holland when the pair suited up for the American Hockey League's Binghamton Whalers in 1982-83.

After his playing career, Henderson was head coach of Nashville (ECHL) for the 1989-90, after coaching Indianapolis (IHL) in its inaugural season in 1988-89. He had served as a player-assistant coach with Fort Worth (CHL) in 1979-80. Henderson also coached the Murrayfield Racers of the British Hockey League in 1990-91.

Henderson had his wife Alice have two children, one daughter Amanda and one son, AJ. They also have four grandchildren, Rowan, Calder, Frank and Logan.



# **OILERS SCOUTING / HOCKEY OPERATIONS STAFF**



CHRIS CICHOCKI Pro Scout



JIM CROSSON Amateur Scout



SCOTT HARLOW Amateur Scout



JOHN HILL Amateur Scout



BRAD HOLLAND Pro Scout



MITCH HOLMBERG Amateur Scout



**JUSTIN MAHÉ** Manager, Hockey Analysis



SHAUN MAHÉ Coordinator, Hockey Operations



PAUL MESSIER
Pro Scout



ALEX NAUROV Amateur Scout



KEITH SULLIVAN
Director of European
Scouting



MATTI VIRMANEN Amateur Scout





COACHING AND TEAM STAFF





DAVE TIPPETT
HEAD COACH

Dave Tippett, 59, became the Oilers 16th head coach all-time on May 28, 2019. Tippett enters his second season as the Oilers head coach

In his first season as Oilers head coach, Tippett led the team to an 83-point season and a 37-25-9 record, finishing second in the Pacific Divison. Tippett was insturmental in helping the Oilers qualify for the 2020 Stanley Cup Playoffs, for the first time since 2016-17.

Prior to joining the Oilers, Tippett was a head coach in the NHL for 15 seasons (2002-2017), with Dallas and Phoenix/Arizona, posting a career record of 553-413-28-102 in 1,114 games, for a 0.563 winning percentage. He also served as an assistant coach in Los Angeles from 1999-2002. In 2018-19, Tippett served as a senior advisor for the Seattle Kraken.

Over eight years as head coach in Arizona, Tippett had a 282-257-78 record over 620 games. He led the Coyotes to three playoff appearances and won the Jack Adams Award in 2010, presented to the NHL's top coach.

Prior to joining Arizona, Tippett spent seven seasons as head coach of the Dallas Stars (from 2002-2009), posting a record of 271-162-59. Under Tippett's leadership, the Stars won two Pacific Division titles (2002-03, 2005-06), made the playoffs in five out of six seasons and advanced to the 2008 Western Conference Finals.

Tippett transitioned to coaching in 1994-95, serving as a player-assistant coach with the IHL's Houston Aeros. He started as an assistant coach with Houston in 1995-96, but was named head coach after 42 games. Tippett went on to coach Houston through 1999, leading the Aeros to an IHL Championship, the Turner Cup, in 1999. He was also named IHL Coach of the Year in 1999.

Tippett was also a member of Canada's coaching staff at three world championships, as a head coach in 2014 and an assistant coach in 2009 and 2013, winning a silver medal in 2009. He was also an assistant coach with Team North America at the 2016 World Cup of Hockey.

As a player, Tippett appeared in 721 NHL games over 11 seasons with Hartford, Washington, Pittsburgh and Philadelphia. A forward, he registered 262 regular season points (93G, 169A) with 317 penalty minutes. He also appeared in the playoffs eight times, posting 22 points (6G, 16A) in 62 games. Tippett was an alternate captain for four seasons in Hartford, from 1986 through 1990.

Internationally, Tippett played for Canada at two Olympic Games (1984, 1992), winning a silver medal at the 1992 Olympic Winter Games in Albertville, France. He was captain at the 1984 Olympics, and an alternate captain in 1992.

Tippett played two years with the SJHL's Prince Albert Raiders from 1979-1981, amassing 236 points (95G, 141A) in 115 games. He went on to play at the University of North Dakota from 1981-83, capturing an NCAA Championship in 1982

Born on August 25, 1961 in Moosomin, SK, he was raised in Prince Albert, SK.

He and his wife Wendy have two daughters, Nicole and Natalie, along with three grandchildren.



#### DAVE TIPPETT HEAD COACHING RECORD

				REGULA	R SEASON					PLAYOFFS			
SEASON	TEA	LEAGUE	GP	W	L	T	OTL/T	PTS	<b>W</b> %	GP	W	L	W%
1995-96	HOU	IHL	40	17	18	-	5	39	0.488	-	-	-	-
1996-97	HOU	IHL	82	44	30	-	8	96	0.585	13	8	5	0.615
1997-98	HOU	IHL	82	50	22	-	10	110	0.671	4	1	3	0.250
1998-99	HOU	IHL	82	54	15	-	13	121	0.738	19	11	8	0.579
2002-03	DAL	NHL	82	46	17	15	4	111	0.677	12	6	6	0.500
2003-04	DAL	NHL	82	41	26	13	2	97	0.591	5	1	4	0.200
2005-06	DAL	NHL	82	53	23	-	6	112	0.683	5	1	4	0.200
2006-07	DAL	NHL	82	50	25	-	7	107	0.652	7	3	4	0.429
2007-08	DAL	NHL	82	45	30	-	7	97	0.591	18	10	8	0.556
2008-09	DAL	NHL	82	36	35	-	11	83	0.506	-	-	-	-
2009-10	PHX	NHL	82	50	25	-	7	107	0.652	7	3	4	0.429
2010-11	PHX	NHL	82	43	36	-	13	99	0.604	4	0	4	0.000
2011-12	PHX	NHL	82	42	37	-	13	97	0.591	16	9	7	0.563
2012-13	PHX	NHL	48	21	18	-	9	51	0.531	-	-	-	-
2013-14	PHX	NHL	82	37	30	-	15	89	0.543	-	-	-	-
2013-14	CAN	WHC	8	6	1	-	1	13	0.813	Finishe	d fifth o	verall	
2014-15	ARI	NHL	82	24	50	-	8	56	0.341	-	-	-	-
2015-16	ARI	NHL	82	35	39	-	8	78	0.476	-	-	-	
2016-17	ARI	NHL	82	30	42	-	10	70	0.427	-	-	-	_
2019-20	EDM	NHL	71	37	25	-	9	83	0.585	4	1	3	0.250
EDMONTON			71	37	25	-	9	83	0.585	4	1	3	0.250
PHOENIX/A		DTALS	622	282	257	-	83	667	0.536	27	12	15	0.444
DALLAS TOT			492	271	156	28	37	607	0.617	-	-	-	-
NHL CAREE			1185	590	438	28	157	1337	0.564	78	34	44	0.436
IHL CAREER	?		286	165	85	-	36	366	0.640	4	0	4	0.000



#### **EDMONTON OILERS HEAD COACHING RECORDS**

			R	FGIII A	R SEAS	ΠN				р	LAYOF	Fς		
HEAD COACH	SEASON	GC	w.	L	O/T	PTS	PCT.	RANK	GC	w.	L	ĭ	PCT.	PLAYOFF RESULT
Dave Tippett	2019-20	71	37	25	9	83	0.585	2nd - Pacific/12th overall	4	1	3		0.250	Lost Qualifying Round
b. 10/3/1967,	OILERS CAREER	71	37	25	9	83	0.585	End Tability IEth Ovorall	Ė	-	-	-	-	2000 quanijing nouna
Melville, Sask.	NHL CAREER	1185	590	438	157	1337	0.564		78	34	44	0	0.436	Dallas Stars (2002-2009);
													Phoer	nix/ Arizona Coyotes (2009-17)
														Edmonton Oilers (2019-20)
PAST COACHES	LISTED BY GAME	S COA												
					R SEAS						LAYOF			
	SEASON	GC	W	L	0/T	PTS	PCT.	RANK	GC	W	L	T	PCT.	PLAYOFF RESULT
Glen Sather	1979-80	80	28	39	13	69	0.431	4th - Smythe/ 16th overall	3	0	3	-	0.000	Lost Preliminary Round
b. 9/2/1943,	1980-81	62	25	26	11	61	0.492	4th - Smythe/ 14th overall	9	5	4	-	0.556	Lost Quarter-Final
High River, Alta.	1981-82	80	48	17	15	111	0.694	1st - Smythe/ 2nd overall	5	2	3	-	0.400	Lost Division Semi-Final
	1982-83	80	47	21	12	106	0.663	1st - Smythe/ 3rd overall	16	11	5	-		Lost Stanley Cup Final
	1983-84	80	57	18	5	119	0.744	1st - Smythe/ 1st overall	19	15	4	-		Won the Stanley Cup
	1984-85	80	49	20	11	109	0.681	1st - Smythe/ 2nd overall	18	15	3	-	0.833	Won the Stanley Cup
	1985-86*	80	56	17 24	7	119 106	0.744	1st - Smythe/ 1st overall	10 21	6 16	<u>4</u> 5	-		Lost Division Semi-Final
	1986-87	80 80	50 44	25	6 11	99	0.663	1st - Smythe/ 1st overall	19	16	2	_ 1		Won the Stanley Cup
	1987-88 1988-89	80	38	34	8	84	0.619	2nd - Smythe/ 3rd overall 3rd - Smythe/ 7th overall	7	3	4	_		Won the Stanley Cup Lost Division Semi-Final
	1993-94	60	22	27	11	55	0.323	6th - Pacific/ 23rd overall			-		0.423	LUST DIVISION SEMII-FIMAL
	OILERS CAREER	842	464	268	110	1038	0.436	Util - I acilic/ Zaid Uvciali	127	89	37	1		
	NHL CAREER	932	497	307	128	1122	0.602		127	89	37	1	0.705	New York Rangers (2002-04)
	WHA CAREER	178	95	76	7	197	0.553		23	8	15			Edmonton Oilers (1976-79)
								l into the Hockey Hall of Fame in		٠			0.010	Lamonton onors (1070 70)
								,						
			R	EGULA	R SEAS	ON				Р	LAYOF	FS		
	SEASON	GC	W	L	0/T	PTS	PCT.	RANK	GC	W	L	T	PCT.	PLAYOFF RESULT
Craig MacTavish	2000-01	82	39	28	15	93	0.567	2nd - Northwest/ 12th overall	_	_	_	_	_	
b. 8/15/1958,	2001-02	82	38	28	16	92	0.561	3rd - Northwest/ 15th overall	_	_	_	-	-	
London, Ont	2002-03	82	36	26	20	92	0.561	4th - Northwest/ 14th overall	6	2	4	-	0.333	Lost Conference Quarter-Final
	2003-04	82	36	29	17	89	0.543	4th - Northwest/ 17th overall	_	_	-	-	-	
	2005-06	82	41	28	13	95	0.579	3rd - Northwest/ 14th overall	24	15	9	-	0.625	Lost Stanley Cup Final
	2006-07	82	32	43	7	71	0.433	5th - Northwest/ 25th overall	-	-	-	-	_	
	2007-08	82	41	35	6	88	0.537	4th - Northwest/ 19th overall	-	-	-	-	_	
	2008-09	82	38	35	9	85	0.518	4th - Northwest/ 21st overall	_	_	-	-	_	
	2014-15	5	0	3	2	0	0.000		_		-		_	
	OILERS CAREER	661	301	255	105	705	0.535	30	17	13	-0.	.567		
				CCIII A	D CEAC	ON.					LAVOE	гe		
	CEACON	GC	W	EGULA L	R SEAS O/T	UN PTS	PCT.	RANK	00	W	LAYOF L	13 T	DOT	DI AVOEE DECILIT
Ron Low	<b>SEASON</b> 1994-95	13	<b>vv</b> 5	7	1	11	0.423	5th - Pacific/ 22nd overall	GC	VV	L	- 1	PCT.	PLAYOFF RESULT
b. 6/21/1950,	1995-96	82	30	44	8	68	0.425	5th - Pacific/ 21st overall		-		_		
Birtle, Man.	1996-97	82	36	37	9	81	0.413	3rd - Pacific/ 13th overall	12	5	7			Lost Conference Semi-Final
Diffie, Mail.	1997-98	82	35	37	10	80	0.488	3rd - Pacific/ 15th overall	12	5	7	_		Lost Conference Semi-Final
	1998-99	82	36	38	8	78	0.476	2nd - Northwest/ 16th overall	4	0	4	_		Lost Conference Quarter-Final
	OILERS CAREER	341	139	162	40	318	0.466		28	10	18	_		
	NHL CAREER	505	208	243	54	470	0.465		28	10	18	_		New York Rangers (2000-02)
														0,
			R	EGULA	R SEAS	ON				P	LAYOF	FS		
	SEASON	GC	W	L	0/T	PTS	PCT.	RANK	GC	W	L	T	PCT.	PLAYOFF RESULT
Todd McLellan	2015-16	82	31	43	8	70	0.427	7th - Pacific/ 29th overall	_	_	-	_	_	
b. 10/3/1967,	2016-17	82	47	26	9	103	0.628	2nd - Pacific/ 8th overall	13	7	6	-	0.538	Lost Conference Semi-Final
Melville, Sask.	2017-18	82	36	40	6	78	0.476	6th - Pacific/ 23rd overall	_	_	-	-	_	
	2018-19	20	9	10	1	19	0.475							
	OILERS CAREER	266	123	119	24	270	0.508		13	7	6	-		
	NHL CAREER	806	434	282	90	958	0.594		62	30	32	-	0.493	San Jose Sharks (2008-15)
					R SEAS						LAYOF			
T. 10	SEASON	GC	W	L	0/T	PTS	PCT.	RANK	GC	W	L	T	PCT.	PLAYOFF RESULT
Ted Green	1991-92	80	36	34	10	82	0.513	3rd - Smythe/ 12th overall	16	8	8	-	0.500	Lost Conference Final
b. 3/23/1940,	1992-93	84	26	50	8	60	0.357	5th - Smythe/ 20th overall	_	-	-	_		
Eriksdale, Man.	1993-94	24	3	18	3	9	0.187	_	- 10	-	-		0.500	
	OILERS CAREER	188	65	102	21	151	0.402		16	8	8	-	0.500	



			R	FGIII AI	R SEAS	NN				Р	LAYOF	FS		
	SEASON	GC	w.	L	0/T	PTS	PCT.	RANK	GC	w	L	ĭ	PCT.	PLAYOFF RESULT
Tom Renney	2010-11	82	25	45	12	62	0.378	5th - Northwest/ 30th overall	-		-			TENIOTI NEGOLI
b. 3/1/1955,	2011-12	82	32	40	10	74	0.451	5th - Northwest/ 29th overall	_	_	_	_	_	
Cranbrook, B.C.	OILERS CAREER	164	57	85	22	136	0.414	oth Northwest Esth overall	_	_	_	_	_	
oranstoon, b.o.	NHL CAREER	592	260	255	11	597	0.504		24	11	13	-	0.458	Vancouver Canucks (1996-98); New York Rangers (2003-09)
			R	EGULAI	R SEAS	ON				Р	LAYOF	FS		
	SEASON	GC	W	L	0/T	PTS	PCT.	RANK	GC	W	L	ī	PCT.	PLAYOFF RESULT
John Muckler	1989-90	80	38	28	14	90	0.563	2nd - Smythe/ 5th overall	22	16	6	_	0.727	Won the Stanley Cup
b. 4/13/1934,	1990-91	80	37	37	6	80	0.500	3rd - Smythe/ 11th overall	18	9	9	_	0.500	Lost Conference Final
Midland, Ont.	OILERS CAREER	160	75	65	20	170	0.531	ora omythor 11th ovoran	40	25	15	_	0.625	Eddt ddindididd i indi
	NHL CAREER	648	276	285	87	639	0.493		67	36	31	-	0.537	Minnesota North Stars (1968-69), Buffalo Sabres (1991-95), New York Rangers (1998-2000)
			R	FGUI AI	R SEAS	ON				Р	LAYOF	FS		
	SEASON	GC	W	L	0/T	PTS	PCT.	RANK	GC	W	L	ī	PCT.	PLAYOFF RESULT
Dallas Eakins	2013-14	82	29	44	9	67	0.409	5th - Pacific/ 28th overall	_	_	_	_	-	
b. 2/27/1967.	2014-15	31	7	19	5	19	0.306	oth rading Estherolan	_	_	_	_	_	
Dade City, FL, USA	OILERS CAREER	113	36	63	16	86	0.389		_	_	_	_	_	
					R SEAS						LAYOF			
	SEASON	GC	W	L	0/T	PTS	PCT.	RANK	GC	W	L	T	PCT.	PLAYOFF RESULT
Kevin Lowe	1999-00	82	32	26	24	88	0.537	2nd - Northwest/ 14th overall	5	1	4	-		Lost Conference Quarter-Final
b. 4/15/1959, Lachute, Que.	OILERS CAREER	82	32	26	24	88	0.537		5	1	4	-	0.200	
			R	EGULAI	R SEAS	ON				P	LAYOF	FS		
	SEASON	GC	W	L	0/T	PTS	PCT.	RANK	GC	W	L	T	PCT.	PLAYOFF RESULT
Pat Quinn	2009-10	82	27	47	8	62	0.378	5th - Northwest/ 30th overall	_	_	_	-	_	
b. 1/29/1943,	OILERS CAREER	82	27	47	8	62	0.378		-	-	-	_	_	
d. 11/23/2014	NHL CAREER	1400	684	528	188	1556	0.556		183	94	89	-	0.514	Philadelphia Flyers (1978-82),
	Inducted into Hoc	key Hal	l of Fai	ne in 2	016									Los Angeles Kings (1984-87), Vancouver Canucks (1990-96), Toronto Maple Leafs (1998-2006)
			R	FGUI AI	R SEAS	ON				Р	LAYOF	FS		
	SEASON	GC	W	L	O/T	PTS	PCT.	RANK	GC	W	L	T	PCT.	PLAYOFF RESULT
Ralph Krueger	2012-13	48	19	22	7	45	0.469	3rd - Northwest/ 24th overall	_	_	_	_	_	
b. 8/31/1959, Winnipeg, Man.	OILERS CAREER	48	19	22	7	45	0.469		-	-	-	-	-	
			R	FGIII AI	R SEAS	NΝ				Р	LAYOF	Fς		
	SEASON	GC	w	LUULAI	O/T	PTS	PCT.	RANK	GC	w	LATUI	٦,	PCT.	PLAYOFF RESULT
Todd Nelson	2014-15	46	17	22	7	41	0.488	6th - Pacific/ 28th overall	_		_			I ENTOIT NEODE
b. 5/11/1969,	OILERS CAREER	42	17	22	7	41	0.488	oth Taomor Eoth ovolun	_	_	_	_	_	
Prince Albert, Sask			•••		•		0.100							
			R	EGULAI	R SEAS	ON				P	LAYOF	FS		
	SEASON	GC	W	L	0/T	PTS	PCT.	RANK	GC	W	L	T	PCT.	PLAYOFF RESULT
George Burnett	1994-95	35	12	20	3	27	0.386		-	_	_	-	-	
b. 3/25/1962, Port Perry, Ont.	OILERS CAREER	35	12	20	3	27	0.386		-	-	-	-	-	
			D	EGIII AI	R SEAS	ΠN				p	LAYOF	FS		
	SEASON	GC	w	LUULAI	O/T	PTS	PCT.	RANK	GC	w	LAIUI	T	PCT.	PLAYOFF RESULT
Bryan Watson	1980-81	18	4	9	5	13	0.361		_	-	_	-		I ENTON RECOLL
b. 11/14/1942, Bancroft, Ont.	OILERS CAREER	18	4	9	5	13	0.361		-	-	-	-	-	





JIM PLAYFAIR
ASSOCIATE COACH

Jim Playfair, 56, enters his second season as an associate coach. Playfair joined the Oiler as an associate coach on June 20, 2019.

Playfair has 11 years of coaching experience in the NHL, serving as an associate coach with the Phoenix/Arizona Coyotes from 2011-17, also with Tippett.

Prior to his time with the Coyotes, he was a head coach with the NHL's Calgary Flames in 2006-07, and an assistant coach with the Flames from 2003-06 and from 2007-09.

Overall, Playfair has been coaching in professional hockey for 21 years, serving as head coach in the American Hockey League, with Abbotsford from 2009-11, with Saint John from 2000-03, winning a Calder Cup in 2001. He was head coach with the ECHL's Dayton Bombers from 1993-96,

and an assistant coach with the IHL's Michigan K-Wings from 1996-99.

A defenceman during his playing career, he was originally drafted by the Edmonton Oilers in the first round, 20th overall, of the 1982 NHL Entry Draft, suiting up for the Oilers in two games in 1983-84, posting two points (1G, 1A), two penalty minutes and a +4 plus-minus rating.

Overall, he appeared in 21 NHL games, posting six points (2G, 4A), 51 penalty minutes and a +9 plus-minus rating. He also appeared in NHL games with Chicago between 1987 and 1989. Most of his professional career was at the minor league level, appearing in 174 AHL games and 186 IHL games before retiring after the 1991-92 season. Playfair won an IHL Championship, the Turner Cup, in 1990.

Playfair played parts of three seasons with the WHL's Portland Winterhawks from 1981 through 1984. He helped the Winterhawks win the WHL Championship in 1982, and reached the Memorial Cup in both 1982 and 1983, winning in 1983 as the host team.

A native of Fort St. James, B.C., Playfair and his wife Roxane have three sons, Dylan, Jackson and Austyn.





**GLEN GULUTZAN** 

ASSISTANT COACH

Glen Gulutzan, 49, is entering his third season with the Oilers as an Assistant Coach.

Prior to joining Edmonton, Gulutzan spent two seasons as head coach of the NHL's Calgary Flames. Gulutzan helped the Flames reach the playoffs in 2016-17 and accumulated a record of 82-68-14 in 164 games as Calgary's bench boss.

Prior to joining the Flames, Gulutzan was an assistant coach with the Vancouver Canucks in 2013-14 and served as the head coach of the Dallas Stars from 2011-2013. Gulutzan also coached the American Hockey League's (AHL) Texas Stars from 2009-2011 and led the Stars to the Calder Cup final in 2009-10. Gulutzan also coached the ECHL's Las Vegas Wranglers for six seasons, receiving ECHL Coach of the Year honours in 2005-06.

The Hudson Bay, Saskatchewan native played seven seasons of professional hockey in the West Coast Hockey League (WCHL) for the Fresno Falcons as a player/assistant coach, winning the championship in 2002. He also spent two seasons in Sweden (1994-96), with Tranas AIF and IK Vita Hasten, and one season playing for Vassan Sport in Finland.

Gulutzan played junior hockey for the Western Hockey League's (WHL) Moose Jaw Warriors, Brandon Wheat Kings and Saskatoon Blades from 1987-1992 and two seasons with the University of Saskatchewan Huskies.





**BRIAN WISEMAN** 

ASSISTANT COACH

Brian Wiseman, 49, enters his second with the Oilers as an assistant coach.

Wiseman spent the eight seasons with the University of Michigan as an assistant coach, where he also had a successful four-year playing career with the Wolverines (1990-94).

Prior to his coaching stint in Michigan, Wiseman served as an assistant coach for the American Hockey League (AHL)'s Houston Aeros, helping them reach the Calder Cup Final in 2010-11. Wiseman was an assistant coach at Princeton University in 2003-04 and a video coach for the Dallas Stars in 2002-03, under Tippett.

A forward during his playing career, Wiseman was originally drafted by the New York Rangers in the twelfth round, 257th overall, in the 1991 NHL Entry Draft. He made his NHL debut with the Toronto Maple Leafs, playing three games during the 1996-97 season.

Wiseman split six seasons between the International Hockey League (IHL) and the AHL, earning 515 points (145G, 370A) in 446 career minor league games. In 1998-99, he was the IHL's leading scorer and Most Valuable Player, while leading the Aeros to the Turner Cup. The Aeros' head coach in 1998-99 was current Oilers head coach Dave Tippett. Wiseman served as captain with the Aeros in the 1999-2000 season.

Wiseman ranks third all-time in points at the University of Michigan, earning 348 points (184G, 164A) in 166 career games.

A native of Chatham, Ont., Wiseman and his wife Brandee have two daughters, Chloe and Cameron.



#### **EDMONTON OILERS ALL-TIME COACHING STAFFS BY SEASON**

SEASON	HEAD COACH	ASSISTANT COACHES
1979-80	Glen Sather	None
1980-81	Bryan Watson	Billy Harris
	Glen Sather	Billy Harris, Bryan Watson
1981-82	Glen Sather	Billy Harris
1982-83	Glen Sather	Ted Green, John Muckler
1983-84	Glen Sather	Ted Green, John Muckler
1984-85	Glen Sather	Ted Green, John Muckler
1985-86	Glen Sather	Bob McCammon, John Muckler
1986-87	Glen Sather	Ted Green, John Muckler
1987-88	Glen Sather	Ted Green, John Muckler
1988-89	Glen Sather	Ted Green, John Muckler
1989-90	John Muckler	Ted Green, Ron Low
1990-91	John Muckler	Ted Green, Ron Low
1991-92	Ted Green	Ron Low, Kevin Primeau
1992-93	Ted Green	Ron Low, Kevin Primeau
1993-94	Ted Green	Ron Low, Kevin Primeau
	Glen Sather	Ron Low, Kevin Primeau
1994-95	George Burnett	Ron Low, Kevin Primeau
	Ron Low	Kevin Primeau
1995-96	Ron Low	Bob McCammon, Kevin Primeau
1996-97	Ron Low	Bob McCammon, Kevin Primeau
1997-98	Ron Low	Ted Green, Bob McCammon
1998-99	Ron Low	Ted Green, Kevin Lowe
1999-00	Kevin Lowe	Ted Green, Craig MacTavish
2000-01	Craig MacTavish	Ted Green, Charlie Huddy, Billy Moores
2001-02	Craig MacTavish	Ted Green, Charlie Huddy, Mark Lamb, Billy Moores
2002-03	Craig MacTavish	Ted Green, Charlie Huddy, Billy Moores
2003-04	Craig MacTavish	Ted Green, Charlie Huddy, Billy Moores
2005-06	Craig MacTavish	Charlie Huddy, Billy Moores, Craig Simpson
2006-07	Craig MacTavish	Charlie Huddy, Billy Moores
2007-08	Craig MacTavish	Rob Daum, Charlie Huddy, Billy Moores
2008-09	Craig MacTavish	Kelly Buchberger, Charlie Huddy, Billy Moores
2009-10	Pat Quinn	Kelly Buchberger, Wayne Fleming, Tom Renney
2010-11	Tom Renney	Kelly Buchberger, Ralph Krueger, Steve Smith
2011-12	Tom Renney	Kelly Buchberger, Ralph Krueger, Steve Smith
2012-13	Ralph Krueger	Kelly Buchberger, Steve Smith
2013-14	Dallas Eakins	Keith Acton, Kelly Buchberger, Steve Smith
2014-15	Dallas Eakins	Keith Acton, Craig Ramsay, Rocky Thompson
	Craig MacTavish	Todd Nelson, Keith Acton, Craig Ramsay, Rocky Thompson
	Todd Nelson	Kelly Buchberger, Steve Smith, Rocky Thompson
2015-16	Todd McLellan	Jay Woodcroft, Jim Johnson, Ian Herbers
2016-17	Todd McLellan	Jay Woodcroft, Jim Johnson, Ian Herbers
2017-18	Todd McLellan	Jay Woodcroft, Jim Johnson, Ian Herbers
2018-19	Todd McLellan	Glen Gulutzan, Trent Yawney, Manny Viveiros
2018-19	Ken Hitchcock	Glen Gulutzan, Trent Yawney, Manny Viveiros
2019-20	Dave Tippett	Jim Playfair, Glen Gulutzan, Brian Wiseman





**DUSTIN SCHWARTZ** 

GOALTENDING COACH

Schwartz, 41, is in his seventh year with the Oilers as the club's Goaltending Coach.

Prior to joining the Oilers, Schwartz spent four seasons as a goaltending consultant with the Western Hockey League's (WHL) Edmonton Oil Kings. During his tenure, he helped the Oil Kings collect two WHL Championships as well as a Memorial Cup in 2014.

On August 10, 2017, the Stettler, Alberta native was named as the WHL's Goaltending Consultant. He will be responsible for the WHL Goaltending Advisory Committee, which consists of representatives from the four Western Canada provincial hockey associations and goaltending coaches from WHL Clubs in the Western provinces. Schwartz will work closely with the Western provincial hockey

associations to implement a development plan for the top goaltenders within the minor hockey system.

Schwartz served as the goaltending coach for Team Canada in its gold medal performance at the 2013 Ivan Hlinka tournament. He has instructed/coached at multiple Under-20 and Under-18 Hockey Canada Proram of Excellence goaltender camps, assisting in the development of many of Canada's young goaltenders.

Schwartz was also a staff member at Vimy Ridge Academy in Edmonton, creating and developing the goaltending development model and curriculum.

Prior to joining the coaching ranks, Schwartz played five seasons in the CIS for the University of Alberta's Golden Bears, winning a CIS University Cup. He also spent four seasons in the WHL with the Medicine Hat Tigers and the Red Deer Rebels.

Schwartz and his wife Leah hae two boys, Zach and Brody.



**DAVID PELLETIER** 

SKATING COACH

David Pelletier, 46, begins his seventh season with the Edmonton Oilers as the club's Skating Coach. Pelletier works closely with Head Coach Dave Tippett and Oilers management to assist players at all levels of the Oilers organization with their skating.

Pelletier is a three-time Canadian Champion, World Champion, Grand-Prix Final Champion and Olympic Gold Medalist in figure skating. His 2002 Olympic Gold medal marked Canada's first Olympic Gold in pair's figure skating in 42 years.

The Sayabec, Quebec native has been inducted into the Skate Canada Hall of Fame, the Canadian Olympic Hall of Fame, the Canadian Sports Hall of Fame and was a recipient of the Lou Marsh

Trophy in 2001, awarded to outstanding Canadian athletes.

Since retiring from professional figure skating, Pelletier has worked as a power skating coach with several professional and junior athletes as well as members of the Canadian National Women's hockey team.

Pelletier has one son, Jesse.





**JEREMY COUPAL** 

VIDEO COACH

Jeremy Coupal, 31, is entering his fifth season with the Oilers as the club's Video Coach.

Coupal spent three seasons as Video Coordinator with the Nashville Predators prior to the 2016-17 season.

Prior to joining the Nashville Predators, the Montreal, Quebec native served as a volunteer Assistant Coach for Bemidji State University (video coordinator and goaltending coach) in the Western Collegiate Hockey Association (WCHA) for the 2012-13 season.

Coupal graduated from Rensselaer Polytechnic Institute (RPI) in 2012 with a degree in Industrial and Management Engineering. Coupal was a goaltender for the RPI NCAA Division I team and the first President and founding member of the RPI men's Club Hockey team in the American Collegiate Hockey Association.

Coupal got married over the summer of 2019. His wife's name is Angela.

## **EDMONTON OILERS MEDICAL STAFF**

#### DR. DHIREN NAIDU

Head Team Physician and Medical Director, Physiatrist & Sport Medicine Physician

#### DR. DAVID REID

Team Physician, Orthopedic Surgeon

#### DR. JEFF ROBINSON

Team Physician, Sport Medicine Physician

#### DR. JOHN CLARKE

Team Physician, Sport Medicine Physician

#### DR. MIKE WAGNER

Team Physician, Sport Medicine Physician

#### DR. ADAM KEOUGH

Team Physician, Sport Medicine Physican

#### DR. BEN EASTWOOD

**Head Team Dentist** 

#### DR. NATHAN KERN

Team Dentist

#### DR. TREVOR USHKO

Team Dentist

#### DR. BRENT SAIK

Team Optometrist

#### DR. MARTIN MRAZIK

Neuropsychologist



# **OILERS TRAINING STAFF**



T.D. FORSS
Head Athletic Therapist



**JEFF LANG** Head Equipment Manager



**CHRIS DAVIE**Assistant Athletic Therapist



**BRAD HARRISON** Assistant Equipment Manager



SHANE OLMSTEAD Assistant Equipment Manager



**RYAN WILLIAMS**Physical Therapist



**STEPHEN LINES**Massage Therapist



**CHAD DRUMMOND**Head Strength and
Conditioning Coach



PATRICK LOVE Assistant Strength and Conditioning Coach

# **OILERS COMMUNICATIONS & TEAM SERVICES**



JAMIE CARTMELL
Director of Hockey
Communications



KAITE DOYLE Manager of Hockey Communications & Team Services



SHAWN MAY Manager of Hockey Communications



EDMONTON OILERS ORGANIZATIONAL DEPTH CHART

# ORGANIZATIONAL DEPTH CHART

#	GOALTENDERS	POS		WT	C	BORN	HOMETOWN	2017-18 TEAM	GP	MIN	GA		GAA	SV%	OILERS STATUS
33	Anton Forsberg	G	6'3"	192	L	11/27/92	Harnosand, SWE	Carolina (NHL)	3	144	8		3.35	0.897	*Free agent (2020)
								Charlotte (AHL)	27	1568	77		2.95	0.905	
-	Ilya Konovalov	G	6'0"	194	L	7/13/98	Yaroslavl, RUS	Lokomotiv Yaroslavl (KHL)	40	2228	91		2.45	0.912	2019 Dft (3, 85)
								Lokomotiv Yaroslavl (KHL PO)	5	214	13		3.64	0.888	
19	Mikko Koskinen	G	6'7"	202	L	7/18/88	Vantaa, FIN	Edmonton (NHL)	38	2117	97		2.75	0.917	*Free agent (2018)
								Edmonton (NHL PO)	4	209	11		3.16	0.889	
32	Olivier Rodrigue	G	6'1"	158	L	7/6/00	Chicoutimi, QC	Moncton (QMJHL)	39	2353	91		2.32	0.918	*2018 Dft (2, 62)
								Canada U20 (WJHC)	0	0	0		0.00	0.000	
50	Stuart Skinner	G	6'4"	201	L	11/1/98	Edmonton, AB	Bakersfield (AHL)	41	2267	125		3.31	0.892	*2017 Dft (3, 78)
								Wichita (ECHL)	3	182	11		3.62	0.894	
41	Mike Smith	G	6'5"	220	L	3/22/1982	Kingston, ON	Edmonton (NHL)	39	2157	106		2.95	0.902	*Free agent (2019)
		_						Edmonton (NHL PO)	1	27	5		1.31	0.783	
30	Dylan Wells	G	6'2"	188	L	1/3/1998	St. Catharines, ON	Bakersfield (AHL)	7	366	23		3.77	0.878	*2016 Dft (5, 123)
								Wichita (ECHL)	10	579	48		4.98	0.871	
#	DEFENCEMEN	POS	НТ	WT	S	BORN	HOMETOWN	2017-18 TEAM	GP	G	A	PTS	PIM	+/-	OILERS STATUS
22	Tyson Barrie	D	5'11"	197	R	7/26/91	Victoria, BC	Toronto (NHL)	70	5	34	39	16	-7	*Free agent (2020)
								Toronto (PO)	5	0	0	0	2	-2	
74	Ethan Bear	D	5'11"	197	R	6/26/97	Ochapowace, SK	Edmonton (NHL)	71	5	16	21	33	-4	2015 Dft (5, 124)
								Edmonton (NHL PO)	4	0	0	0	0	-4	
-	Filip Berglund	D	6'3"	206	R	5/10/97	Skelleftea, SWE	Skelleftea AIK (SHL)	52	5	15	20	16	4	*2016 Dft (3, 91)
75	Evan Bouchard	D	6'2"	193	R	10/20/99	Oakville, ON	Bakersfield (AHL)	54	7	29	36	42	-10	*2018 Dft (1, 10)
86	Philip Broberg	D	6'4"	197	L	6/25/01	Orebro, SWE	Skelleftea AIK (SHL)	45	1	7	8	6	0	*2019 Dft (1, 8)
								SWE U20 (WJHC)	7	1	0	1	4	-3	
-	Matthew Cairns	D	6'3"	209	L	4/27/98	Mississauga, ON	Cornell (ECAC)	19	0	1	1	4	4	2016 Dft (3, 84)
82	Caleb Jones	D	6'1"	194	L	6/6/97	Arlington, TX	Edmonton (NHL)	43	4	5	9	10	-1	*2015 Dft (4, 117)
								Edmonton (NHL PO)	2	0	0	0	0	1	
								Bakersfield (AHL)	14	3	8	11	4	-5	
-	Phil Kemp	D	6'4"	202	R	2/12/99	Greenwich, CT	Yale (ECAC)	32	3	8	11	10	4	*2017 Dft (7, 208)
-	Michael Kesselring	D	6'6"	203	R	1/13/00	Manchester, NH	Northeastern (H-East)	34	2	3	5	35	-2	2018 Dft (6, 164)
77	Oscar Klefbom	D	6'3"	216	L	7/20/93	Karlstad, SWE	Edmonton (NHL)	62	5	29	34	24	-17	*2011 Dft (1, 19)
								Edmonton (NHL PO)	4	0	2	2	0	0	
20	Slater Koekkoek	D	6'2"	193	L	2/18/94	Winchester, ON	Chicago (NHL)	42	1	9	10	42	3	*Free agent (2020)
84	William Lagesson	D	6'3"	205	L	2/22/96	Gothenburg, SWE	Edmonton (NHL)	8	0	0	0	0	-4	*2014 Dft (4, 91)
								Bakersfield (AHL)	25	3	78	10	18	2	
6	Adam Larsson	D	6'3"	208	R	11/12/92	Skelleftea, SWE	Edmonton (NHL)	49	1	5	6	35	0	*Trade (2016)
								Edmonton (NHL PO)	2	0	0	0	0	-1	
81	Theodor Lennstrom	D	6'1'	190	L	8/8/94	Stockholm, SWE	Frolunda HC (SHL)	31	3	12	15	10	9	*Free Agent (2020)
80	Markus Niemelainer	D D	6'4"	190	L	1/8/98	Kuopio, FIN	Assat (SM-Liiga)	55	1	6	7	42	-6	*2016 Dft (3, 63)
25	Darnell Nurse	D	6'4"	221	L	2/4/95	Hamilton, ON	Edmonton (NHL)	71	5	28	33	48	-2	*2013 Dft (1, 7)
								Edmonton (NHL PO)	4	0	2	2	6	-3	
4	Kris Russell	D	5'10"	170	L	5/2/87	Caroline, AB	Edmonton (NHL)	55	0	9	9	14	0	*Free agent (2016)
								Edmonton (NHL PO)	4	0	0	0	2	-1	
78	Dmitri Samorukov	D	6'2"	196	L	6/16/99	Volgograd, RUS	Bakersfield (AHL)	37	2	8	10	24	-5	*2017 Dft (3, 84)
#	FORWARDS	POS	НТ	WT	S	BORN	HOMETOWN	2017-18 TEAM	GP	G	A	PTS	PIM	+/-	OILERS STATUS
# 15	Josh Archibald		5'10"	W1 176	s R	10/6/92	Brainerd, MN	Edmonton (NHL)	62	12	<b>A</b> 9	21	12	<b>+/-</b> -8	*Free agent (2019)
10	Josii Micilingin	1744	0.10	1/0	ıv	10/0/32	Dianiciu, WIN	Edmonton (NHL PO)	4	1	0	1	4	-o 1	TICC agent (2013)
49	Tyler Benson	IW	5'11"	190	L	3/15/98	Edmonton, AB	Edmonton (NHL)	7	0	1	1	0	-1	*2016 Dft (2, 32)
	.,101 20110011	LIT	0 11	100	-	0, 10, 00	zamonton, AD	Bakersfield (AHL)	47	9	27	36	34	-10	2010 DIL (2, 32)
_	Maxim Berezkin	IW	6'3.5"	202	R	10/12/01	Chita, RUS	Lokomotiv Yaroslavl (KHL)	1	0	0	0	2	-10	2020 Dft (5, 138)
	axiiii Dolozniii	LIT	5 0.0	202	Α.	10/12/01	J	Loko Yaroslavi (MHL)	51	25	29	54	22	37	2020 DIL (0, 100)
								Loko-Yunior Yaroslavl (NMHL)	6	5	5	10	4	13	
-	Matej Blumel	LW	6'0"	186	L	5/31/00	Pardubice, CZE	HC Dynamo Pardubice (CZE)	31	4	1	5	18	4	2019 Dft (4, 100)
	,		- •	-00	-		, 022	CZE U20 (WJHC)	5	1	0	1	0	0	
_	Skyler Brind'amour	٢	6'3"	183	L	7/27/99	Raleigh, NC	Quinnipiac (ECAC)	34	4	9	13	16	0	2017 Dft (6, 177)

39	Alex Chiasson	RW	6'3"	208	R	10/1/90	Montreal, QC	Edmonton (NHL) Edmonton (NHL PO)	65 4	11 1	13 1	24 2	42 0	-3 1	*Free agent (2018)
27	Adam Cracknell	RW	6'3"	209	R	7/14/85	Prince Albert, SK	Kunlun (KHL)	52	10	14	24	16	1	*Free agent (2020)
-	Maxim Denezhkin	С	5'10"	165	L	12/10/00	Yaroslavl, RUS	Loko Yaroslavi (KHL)	1	0	0	0	0	-1	2019 Dft (7, 183)
								Buran Voronezh (VHL)	2	0	1	1	0	-2	
								Loko Yaroslavi (MHL)	52	19	25	44	36	28	
								Loko Yaroslavi (MHL PO)	3	2	3	5	2	3	
29	Leon Draisaitl	С	6'2"	208	L	10/27/95	Cologne, GER	Edmonton (NHL)	71	43	67	110	18	-7	*2014 Dft (1, 3)
								Edmonton (NHL PO)	4	3	3	6	0	1	
-	Filip Engaras	С	6'0"	180	R	5/16/99	Stockholm, SWE	New Hampshire (H-EAST)	25	8	7	15	6	-4	2020 Dft (6, 169)
63	Tyler Ennis	LW	5'9"	161	Т	10/6/89	Edmonton, AB	Edmonton (NHL)	9	2	2	4	4	-1	*Trade (2020)
	·,·-·							Edmonton (NHL PO)	3	1	1	2	4	0	(,
								Ottawa (NHL)	61	14	19	33	16	-5	
45	Joseph Gambardella	C	5'10"	196	L	12/1/93	Staten Island, NY	Bakersfield (AHL)	50	14	14	28	11	-19	*Free agent (2017)
91	Gaetan Haas	С	6'0"	181	R	1/31/92	Biel-Bienne, SUI	Edmonton (NHL)	58	5	5	10	6	-1	*Free agent (2019)
31	dactaii iiaas	U	0 0	101	I	1/01/02	Dici Dicillic, ooi	Edmonton (NHL PO)	1	0	0	0	0	0	1100 agont (2013)
								Bakersfield (AHL)	2	0	1	1	0	-2	
23	Seth Griffith	С	5'9"	190	R	1/4/93	Wallaceburg, ON	Manitoba (AHL)	58	21	20	41	28	-12	*Free agent (2020)
-	Dylan Holloway	C	6'1"	205	L	9/23/01	Calgary, AB	Wisconsin (Big Ten)	35	8	9	17	49	-3	Tiee agent (2020)
21	Dominik Kahun		V5'11"	175	Ĺ	7/2/95	Mannheim, GER	Pittsburgh (NHL)	50	10	17	27	8	-5	*Free agent (2020)
21	DUIIIIIIK NAIIUII	LW/IN	10 11	1/3	L	112/33	Wallillellii, GEN	-	6	2	2	4	0	2	riee ageiii (2020)
4.4	Zook Vocaion	DW	CIOII	211	D	1/2/1/01	Windoor ON	Buffalo (NHL)	59	15	19			0	*Trada (2015)
44	Zack Kassian	RW	6'3"	211	R	1/24/91	Windsor, ON	Edmonton (NHL)				34	69		*Trade (2015)
1.0	1.1 1/1 :	0	CLAII	010	_	0/10/04	0 00	Edmonton (NHL PO)	4	0	0	0	2	-4	*0010 B(I (0 C0)
16	Jujhar Khaira	С	6'4"	212	L	8/13/94	Surrey, BC	Edmonton (NHL)	64	6	4	10	38	-19	*2012 Dft (3, 63)
					_			Edmonton (NHL PO)	4	0	0	0	2	0	
62	Raphael Lavoie	C/RV	V 6'4"	202	R	9/25/00	Chambly, QC	Chicoutimi (QMJHL)	25	20	18	38	12	3	2019 Dft (2, 38)
								Halifax (QMJHL)	30	18	26	44	36	4	
								Canada U20 (WJHC)	7	0	2	2	0	2	
-	Jeremias Lindewall	C/LW	6'2"	183	L	1/2/02	Solleftea, SWE	MODO Hockey J20 (SWE J20 SE)	39	11	17	28	10	4	2020 Dft (7, 200)
								MODO Hockey J18 (SWE J18 E)	1	0	0	0	0		
								MODO Hockey J18 (SWE J18 A)	1	2	2	4	0	2	
72	Kirill Maksimov	RW	6'2"	194	R	6/1/99	Moscow, RUS	Bakersfield (AHL)	53	5	8	13	34	-4	*2017 Dft (5, 146)
65	Cooper Marody	С	6'0"	184	R	12/20/96	Brighton, MI	Bakersfield (AHL)	30	5	12	17	22	-9	*Trade (2018)
-	Tomas Mazura	C	6'4"	179	L	9/23/00	Pardubice, CZE	Kimball Union (USHS)	35	13	60	73	n/a	n/a	2019 Dft (6, 162)
								Omaha (USHL)	4	1	2	3	2	4	
97	Connor McDavid	C	6'1"	193	L	1/13/1997	Newmarket, ON	Edmonton (NHL)	64	34	63	97	28	-6	*2015 Dft (1, 1)
								Edmonton (NHL PO)	4	5	4	9	2	1	
70	Ryan McLeod	C	6'2"	199	L	9/21/99	Mississauga, ON	Bakersfield (AHL)	56	5	18	23	22	0	*2018 Dft (2, 40)
18	James Neal	RW/L\	V 6'3"	212	L	9/3/87	Whitby, ON	Edmonton (NHL)	55	19	12	31	12	-20	*Trade (2019)
								Edmonton (NHL PO)	4	2	1	3	0	3	
93	Ryan Nugent-Hopkins	С	6'0"	184	L	4/12/93	Burnaby, BC	Edmonton (NHL)	65	22	39	61	33	1	*2011 Dft (1, 1)
								Edmonton (NHL PO)	4	2	6	8	0	-2	
10	Joakim Nygard	LW	6'0"	179	L	1/8/93	Stockholm, SWE	Edmonton (NHL)	33	3	6	9	8	0	*Free agent (2019)
13	Jesse Puljujarvi	RW	6'4"	201	R	5/7/98	Tornio, FIN	Karpat (SM-Liiga)	56	24	29	53	52	30	*2016 Dft (1, 4)
26	Alan Quine	С	6'0"	203	L	2/25/93	Belleville, ON	Calgary (NHL)	9	1	0	1	4	-1	*Free agent (2020)
							,	Calgary (NHL PO)	3	0	1	1	0	1	
								Stockton (AHL)	38	14	32	46	14	9	
_	Aapeli Rasanen	C	6'0"	208	R	6/1/98	Tampere, FIN	Boston College (H-East)	34	11	13	24	14	14	2016 Dft (6,153)
52	Patrick Russell	RW	6'1"	203	R	1/4/93	Holte, DEN	Edmonton (NHL)	45	0	5	5	12	-11	*Free agent (2016)
59	Ostap Safin	RW	6'5"	210	L	2/11/99	Prague, CZE	Wichita (ECHL)	54	16	19	35	27	-8	*2017 Dft (4, 115)
-	Carter Savoie		5'10"	192	Ĺ	1/23/02	St. Albert, AB	Sherwood Park (AJHL)	54	53	46	99	63	n/a	2020 Dft (4, 110)
	Sartor Savoic	LIT	0 10	132	L	1120102	ot. Albort, Ab	Canada West (WJAC)	4	2	0	2	4	n/a	2020 DIL (4, 100)
	Patrik Siikanen	LW	6'2"	201	L	4/16/00	Espoo, FIN	JYP (SM-Liiga)	28	0	2	2	2	-8	2018 Dft (7, 195)
	i atiik siikalicii	LVV	0 2	201	L	4/10/00	Lapou, i iii	KeuPa HT (Mestis)	16	7	3	10	2	-4	2010 DIT (7, 133)
											4		2	3	
	Anton Slepyshev	DIM	6'2"	218	R	5/13/94	Penza, RUS	JYP U20 (FIN Jr. A) CSKA Moscow (KHL)	6 54	18	27	8 45	43	28	2013 Dft (3, 88)
-		RW													
- 0	Tyler Tullio		10.5"	175	R	4/5/02	Lakeshore, ON	Oshawa (OHL)	62	27	39	66	49	-6	2020 Dft (5, 126)
8	Kyle Turris	С	6'1"	190	R	8/14/89	New Westminster, BC	Nashville (NHL)	62	9	22	31	22	-9	*Free agent (2020)
	Deeds VIII	0	CIE"	000	_	10/4/04	Ni-bard. 1 200	Nashville (NHL PO)	4	0	10	10	0	-4	0010 00 (0.00)
-	Bogdan Yakimov	C	6'5"	232	L	10/4/94	Nizhnekamsk, RUS	Severstal Cherepovets (KHL)	59	9	10	19	14	-7	2013 Dft (3, 83)
56	Kailer Yamamoto	RW	5'8"	153	R	9/29/98	Spokane, WA	Edmonton (NHL)	27	11	15	26	12	17	*2017 Dft (1, 22)
								Edmonton (NHL PO)	4	0	0	0	6	-1	
								Bakersfield (AHL)	23	8	8	16	16	-7	





EDMONTON OILERS PLAYER PROFILES



ARCHII	BALD CAREER :	STATISTICS												
REGULAR SEASON											PLAY	OFFS		
SEASON	TEAM	LEAGUE	GP	G	Α	PTS	PIM	+/-	GP	G	Α	PTS	PIM	+/-
2011-12	Nebraska-Omaha	NCHC	36	10	5	15	33	3	-	-	-	-	-	-
2011-12	USA U20	WJHC	6	0	2	2	6	-2	Finish	ed seve	enth ov	erall/		
2012-13	Nebraska-Omaha	NCHC	39	19	17	36	34	18	-	-	-	-	-	-
2013-14	Nebraska-Omaha	NCHC	37	29	14	43	62	2	-	-	-	-	-	-
2013-14	W-B/Scranton	AHL	7	1	0	1	13	0	2	1	0	1	0	-1
2014-15	W-B/Scranton	AHL	45	5	8	13	24	-1	3	0	1	1	0	1
2014-15	Wheeling	ECHL	9	7	4	11	4	4	-	-	-	-	-	-
2015-16	PITTSBURGH	NHL	1	0	0	0	0	0	-	-	-	-	-	-
2015-16	W-B/Scranton	AHL	69	9	9	18	75	1	10	1	0	1	10	-3
2016-17	PITTSBURGH	NHL	10	3	0	3	4	3	4	0	0	0	2	-1
2016-17	W-B/Scranton	AHL	61	16	13	29	54	25	5	2	0	2	16	0
2017-18	PITTSBURGH	NHL	3	0	0	0	0	0	-	-	-	-	-	-
2017-18	W-B/Scranton	AHL	6	1	2	3	4	-4	-	-	-	-	-	-
2017-18	ARIZONA	NHL	38	5	6	11	25	-2	-	-	-	-	-	-
2018-19	ARIZONA	NHL	68	12	10	22	15	1	-	-	-	-	-	-
2019-20	EDMONTON	NHL	62	12	9	21	12	-8	4	1	0	1	4	1
	NHL TOTALS		183	32	25	57	56	-6	8	0	0	0	2	0
	NHL TOTALS - EDM	ONTON	62	12	9	21	12	-8	4	1	0	1	4	1
	AHL TOTALS		188	32	32	64	170	21	20	4	1	5	26	-3
	ECHL TOTALS		9	7	4	11	4	4	-	-	-	-	-	-

# JOSH ARCHIBALD I RW

SHOOTS: Right HEIGHT: 5'10" WEIGHT: 177 lbs

DOB: October 6, 1992 BIRTHPLACE: Regina, SK HOMETOWN: Brainerd, MN

BECAME AN OILER: Signed as an unrestricted free agent on July 16, 2019

**CONTRACT STATUS:** Signed through 2021-22

NHL INFO: Pittsburgh's sixth round selection, 174th overall, in the 2011 NHL Draft

@JoshArchibald15



Signed a two-year contract extension with the Oilers through 2021-22 on March 6... His fifth season in the NHL, first with Edmonton... Led all Oilers forwards in hits (165) and ranked second on the team, tied for team lead in blocked shots (44) among forwards with Nugent-Hopkins... Ranked second among Oilers forwards in total shorthanded time-on-ice, helping the team rank second league-wide in penalty-killing efficiency... Had four multi-point games, giving him five on his career... Signed a two-year contract extension with Edmonton on Mar.6... Scored on Mar. 5 @ CHI, tying a career high in goals (12)... Registered his second multi-point game and first career multigoal game (2G), including the game-winning goal and a season high in ice time (18:36) on Feb. 16 @ CAR... Recorded his second career three-point (1G, 2A) game on Jan. 18 vs. ARI... Posted his first multi-point (1G, 1A) game on Dec. 21 vs. MTL... Scored his first goal as an Oiler on Dec. 1 @ VAN... Played in his first game as an Oilers on Oct. 2 vs. VAN... Joined the Ollers as an unrestricted free agent, signing on Jul. 16... POST-SEASON: Led the Oilers with 17 hits... Opened the scoring in Game # 4 ot the qualifying round with Chicago

### CAREER HIGHLIGHTS

2018-19: His fourth season in the NHL, first with Arizona... Set NHL career highs with 22 points, 12 goals and 10 assists in 68 games... Co-leader on Arizona with eight third period goals... Ranked third on the team with 161 hits, second among forwards... Was in the Arizona lineup for 59 of their final 60 games... Had 11 points (6G, 5A) at home and 11 points (6G, 5A) on the road... Tied a career-high with three points (2G, 1A) vs. MIN on Mar. 31... Appeared in his 100th career NHL game on Feb. 21 at VAN, reaching a season-high 17:41 in ice-time... Had a stretch from Feb. 12 to Mar. 5 where he had points in eight of 11 games, posting eight points (5G, 3A)... Had a season-high five shots on net vs. NSH on Feb. 5... Had a season-high +3 plus-minus rating twice... 2017-18: Acquired by Arizona from Pittsburgh on Dec. 19, 2017 along with Sean Maguire and a sixth round pick in exchange for Michael Leighton and a fourth round draft choice... 2016-17: Scored his first NHL goal and recorded his first multi-goal/point game (2G) @ ARI on Feb. 11... Helped Pittsburgh win the Stanley Cup, appearing in four games, including game # 4 of the Stanley Cup Final... 2015-16: Made his NHL debut on Mar. 5 vs. CGY. MINOR PROFESSIONAL: Played part of five seasons with the AHL's Wilkes-Barre / Scranton Penguins... Set career AHL highs in points (29), goals (16), assists (13) and shots on net (119) in 2016-17... Ranked fifth on Wilkes-Barre/Scranton with 16 goals... Played in five AHL playoff games, scoring two goals, before being recalled by Pittsburgh for the Stanley Cup Playoffs... AMATEUR: Played three seasons at the University of Nebraska-Omaha, where in 2013-14, he was named NCHC Conference Player and Forward of the Year, as well as being named to the NCAA West First All-American Team, the NCHC First All-Star Team and was a finalist for the Hobey Baker Award, awarded to the NCAA Top Collegiate Player... Was also named Omaha Athletics' Male Athlete of the Year in 2013-14. INTERNATIONAL: Played for the U.S. at the 2012 World Junior Hockey Championship, finishing seventh overall... NOTES: His father, Jim Archibald, played professional hockey from 1984 through 1988, appearing in 12 NHL games with the Minnesota North Stars... Nickname: Archie... Archibald and his wife Bailey have two sons, Breken and Beauden... His son Breken was baptized in the Stanley Cup in 2017.

# SHOOTOUTS/ PENALTY SHOTS

		2019-2		CAREER				
NAME	G	A	%	G	A	%		
Shootouts	0	0	n/a	0	0	n/a		
Penalty Shots	0	0	n/a	0	0	n/a		

# **OILER FIRSTS**

FIRSTS	DATE	GAME					
First GP:	10/2/2019	EDM	3	VS.	VAN	2	12:15 TOI
First Assist:	12/20/2019	EDM	2	VS.	PIT	5	1A
First Goal:	12/1/2019	EDM	3	at	VAN	2	1G
First Goal details:	vs. Jacob Ma	rkstron	n @	9.09	of ner	hoi	1

### NHL FIRSTS

FIRSTS	DATE	GAME					
First GP:	3/5/16	PIT	2	VS.	CGY	4	T0I 5:02
First Assist:	12/27/17	ARI	3	at	COL	1	1A
First Goal:	2/11/17	PIT	3	at	ARI	4	0T/ 1G
First Goal details:	vs. Mike Sn	nith @ 5	:41	of pe	riod 1		

MOSTS		MOST RECE	NTLY					
CATEGORIES	MOST	DATE	TEA	GF		OPP	GA	DETAILS
Goals	2	2/16/2020	EDM	4	at	CAR	3	0T/2G
Assists	2	1/18/2020	EDM	7	VS.	ARI	3	1G, 2A
Points	3	1/18/2020	EDM	7	VS.	ARI	3	1G, 2A
Shots on goal	5	2/5/2019	ARI	2	VS.	NSH	5	
Penalty minutes	15	12/23/2017	7 ARI	2	at	COL	6	
Hat tricks	0							
Multi-point games	8	3/2/2020	EDM	8	at	NAS	3	1G, 1A

STREAKS		MOST RECENTLY							
LONGEST PERSONAL S	STREAKS	START	TO	END	DETAILS				
Goals	-	-	T0	-					
Assists	2	12/20/19	T0	2/21/19	1G, 2A				
Points	4	2/19/19	T0	2/26/19	2G, 2A				

CARLER HIGHO (CHE CENCON)										
AREER HIG	H SEASON	CATEGORY CAR	EER HIGH	SEASON						
68	2018-19	Shorthanded poi	nts 3	2019-20						
12	2X (2019-20)	Game-winning g	oals 3	2019-20						
10	2018-19	Overtime goals	-	-						
22	2018-19	Shots on net	92	2018-19						
es 25	2017-18	Hits	165	2019-20						
3	2016-17	Blocked shots	44	2019-20						
mes 4	2019-20	Takeaways	24	2019-20						
als -	-	Faceoffs	65	2017-18						
nts -	-	Faceoff wins	25	2017-18						
goals 2	2019-20									
	68 12 10 22 es 25 3 mes 4 als - nts -	AREER HIGH SEASON 68 2018-19 12 2X (2019-20) 10 2018-19 22 2018-19 es 25 2017-18 3 2016-17 mes 4 2019-20 als - nts -	AREER HIGH SEASON CATEGORY CAR  68 2018-19 Shorthanded poin  12 2X (2019-20) Game-winning gr  10 2018-19 Overtime goals  22 2018-19 Shots on net  es 25 2017-18 Hits  3 2016-17 Blocked shots  mes 4 2019-20 Takeaways  als Faceoffs  nts Faceoff wins	AREER HIGH SEASON 68 2018-19 Shorthanded points 3 12 2X (2019-20) Game-winning goals 3 10 2018-19 Overtime goals - 22 2018-19 Shots on net 92 es 25 2017-18 Hits 165 3 2016-17 Blocked shots 44 mes 4 2019-20 Takeaways 24 als - Faceoffs 65 nts - Faceoff wins 25						



BARRII	E CAREER S	TATISTICS								_				
				RE	GULAR S	EASON					PLAY	OFFS		
SEASON	TEAM	LEAGUE	GP	G	Α	PTS	PIM	+/-	GP	G	Α	PTS	PIM	+/-
2006-07	Kelowna	WHL	7	0	3	3	2	-3						
2006-07	Victoria	BCHL							3	0	2	2	0	
2007-08	Kelowna	WHL	64	9	34	43	32	8	7	1	3	4	0	-1
2007-08	Canada	WU17	6	1	2	3	2	0						
2008-09	Kelowna	WHL	68	12	40	52	31	17	22	4	14	18	12	10
2009-10	Kelowna	WHL	63	19	53	72	31	11	12	3	8	11	6	-2
2010-11	Kelowna	WHL	54	11	47	58	34	4	10	2	9	11	8	0
2010-11	Canada	WJHC	7	1	2	3	0	6						
2011-12	Colorado	NHL	10	0	0	0	0	-2						
2011-12	Erie	AHL	49	5	27	32	24-1							
2012-13	Colorado	AHL	32	2	11	13	10	-11						
2012-13	Erie	AHL	38	7	22	29	7	2						
2013-14	Colorado	NHL	64	13	25	38	20	17	3	0	2	2	0	3
2013-14	Erie	AHL	6	0	3	3	0	1						
2014-15	Colorado	NHL	80	12	41	53	26	5						
2014-15	Canada	WHC	10	1	5	6	0	12						
2015-16	Colorado	NHL	78	13	36	49	31	-16						
2016-17	Colorado	NHL	74	7	31	38	18	-34						
2016-17	Canada	WHC	3	2	5	7	0	5						
2017-18	Colorado	NHL	68	14	43	57	22	-15	6	0	4	4	2	-3
2018-19	Colorado	NHL	78	14	45	59	36	-3	12	1	7	8	4	1
2019-20	Toronto	NHL	70	5	34	39	16	-7	5	0	0	0	2	-2
	NHL TOTALS		554	80	266	346	179	-66	26	1	13	14	8	-1
	AHL TOTALS		93	12	52	64	31	2	-	-	-	-	-	-
	WHL TOTALS		256	51	177	228	130	37	51	10	34	44	26	7

# TYSON BARRIE | D

SHOOTS: Right HEIGHT: 5'11" WEIGHT: 197 lbs

DOB: July 26, 1991 BIRTHPLACE: Victoria, BC HOMETOWN: Victoria, BC

BECAME AN OILER: Signed as an unrestricted free agent on October 10, 2020

**CONTRACT STATUS:** Signed through 2020-21

NHL INFO: Colorado's third round selection, 64th overall, in the 2009 NHL Draft







Played in his first season with the Toronto Maple Leafs... Led all defencemen in points (39) and ranked fifth on the team... Tied for second on the team in assists (34)... Posted 12 multipoint games and eight games where he registered two assists... Ranked fifth on the Leafs in power play points (12)... Posted a season-high in ice time on Feb. 3 vs. FLA... Tied a career high in shots (7) on Dec. 28 vs. NYR.

### **CAREER HIGHLIGHTS**

2018-19: Established new career-highs in assists (45) and points (59) while matching his career-high in goals (14)... Ranked seventh among all NHL defencemen in assists and goals... Ranked third on Colorado in TOI/GP (21:47)... Set new Colorado records for career points (276 on Jan. 4 vs. NYR), career assists (208 on Dec. 29 vs. CHI) and career goals (73 on Mar. 27 vs. VGK) by a defenceman... Collected his 300th NHL point with a goal on Mar. 21 at DAL... Recorded his 200th career NHL assist on Nov. 11 at EDM...CAREER HIGHLIGHTS: Led all Colorado defencemen in goals, assists and points in 2014-15, 2015-16, 2016-17, 2017-18... Led Colorado defencemen in goals and ranked second in assists (25) and points (38) in 2013-14... Ranked second on Colorado in TOI/GP in 2014-15 and 2017-18.. Led Colorado in TOI/GP (23:18) in 2016-17... Led all NHL defencemen with seven power-play goals in 2017-18... Played in his 100th NHL game on Apr. 1, 2014 at CBJ..Played in his 200th NHL game on Nov. 14, 2017 at MTL...Played in his 300th NHL game on Dec. 31, 2016 vs. NYR. Played in his 400th NHL game on Mar. 26, 2017 at VGK..Recorded his 100th NHL point with a goal on Mar. 28, 2015 vs. BUF... Recorded his 200th NHL point with an assist on Oct. 28, 2017 vs. CHI... Recorded his 100th career NHL assist on Jan. 22, 2016 vs. STL... Selected to represent Lake Erie at the 2012 AHL All-Star Game...AMATEUR HIGHLIGHTS... Named to the CHL Second All-Star Team in 2009-10... Named to the WHL (West) First All-Star Team in 2009-10 and 2010-11... Honoured with the Bill Hunter Memorial Trophy as the WHL's defenceman of the year in 2009-10... Led all WHL defenceman in assists (53) and points (72) in 2009-10... Led all WHL rookie defenceman in points with (43) with Kelowna in 2007-08... INTERNATIONAL HIGHLIGHTS... Played for Canada at the 2017 (silver) and 2015 (gold) IIHF World Championships... Won a silver medal with Canada at the 2011 IIHF World Junior Championship... Played for Team Pacific at the World Under-17 Hockey Challenge in 2008.

# SHOOTOUTS/ PENALTY SHOTS

		2019-2		CAREER				
NAME	G	A	%	G	A	%		
Shootouts	0	0	n/a	1	4	25.0		
Penalty Shots	0	0	n/a	0	0	n/a		

# **OILER FIRSTS**

FIRSTS	DATE	GAME	
First GP:	-	- A	
First Assist:	-	- ///	
First Goal:	-	1 1 1 1 1 1 1 X X	-
First Gnal details.	_		

### **NHL FIRSTS**

FIRSTS	DATE	GAME				
First GP:	2/7/2012	COL	5	VS.	CHI	2
First Assist:	2/14/2013	COL	4	VS.	MIN	3
First Goal:	2/18/2013	COL	6	VS.	NSH	5
First Goal details:	vs. Chris Ma	ason, at	9:3	0 of p	eriod	1

MOSTS	MOST RECE	NTLY						
CATEGORIES	MOST	DATE	TEA	GF		OPP	GA	DETAILS
Goals	2 (6X)	3/17/2019	COL		VS.	NJD		
Assists	4 (2X)	1/19/2019	COL		VS.	LAK		
Points	5	2/20/2018	COL		@	VAN		1G, 4A
Shots on goal	8 (2X)	2/20/2018	COL		VS.	TOR		
Penalty minutes	6	12/9/2017	COL		VS.	FLA		
Hat tricks	0	-	-	-	-	-	-	-
Multi-point games	69	2/29/2020	TOR		VS.	VAN		2A

STREAKS		MOST RECENTLY							
LONGEST PERSONAL	STREAKS	START	TO	END	DETAILS				
Goals	3	3/17/2019	T0	3/23/2019	4G				
Assists	6	11/9/2018	T0	11/21/2018	6A				
Points	11	2/28/2018	T0	3/20/2018	6G, 9A				

CATEGORY CARE	ER HIGH	SEASON	CATEGORY CAREE	R HIGH	SEASON
Games played	80	2014-15	Game-winning goals	5 (2X)	2015-16
Goals	14 (2X)	2018-19	Overtime goals	3	2013-14
Assists	45	2018-19	Shots on net	218	2018-19
Points	59	2014-15	Hits	80	2014-15
Penalty minutes	36	2018-19	Blocked shots	93	2018-19
Plus-minus	+17	2013-14	Takeaways	40	2014-15
Power play goals	7	2017-18	Faceoffs		
Power play points	30	2017-18	Faceoff wins		
Shorthanded goal	s 1	2015-16			
Shorthanded poin	ts 2	2015-16			



DEAR (	AKEEK SIAI	1131163												
				RE	GULAR S	EASON					PLAY	OFFS		
SEASON	TEAM	LEAGUE	GP	G	Α	PTS	PIM	+/-	GP	G	Α	PTS	PIM	+/-
2012-13	Seattle	WHL	1	0	0	0	0	0	-	-	-	-	-	-
2013-14	Seattle	WHL	58	6	13	19	18	1	9	2	2	4	6	0
2014-15	CAN U18	HLINKA	5	1	1	2	2	7	Won g	old me	dal			
2014-15	Seattle	WHL	69	13	25	38	23	1	6	1	2	3	0	-8
2014-15	CAN U18	WU18	7	0	3	3	6	7	Won b	ronze i	nedal			
2015-16	Seattle	WHL	69	19	46	65	33	14	18	8	14	22	8	11
2016-17	Seattle	WHL	67	28	42	70	21	34	17	6	20	26	12	11
2016-17	Seattle	Mem Cup	3	0	0	0	2	-4	Finish	ed fou	rth ove	rall		
2017-18	EDMONTON	NHL	18	1	3	4	10	-11	-	-	-	-	-	-
2017-18	Bakersfield	AHL	37	6	12	18	12	-8	-	-	-	-	-	-
2018-19	Bakersfield	AHL	52	6	25	31	34	14	8	2	2	4	4	0
2019-20	EDMONTON	NHL	71	5	16	21	33	-4	4	0	0	0	0	-4
	NHL TOTALS		89	6	19	25	43	-15	4	0	0	0	0	-4
	AHL TOTALS		89	12	37	49	46	6	8	2	2	4	4	0

# ETHAN BEAR | D

SHOOTS: Right HEIGHT: 5'11" WEIGHT: 190 lbs

DOB: June 26, 1997 BIRTHPLACE: Regina, SK HOMETOWN: Ochapowace, SK

BECAME AN OILER: Oilers fifth round selection, 124th overall, in the 2015 NHL Draft

**CONTRACT STATUS:** Signed through 2021-22

NHL INFO: Oilers fifth round selection, 124th overall, in the 2015 NHL Draft

@Bear25E

ebear25



His second NHL season, but first full season with Edmonton... Appeared in a career high 71 games in his first full season with the Oilers... Recorded career highs in points (21), assists (16) and goals (5)... Ranked third on the team in blocked shots (106)... Ranked fourth on the team in takeaways (44), first among defenceman... Ranked third among Oilers defencemen in total shorthanded time-on-ice, helping the team rank second league-wide in penalty-killing efficiency... Recorded a careerhigh in ice time (27:40) on Mar. 11 vs. WPG... Had five multipoint games... Recorded assists (2A) in back-to-back games on Feb. 19-21... Scored his fifth goal on Feb. 6 vs. SJS... Posted assists (2A) in back-to-back games on Jan. 4-6... Recorded assists (2A) in back-to-back games on Dec. 20-21... Registered assists (2A) in back-to-back games on Nov. 10-12... Recorded goals (2G) in back-to-back games on Oct. 16-18... Posted his first point (1A) of the season on Oct. 12 @ NYR... POST-SEASON: Averaged 22:37 in ice-time per game in his first NHL postseason, fourth highest on the team. Signed a two-year contract extension on Dec. 28,2020.

### CAREER HIGHLIGHTS

2018-19: His second professional season... Ranked second in defenceman scoring with Bakersfield (AHL) in 2018-19, despite missing 16 games to injury... Scored 11 points (2G, 9A) in his last 12 regular season games... Finished with a +14 plus-minus rating, a 22 increase from his rookie season... Added four points (2G, 2A) in eight playoff games... 2017-18: Recorded his first NHL goal and first multiple-point game (1G, 1A) on Mar. 25 vs. ANA... Had 20+ minutes in ice-time in six games while with the Oilers... Had a career and season high 21:59 in ice-time on Mar. 13 @ CGY... Had a season-high four shots on net on Mar. 22 vs. OTT... Registered his first NHL point, an assist, on Mar. 8 vs. NYI ... Bear became the first Oiler to wear jersey number #74... Made his NHL debut with the Oilers on Mar. 1 vs. NSH... Recalled from Bakersfield (AHL) on Feb. 27. MINOR PROFESSIONAL: His first professional season, split between Bakersfield (AHL) and Edmonton (NHL)... Finished as Bakersfield's top scoring defencemen in his rookie professional season, posting 18 points (6G, 12A) in 37 games. AMATEUR: Played four full seasons with the WHL's Seattle Thunderbirds, from 2013-17, helping Seattle win the 2017 WHL Championship and qualify for the Memorial Cup tournament... Awarded the Bill Hunter Trophy as WHL Defenceman of the Year in 2016-17, ranking third among WHL defencemen with 70 points (28G, 42A)... Seattle's second round selection, 25th overall in the 2012 WHL Bantam Draft... Played for the Yorkton Midget AAA Harvest in 2012-13, earning first all-star team honours in the Saskatchewan Midget Hockey League. INTERNATIONAL: Played for Canada's National Under-18 program twice, winning gold at the 2014 Hlinka Memorial, now called the Hlinka Gretzky Cup, and a bronze medal at the 2015 World U18 Men's Championship... NOTES: A First Nations athlete and a member of the Cree Nation ... Was honoured and acknowledged for his hockey success at the Assembly of First Nations' annual general meeting in July, 2017 ... Started an annual hockey school, the Ethan Bear Hockey Skills Camp, in his hometown of Ochapowace in July, 2017.

SHOOTO				
3110010	JU I 3/	I LIME	. 1 1 3	IIUIO

		2019-2		CA	CAREER	
NAME	G	A	%	G	A	%
Shootouts	0	0	n/a	0	0	n/a
Penalty Shots	0	0	n/a	0	0	n/a

### **OILER FIRSTS**

FIRSTS	DATE	GAME					
First GP:	3/1/18	EDM	2	VS.	NSH	4	14:42 TOI
First Assist:	3/8/18	EDM	2	VS.	NYI	1	(S0) 1A, GM4
First Goal:	3/25/18	EDM	4	VS.	ANA	5	(OT)
First Goal details:	vs. John Gi	ibson @ :	12:4	2 of	period	3	

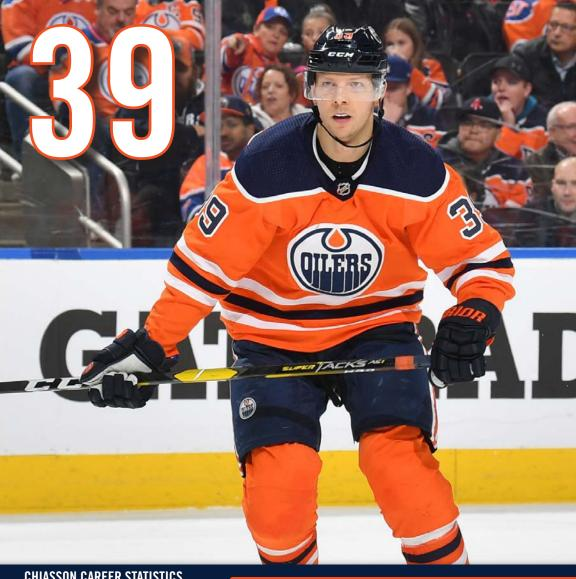
### **NHL FIRSTS**

FIRSTS	DATE	GAME					
First GP:	3/1/18	EDM	2	VS.	NSH	4	14:42 TOI
First Assist:	3/8/18	EDM	2	VS.	NYI	1	(S0) 1A, GM4
First Goal:	3/25/18	EDM	4	VS.	ANA	5	(OT)
First Goal details:	vs. John Gi	bson @ 1	2:4	2 of <sub>I</sub>	period	3	

MOSTS	MOST RECENTLY							
CATEGORIES	MOST	DATE	TEA	GF		OPP	GA	DETAILS
Goals	1 (6X)	2/6/2020	EDM	3	VS.	SJS	6	1G
Assists	1 (19X)	3/2/2020	EDM	8	at	NAS	3	1A
Points	2 (1X)	3/25/2018	EDM	4	VS.	ANA	5	(OT)/ 1G, 1A
Shots on goal	5 (2X)	2/25/2020	EDM	3	@	ANA	4	(OT)
Penalty minutes	5	2/1/2020	EDM	8	at	CGY	3	1A
Hat tricks	0							
Multi-point game	s 1	3/25/2018	EDM	4	VS.	ANA	5	(OT)/ 1G, 1A

STREAKS		MOST RECE			
<b>LONGEST PERS</b>	ONAL STREAKS	START	TO	END	DETAILS
Goals	2	10/16/2019	0T 6	10/18/2019	2G
Assists	2 (4X)	2/19/2020	T0	2/21/2020	2A
Points	2 (6X)	2/19/2020	T0	2/21/2020	2A

CATEGORY CARE	ER HIGH	SEASON	CATEGORY CAREER I	HIGH	SEASON
Games played	71	2019-20	Shorthanded points	-	-
Goals	5	2019-20	Game-winning goals	1	2019-20
Assists	16	2019-20	Overtime goals	-	-
Points	21	2019-20	Shots on net	99	2019-20
Penalty minutes	33	2019-20	Hits	59	2019-20
Plus-minus	-4	2019-20	Blocked shots	106	2019-20
Multi-point games	1	2017-18	Takeaways	44	2019-20
Power play goals	1 (2X)	2019-20	Faceoffs	-	-
Power play points	2 (2X)	2019-20	Faceoff wins	-	-
Shorthanded goals	-	-			



CHIAS	OUN CAREER	STALISTICS												
				RE	<b>GULAR S</b>	EASON					PLAY	OFFS		
SEASON	TEAM	LEAGUE	GP	G	Α	PTS	PIM	+/-	GP	G	Α	PTS	PIM	+/-
2008-09	Des Moines	USHL	56	17	33	50	101	-9	-	-	-	-	-	-
2009-10	Boston Univ.	H-EAST	35	7	12	19	44	6	-	-	-	-	-	-
2010-11	Boston Univ.	H-EAST	35	14	20	34	75	-4	-	-	-	-	-	-
2011-12	Boston Univ.	H-EAST	38	15	31	46	67	15	-	-	-	-	-	-
2011-12	Texas	AHL	9	1	4	5	9	-4	-	-	-	-	-	-
2012-13	DALLAS	NHL	9	1	4	5	9	-4	-	-	-	-	-	-
2012-13	Texas	AHL	57	13	22	35	43	3	7	2	1	3	4	-6
2013-14	DALLAS	NHL	79	13	22	35	38	-21	6	1	1	2	2	-7
2014-15	OTTAWA	NHL	76	11	15	26	67	-5	4	0	0	0	0	-3
2015-16	OTTAWA	NHL	77	8	6	14	45	2	-	-	-	-	-	-
2016-17	CALGARY	NHL	81	12	12	24	46	-6	4	0	0	0	2	-1
2017-18	WASHINGTON	NHL	61	9	9	18	26	1	16	1	1	2	4	0
2018-19	EDMONTON	NHL	73	22	16	38	32	-1	-	-	-	-	-	-
2019-20	EDMONTON	NHL	65	11	13	24	42	-3	4	1	1	2	0	1
	NHL TOTALS		519	92	94	186	296	-30	34	3	3	6	8	-10
	NHL TOTALS - ED	MONTON	73	22	16	38	32	-1	4	1	1	2	0	1
	AHL TOTALS		66	14	26	40	52	-1	-	-	-	-	-	-

# **ALEX CHIASSON | RW**

SHOOTS: Right HEIGHT: 6'3" WEIGHT: 210 lbs

DOB: October 1, 1990 BIRTHPLACE: Montreal, QC HOMETOWN: Saint-Augustin-de-Desmaures, QC

BECAME AN OILER: Signed as a free agent by the Oilers on Oct. 2, 2018

**CONTRACT STATUS: Signed through 2020-21** 

NHL INFO: Dallas' second round selection, 38th overall, in the 2009 NHL Draft



### 2019-20 HIGHLIGHTS

His eightth NHL season, and second with Edmonton... Scored for the second straight game on Mar. 9 vs. VGK, accumulating three points (2G, 1A) in two games... Registered his fifth multi-point (1G, 1A) game on Mar. 7 vs. CBJ... Posted a season high in ice time (18:01) on Feb. 19 vs. BOS...Scored his ninth goal on Mar. 3 @ DAL... Recorded his eighth goal on Feb. 8 vs. NSH... Played his 500th NHL game on Feb. 1 @ CGY... Scored for the second straight game on Jan. 9 @ MTL... Posted his fourth multi-point (1G, 1A) game on Jan. 6 @ TOR... Scored his seventh goal on Jan. 29 vs. CGY... Registered his third multi-point (1G, 1A) game on Dec. 6 vs. LAK... Posted his second multi-point (2A) game of the season on Dec. 1 @ VAN... Recorded his first goal and multi-point (1G, 1A) game of the season on Nov. 8 vs. NJD.... POST-SEASON: Had two points (1G, 1A) in the Oilers 6-3 win over Chicago in Game #2 of the Qualifying Round on Aug. 3, 2020.

### **CAREER HIGHLIGHTS**

2018-19: Signed a two-year contract with the Oilers on July 1, 2019... Scored a career-best 22 goals, reaching 20+ goals for the first time in his career... Averaged 16:58 in ice-time, the highest season average of his career... Also set career bests with eight power play goals and 15 power play points... Set a career-high with 31 blocked shots... Tied for third on the team with five power play goals... Had two three-game goal scoring streaks (Dec. 13-16, Oct. 30-Nov.3), giving his him three such streaks in his career.. Had five multiple-point games, giving him 17 in his career.. Set a new career best for goals in a season, setting a new best when he scored his 14th goal on Dec. 14 vs. PHI (Scored 13 in 2013-14 with Dallas)... Had a career-high eight shots on net on Feb. 15 @ CAR... Scored twice in his second game as an Oiler, on Oct. 23 vs. PIT... Appeared in his first game as an Oiler on Oct. 20 vs. NSH... Attended the Oilers training game as an one on oct. 20 s. Nsn... Attended the other stammars camp on a Professional Tryout (PTO), signing a one-year contract on oct. 3, 2018... 2017-18. His first season with Washington... Helped Washington capture its first Stanley Cup, appearing in 16 playoff games... Led Washington with three shorthanded points... Had three points (1G, 2A) vs. NYI on Mar. 16, including a power-play goal... Had two goals, including the game-winning goal while shorthanded, @ BOS on Dec. 14... Signed with Washington as an unrestricted free agent on Oct. 4, 2017 after attending camp on a professional tryout agent on Oct. 4, 2017 after attending camp on a professional rybore (PTO). 2016-17: Came within one goal of his season-best with 12 goals with Calgary... Recorded his 100th career point on Mar. 13 vs. PIT, an assist on Deryk Engelland goal... Played in his 300th career NHL game on Feb. 24 @ FLA... Scored in his Flames debut on Oct. 12 @ EDM, the opening night of Rogers Place... Acquired by Calgary from Ottawa on Jun. 27, 2016 in exchange for Patrick Sieloff. 2015-16: His second season with Ottawa, posting 14 points (8G, 6A), 45 penalty minutes and a +2 plus-minus rating in 77 games... Appeared in his 200th career NHL game on Dec. 30 vs. NJD. **2014-15:** Appeared in 67 games for Ottawa, posting 26 points (116, 15A)... Acquired by Ottawa from Dallas on Jul. 1, 2014 along with Alex Guptill, Nick Paul and a second round draft pick in exchange for Jason Spezza and Ludwig Karlsson. 2013-14: His first full NHL season, posting 35 points (136, 22A), 38 penalty minutes and a -21 plus-minus rating 170 cares. in 79 games... Led all Dallas rookies in scoring... Became the first NHL rookie since 1992-93 to score nine goals in his first 10 games in the league. 2012-13: Scored six goals in his first six NHL games, become the first player in Dallas franchise history to do so... Made his NHL debut on Apr. 3, 2013 vs. ANA. MINOR PROFESSIONAL: Played parts of two seasons with the AHL's Texas Stars. AMATEUR: Played at Boston University (Hockey East) from 2009 through 2012... Named to the Hockey East All-Tournament Team in 2012... Led his team in scoring in his final two seasons (2010-11, 2011-12)... Played with the USHL's Des Moines Buccaneers in 2008-09, where he was coached former NHLer JP Parise, father of current NHLer Zach Parise... Named to both the USHL All-Rookie and All-Star Team... Des Moines' second round selection, 14th overall, in the 2008 USHL best winners account found section, 14th overall, in the 2000 of the Erry Draft. OTHER: Now fluently bilingual, he spoke very little english when he enrolled at Northwood School in Lake Placid, New York for the 2007-08 season.

SHOOTO				
3110010	013/	1 611/0	JIIUI	r

			CAREER			
NAME	G	A	%	G	A	%
Shootouts	0	0	0.0	2	9	22.2
Penalty Shots	0	0	0.0	0	1	0.0

### **OILER FIRSTS**

FIRSTS	DATE	GAME					
First GP:	10/20/18	EDM	0	VS.	NSH	3	T0I 7:28
First Assist:	11/13/18	EDM	6	VS.	MTL	2	1A
First Goal:	10/23/18	EDM	5	VS.	PIT	6	(OT)/2G
First Goal details:	vs Matt Mi	ırrav @	3.10	of n	eriod 2	)	

### NHL FIRSTS

Hat tricks

Multi-point games

FIRSTS	DATE	GAME					
First GP:	4/03/13	DAL	2	@	ANA	5	13:38 TOI
First Assist:	4/09/13	DAL	5	VS.	LAK	1	1A
First Goal:	4/05/13	DAL	3	VS.	ANA	1	1G
First Gnal details	vs Viktor F	asth @ 1	9.1	2 of r	nerind	1	

MOSTS		MOST REC	ENTLY					
CATEGORIES	MOST	DATE	TEA	GF		OPP	GA	DETAILS
Goals	2 (6X)	11/25/18	EDM	2	@	LAK	5	2G
Assists	3 (1X)	4/1/14	DAL	5	@	WSH	0	3A
Points	3 (3X)	3/16/18	WSH	6	VS.	NYI	3	1G, 2A
Shots on goal	8	2/15/19	EDM	1	@	CAR	3	
Penalty minutes	17 (1X)	12/6/14	0TT	2	@	PIT	3	

STREAKS		MOST RECENTLY									
<b>LONGEST PERS</b>	ONAL STREAKS	START	TO	END	DETAILS						
Goals	3 (1X)	10/3/13	T0	10/13/13	3G						
Assists	2 (4X)	3/24/18	T0	3/26/18	2A						
Points	5 (2X)	10/25/14	T0	11/1/14	2G, 3A						

EDM

3/7/2020

4 vs.

CBJ

1G, 1A

#### CAREER HIGHS (ONE SEASON)

0

22

CATEGORY CAREE	R HIGH	SEASON	CATEGORY CAREE	RHIGH	SEASON
Games played	81	2016-17	Shorthanded points	3	2017-18
Goals	22	2018-19	Game-winning goals	4	2013-14
Assists	22	2013-14	Overtime goals	1	2019-20
Points	38	2018-19	Shots on net	144	2013-14
Penalty minutes	67	2014-15	Hits	103	2015-16
Plus-minus	+3	2012-13	Blocked shots	31	2018-19
Multi-point games 5	(3X)	2019-20	Takeaways	32	2016-17
Power play goals	8	2018-19	Faceoffs	132	2013-14
Power play points	15	2018-19	Faceoff wins	64	2013-14
Shorthanded goals	(4X)	2018-19			



DRAISA	AITL CAREER	STATISTICS									_			Α
				RE	<b>GULAR S</b>	EASON					PLAY	OFFS		
SEASON	TEAM	LEAGUE	GP	G	Α	PTS	PIM	+/-	GP	G	Α	PTS	PIM	+/-
2011-12	Germany U18	WU18	6	2	5	7	2	0	Finisl	ned sixt	h overa	II		
2012-13	Prince Albert	WHL	64	21	37	58	22	22	4	0	4	4	0	-4
2012-13	Germany U18	WU18	5	1	6	7	4	2	Finisl	ned nint	h overa	all		
2012-13	Germany U20	WJC	6	2	4	6	2	-9	Finisl	ned eigh	nth ove	rall		
2013-14	Prince Albert	WHL	64	38	67	105	24	7	5	1	4	5	4	2
2013-14	Germany U20	WJC	6	2	4	6	52	-1	Finisl	ned nint	h over	all		
2013-14	Germany	WHC	7	1	3	4	0	-3	Finisl	ned 14t	n overa	II		
2014-15	EDMONTON	NHL	37	2	7	9	4	-17	-	-	-	-	-	-
2014-15	Kelowna	WHL	32	19	34	53	25	14	19	10	18	28	12	17
2014-15	Kelowna	Mem Cup	5	4	3	7	12	-1	Finisl	ned sec	ond ove	erall		
2015-16	EDMONTON	NHL	72	19	32	51	20	-2	-	-	-	-	-	-
2015-16	Bakersfield	AHL	6	1	1	2	4	-5	-	-	-	-	-	-
2015-16	Germany	WHC	8	1	3	4	4	-2	Finisl	ned sev	enth ov	erall		
2016-17	Team Europe	WCH	6	2	0	2	0	2	Finisl	ned sec	ond ove	erall		
2016-17	Germany	OGQ	3	2	3	5	0	2	Finisl	ned first	overal			
2016-17	EDMONTON	NHL	82	29	48	77	20	7	13	6	10	16	19	8
2016-17	Germany	WHC	3	0	2	2	2	0	Finisl	ned eigh	nth ove	rall		
2017-18	EDMONTON	NHL	78	25	45	70	30	-7	-	-	-	-	-	-
2017-18	Germany	WHC	7	2	7	9	16	2	Finisl	ned 11t	n overa	II		
2018-19	EDMONTON	NHL	82	50	55	105	52	2	-	-	-	-	-	-
2018-19	Germany	WHC	8	5	3	8	0	-1	Finisl	ned sixt	h overa	II		
2019-20	EDMONTON		71	43	67	110	18	-7	4	3	3	6	0	1
	NHL TOTALS		422	168	254	422	144	-24	17	9	13	22	19	9
	AHL TOTALS		6	1	1	2	4	-5	-	-	-	-	-	-

# LEON DRAISAITL | C

SHOOTS: Left HEIGHT: 6'2" WEIGHT: 208 lbs

DOB: October 27, 1995 BIRTHPLACE: Cologne, GER HOMETOWN: Cologne, GER

BECAME AN OILER: Edmonton's first round selection, third overall, in the 2014 NHL Draft

**CONTRACT STATUS:** Signed through 2024-25

NHL INFO: Edmonton's first round selection, third overall, in the 2014 NHL Draft



Drat 29



His sixth NHL season, all with Edmonton... His first season as an alternate captain wiht the Oilers... Captured the Hart Trophy, the Ted Lindsay Award and the Art Ross Trophy... Led the NHL in scoring, with a career high 110 points and 67 assists... Led the NHL in power play points (44), and tied for most game winning goals (10)... Led all NHL forwards in T0I (22:37) and total ice time (1605:24)... Ranked second in the NHL in even strength points (66) and power play goals (16)... Posted 33 multi-point games, most in the NHL... Had eight 3-point games, three 4-point games and two career high 5-point games... Had 3-point gaines, time 4-point gaines and two cater ingit 3-point gaines... had ten multi-goal games, tied for second in the NHL with Auston Matthews (TOR), behind only Alex Ovechkin (13)... Led the team with a career-high 10 gamewinning goals... Registered at least one point in 56 of his 71 games... Mamed one of the NHL Three Stars of the Month in February, January and October... Named NHL First Star of the Month for February... Posted four goals for the first time in his career and second 5-point game of the season on Mar. 2 @ NSH... Recorded 8 points (66, 20) voer two games (feb. 29 vs. WPG 3 9TS/Mar. 2 @ NSH. - 5PTS)... Reached 400 points on Feb. 11 vs. CHI... Played in his second NHL All-Star Game on Jan. 25 in St. Louis... Played his 400th NHL game on Jan. 18 vs. ARL.. Recorded his first career 5-point (5A) game on Nov. 14 vs. COL... Posted his 200th career assists on Oct. 30 @ CBJ... POST-SEASON: Had six points (3G, 3A) in four Qualifying Round games vs. Chicago.

CAREER HIGHLIGHTS 2018-19: Set career highs with 50 goals, 55 assists and 105 points... Finished fourth in the NHL scoring race, and second in goal scoring... His 105 points rourn in the NNL scoring race, and second in goal scoring... His LUS points represent the greatest NHL season by a German player all-time, and he now ranks fourth all-time in NHL scoring among German-trained players... Recorded the sixteenth 50-goal season in Oilers history, becoming only the fifth Oiler all time to score 50+ goals... Had 32 multiple-point games, a new career best, tied for third most in the NHL... One of only four Oilers to appear in all 82 coulds accome agree to the science of the score of the score scor regular season games... Finished the season with a 21.6 shooting percentage (50G, 231S0G), the highest percentage in the NHL among players with at least 100 shots on net... Set a personal best with points in 14 consecutive games (10G, 13A, 23 PTS) from Feb. 13-Mar. 11... Has set new career bests in goals and points... Had his first career regular season hat trick on Mar. 26 vs. LÄK... Played in his first NHL All-Star Game in 2019, after being voted in with the 'Last Man In' vote... Won the Enterprise NHL Premier Passer at the 2019 SAP NHL All-Star Skills... Scored his 100th NHL goal on Jan. 20 vs. CAR... Had goals/ points oran annual goal on Jan. 20 vs. CARL. Had goals? points in five consecutive games, posting nine points (66-438–99TS), from Dec. 22- Jan. 2, a personal best for goals in consecutive games... Had four consecutive guident games (Dec. 27-Jan. 2), posting eight points (56, 3A)... 2011-18. Led the Oilers with 672 faceoff wins, and a 56.1 winning percentage, a careerhigh... Had 18 multiple-point games, including one four-point night, a career high, on Mar. 20 at CAR... Also posted four three-point nights, along with 13 two-point games... Ranked second on the team and ninth in the NHL, with 78 takeaways... Posted his 200th point during a four-point game on Mar. 20 at CAR... Tied a team best plus-minus rating of +4 vs. CAR on Mar. 20... Posted his 100th career NHL assist on Dec. 9 @ MTL, in his 216th NHL game... Reached a season-high 25:33 in ice-time on Jan. 25 @ CGY... Had a season-high five shots on net in eight games... Scored his fourth career overtime game-winning goal on Nov. 9 @ NJD... Played in his 200th career NHL game on Nov. 5 vs. DET... Returned to Oilers lineup on Oct. 24 @ PIT, after missing four games due to an upper body injury he sustained on Oct. 9 vs. WPG. 2016-17: Signed an eight-year contract extension on Aug. 16, 2017... Posted career highs with 77 points, including 29 goals and 48 assists, and 20 penalty minutes... Ranked second in team scoring, and eighth in NHL scoring... Had 18 multiple point games... Had an 11-game scoring streak from Mar. 14-Apr. 4 (5G, 14A, 19PTS)... Led the team with three overtime goals. PLAYOFFS: Led the Oilers in playoff scoring, with 16 points (6G, 10A), ranking third in the NHL after the conference semi-finals... On May 7 vs. ANA, he became the first Oiler to post a five-point game (3G, 2A) in the playoffs since Jari Kurri on May 18, 1990 in BOS. trick on May 7 vs. ANA, he posted the first Oiler hat trick since Bill Guerin (Apr. 18, 2000)... Set a new record for most points in a season by an NHL player from Germany, surpassing the previous record of 59 points, set by Marco Sturm in 2005-06. AMATEUR: Played three seasons in the WHL, two seasons with Prince Albert and one with Kelowna... Won the 2015 WHL Championship with Kelowna, reaching the Memorial Cup final game, Iosing to Oshawa in OT... Named Most Valuable Player at the 2015 Memorial Cup... Prince Albert's first round selection, second overall, in the 2012 CHL Import Draft. INTERNATIONAL Played for Germany at five World Championships (2014, 2016, 2017, 2018, 2019)... The youngest player on Team Europe at the 2016 World Cup of Hockey, reaching the final ... Represented Germany at the World Junior Hockey Championships twice (2013, 2014)... An alternate captain with Germany at the 2014 World Junior Hockey Championship in Malmo, Sweden... Represented Germany at the 1-18 World Junior Hockey Championship twice (2012, 2013) and the 2012 U-17 World Junior Hockey Championship. NOTES: Father Peter coaches the Cologne Sharks of the Deutsche Eishockey Liga (DEL)... He played hockey professionally and represented Germany at the 1988, 1992 and 1998 Winter Olympics.

### SHOOTOUTS/ PENALTY SHOTS

			CAREER				
NAME	G	A	%	G	A	%	
Shootouts	3	6	50.0	10	19	52.6	
Penalty Shots	0	0	n/a	1	1	100.0	

### **OILER FIRSTS**

FIRSTS	DATE	GAME						
First GP:	10/9/14	EDM	2	VS.	CGY	5		14:47 TOI
First Assist:	10/15/14	EDM	4	@	ARI	7		1A, GM4
First Goal:	10/24/14	EDM	6	VS.	CAR	3		1G, GM8
First Gnal details.	ve Anton K	hudohin	0	12.55	of no	rind ?	2	

### NHL FIRSTS

FIRSTS	DATE	GAME					
First GP:	10/9/14	EDM	2	VS.	CGY	5	14:47 TOI
First Assist:	10/15/14	EDM	4	@	ARI	7	1A, GM4
First Goal:	10/24/14	EDM	6	VS.	CAR	3	1G, GM8
First Goal details:	vs. Anton K	hudobin	@ :	12:55	of per	riod	3

MOSTS		MOST REC	ENTLY					
CATEGORIES	MOST	DATE	TEA	GF		OPP	GA	DETAILS
Goals	4	3/2/20	EDM	8	at	NAS	3	4G, 1A
Assists	5	11/14/19	EDM	6	VS.	COL	2	5A
Points	5 (2X)	3/2/20	EDM	8	at	NAS	3	4G, 1A
Shots on goal	8 (2X)	12/18/19	EDM	1	at	STL	2	1A
Penalty minutes	6 (2X)	11/17/18	EDM	2	@	CGY	4	
Hat tricks	2	3/2/20	EDM	8	at	NAS	3	4G, 1A
Multi-point games	111	3/5/20	EDM	3	at	CHI	4	2A

STREAKS		MOST RECE	NTLY		
LONGEST PERSONAL S	TREAKS	START	TO	END	DETAILS
Goals	5	10/24/2020	T0	11/2/2019	7G, 3A
Assists	8	1/2/2020	T0	1/29/2020	4G, 11A
Points	14	2/13/2019	T0	3/11/2019	9G, 13A

CATEGORY CAREE	R HIGH	SEASON	CATEGORY CAREER HI	IGH	SEASON
Games played	82 (2X)	2018-19	Shorthanded points	4	2017-18
Goals	50	2018-19	Game-winning goals	10	2019-20
Assists	67	2019-20	Overtime goals 3	(2X)	2018-19
Points	110	2019-20	Shots on net	231	2018-19
Penalty minutes	52	2018-19	Hits	57	2018-19
Plus-minus	+7	2016-17	Blocked shots	36	2016-17
Multi-point games	33	2019-20	Takeaways	78	2017-18
Power play goals	16 (2X)	2019-20	Faceoffs 1,	340	2018-19
Power play points	44	2019-20	Faceoff wins	677	2018-19
Shorthanded goals	3 (2X)	2018-19			



ENNIS	CAREER STA	TISTICS												
				RE	EGULAR S	EASON					PLAY	OFFS		
SEASON	TEAM	LEAGUE	GP	G	Α	PTS	PIM	+/-	GP	G	Α	PTS	PIM	+/-
2005-06	Medicine Hat	WHL	43	3	7	10	10	-1	7	0	0	0	0	0
2006-07	CAN U18	HG CUP	4	1	3	4	2	n/a	Won g	gold me	edal			
2006-07	Medicine Hat	WHL	71	26	24	50	30	1	22	8	4	12	8	1
2006-07	Medicine Hat	Mem Cup	4	2	2	4	4	0						
2007-08	Medicine Hat	WHL	70	43	48	91	42	11	5	0	4	4	6	-2
2008-09	Medicine Hat	WHL	61	43	42	85	21	11	11	8	11	19	10	-1
2008-09	CAN U20	WJHC	6	3	4	7	0	1	Won g	gold me	edal			
2009-10	BUFFALO	NHL	10	3	6	9	6	1	6	1	3	4	0	1
2009-10	Portland	AHL	69	23	42	65	12	-1	-	-	-	-	-	-
2010-11	BUFFALO	NHL	82	20	29	49	30	0	7	2	2	4	4	4
2011-12	BUFFALO	NHL	48	15	19	34	14	11	-	-	-	-	-	-
2012-13	SCL Tigers	NLA	9	3	5	8	0	-5	-	-	-	-	-	-
2012-13	BUFFALO	NHL	47	10	21	31	16	-14	-	-	-	-	-	-
2013-14	BUFFALO	NHL	80	21	22	43	42	-25	-	-	-	-	-	-
2014-15	BUFFALO	NHL	78	20	26	46	37	-19	-	-	-	-	-	-
2014-15	Canada	WHC	10	4	2	6	0	7	Won g	gold me	edal			
2015-16	BUFFALO	NHL	23	3	8	11	11	-9	- '	-	-	-	-	-
2016-17	BUFFALO	NHL	51	5	8	13	12	-10	-	-	-	-	-	-
2017-18	MINNESOTA	NHL	73	8	14	22	12	-1	1	0	0	0	0	-1
2018-19	TORONTO	NHL	51	12	6	18	2	-6	5	0	2	2	2	1
2019-20	OTTAWA	NHL	61	14	19	33	16	-5	-	-	-	-	-	-
2019-20	EDMONTON	NHL	9	2	2	4	4	-1	3	1	1	2	4	0
	NHL TOTALS		613	133	180	313	202	-78	22	4	8	12	10	5
	NHL TOTALS - ED	DMONTON	9	2	2	4	4	-1	3	1	1	2	4	0
	AHL TOTALS		69	23	42	65	12	-1	-	-	-	-	-	-

# TYLER ENNIS | LW/RW

SHOOTS: Left HEIGHT: 5'9" WEIGHT: 161 lbs

DOB: October 6, 1989 BIRTHPLACE: Edmonton, AB HOMETOWN: Edmonton, AB

BECAME AN OILER: Acquired in a trade with Ottawa on February 24, 2020

**CONTRACT STATUS: Signed through 2020-21** 

NHL INFO: Buffalo's first round selection, 26th overall, in the 2008 NHL Draft



### 2019-20 HIGHLIGHTS

His 11th NHL season, first with Edmonton... Posted seven multi-point games this season, includig one as an Oiler... Ranks 5th among Oilers forwards in goals (16)... Scored his 16th goal of the season on Mar. 11 vs. WPG... Played in his first game as an Oiler on Feb. 25 @ ANA, scoring his first goal as an Oiler and recording his seventh multi-point game of the season... Acquired in a trade from Ottawa on Feb. 24, in exchange for a fifth round pick in 2021... Registered his second 3-point game (26, 1A) of the season and second multi-goal game on Dec. 21 vs. PHL.. Posted a season high ice time (20:30) on Jan. 16 vs. VGK... Recorded his first 3-point game (1G, 2A) of the season on Dec. 4 @ EDM... Notched his first 2-goal game of the season on Oct. 24 vs. NYI.

### CAREER HIGHLIGHTS

2018-19: His first and only season with Toronto (NHL), ranking 10th on the club in goals (12)... Suffered a broken ankle in a 5-3 win vs. NYR on Dec. 22, returning to the lineup in a 2-0 loss at ARI on Feb. 16... Registered the first hat-trick of his NHL career in a 6-2 win at CGY on Mar. 4. 2017-18: His one and only season with Minnesota... Recorded a career high three game-winning goals to rank sixth on the team... Scored the 100th goal of his NHL career in a 6-3 win vs. MTL on Nov. 2... Acquired by Minnesota along with Marcus Foligno and a third-round pick in the 2018 NHL Draft (Jack McBain) in exchange for Marco Scandella, Jason Pominville and a fourth-round pick in the 2018 NHL Draft (Linus Lindstrand Cronholm) on June 30. 2016-17: His eighth season with Buffalo... Appeared in the 400th game of his NHL career on Feb. 28 vs. NSH (a 5-4 OT loss). **2015-16:** Limited to 23 games due to injury... Recorded at least one point in seven of nine games in which he appeared from Oct. 24 to Nov. 17 (2G, 6A). **2014-15**: Led Buffalo in goals (2O), points (46), power-play goals (six) and power-play points (17)... Ranked second among Buffalo skaters with 26 assists... Scored the lone shorthanded goal of his NHL career on Oct. 11 at CHI, a 6-2 loss... Played in the 300th game of his NHL career on Dec. 20 vs. COL... Recorded the 100th assist of his NHL career as part of a three-point effort (1G, 2A) vs. TOR on Nov. 15... Registered the 200th point of his NHL career with a goal at OTT on Mar. 6. . **2013-14**: Established new single season highs by way of recording 21 goals and 42 penalty minutes in his fifth season with Buffalo... Led Buffalo in goals and shots (210)... Tied for ninth among NHL players with five shootout tallies... Appeared in the 200th career NHL game on Oct. 26 at 18, a 3-2 loss... Named the NHL's First Star of the Week on Dec. 15 after recording five points (16, 4A) over three games... Established an NHL single-game high (since equaled) by way of recording nine shots on goal in Buffalo's 3-2 loss at OTT on Feb. 5. 2012-13: Tied for the Sabres' lead in assists (21) and power-play points (14)... Recorded the 100th point of his NHL career (an assist) on Feb 7 vs. MTL... Began the season with Langnau (NLA - Swiss-A) recording eight points (3G, 5A) in nine games. 2011-12: Ranked fifth among in team scoring with Buffalo with 34 points (15G, 19A), despite being being limited to 48 games due to injury... Led Buffalo with a +11 plus-minus rating... Appeared in the 100th game of his NHL career on Dec. 2 vs. DET. 2010-11: Appeared in all 82 regular-season games for Buffalo during his first full NHL season... Ranked seventh among NHL rookie skaters in goals (20) and was fourth in points (49). 2009-10: Made his NHL debut on Nov. 14 in a game which saw him record the first goal of his NHL career at PHI... Recorded at least one point in six of the 10 games in which he skated for Buffalo... Made his NHL post-season debut on Apr. 15 a 2-1 win vs. BOS and recorded his first NHL post-season point (an assist) in the team's following game (a 5-2 loss vs. BOS on Apr. 17). MINOR PROFESSIONAL: Made his professional debut skating primarily with Portland (AHL) ... Led all first year AHL skaters in scoring with 65 points (23 goals, 42 assists) in 2009-10... Was named the AHL's Dudley "Red" Garrett Memorial Award winner in 2009-10 as the league's Rookie of the Year ... Was named to the 2009-10 AHL All-Rookie Team ... Represented Portland at the 2010 AHL All-Star Game in Portland and was recognized at the game's MVP by way of recording three points (one goal, two assists) in Canada's 10-9 shootout win over PlanetUSA on Jan. 19, 2010. AMATEUR: Played with the WHL's Medicine Hat Tigers from 2005-09... Paced Medicine Hat in goals (43), points (85) and power-play points (33) in 2008-09... Named to the WHL's First All-Star Team in 2008-Named the WHL's Most Sportsmanlike Player in both 2008-09 and 2007-Recorded each of Medicine Hat's six goals to establish a new major junior single-game high on Feb, 27, 2009 vs. Prince Albert, a 6-2 win... Led the Tigers in post-season in 2009, scoring (8G, 11A). . . Led Medicine Hat (WHL) and ranked fourth in league scoring with 91 points (43G, 48A) in 2007-08... Was named to the WHL's First All-Star Team in 2007-08... Helped Medicine Hat capture the WHL Championship in 2007, reaching the Memorial Cup championship game, before losing to Vancouver. INTERNATIONAL: Represented Canada and helped the team capture the gold medal at the 2015 IIHF World Hockey Championship in the Czech Republic recording six points (four goals, two assists) in 10 games...
Won a gold medal with Canada at the 2009 World Junior Hockey Championship in Ottawa, recording seven points (three goals, four assists) in six games.

# SHOOTOUTS/ PENALTY SHOTS

		2019-20						
NAME	G	A	%	G	A	%		
Shootouts	0	0	n/a	15	45	.30		
Penalty Shots	0	0	n/a	0	0	n/a		

### **OILER FIRSTS**

FIRSTS	DATE	GAME					
First GP:	2/25/2020	EDM	3	@	ANA	4	1G, 1A (OT)
First Assist:	2/25/2020	EDM	3	@	ANA	4	1G, 1A (OT)
First Goal:	2/25/2020	EDM	3	@	ANA	4	1G, 1A (OT)
First Goal details.	ve John Gih	enn at	a.na	of no	arind 2		

### **NHL FIRSTS**

FIRSTS	DATE	GAME						
First GP:	11/14/2009	BUF	3	@	PHI	2		
First Assist:	3/27/2010	BUF	7	VS.	TBL	1		
First Goal:	11/14/2009	BUF	3	@	PHI	2		
First Goal details:	vs. Rav Eme	rv at 14	:50	of pe	riod 2			

MOSTS		MOST REC	ENTLY					
CATEGORIES	MOST	DATE	TEA	GF		OPP	GA	DETAILS
Goals	3	3/4/19	TOR	6	@	CGY	2	3G
Assists	3 (3X)	12/11/14	BUF	4	VS.	CGY	3	3A
Points	3 (11X)	3/4/19	TOR	6	@	CGY	2	3G
Shots on goal	7 (8X)	3/11/20	EDM	2	VS.	WPG	4	
Penalty minutes	12	3/25/14	BUF	0	@	MTL	2	
Hat tricks	1	3/4/19	TOR	6	@	CGY	2	3G
Multi-point games	63	2/25/20	EDM	3	@	ANA	4	1G, 1A

STREAKS		MOST RECE	NTLY		
LONGEST PERSO	DNAL STREAKS	START	TO	END	DETAILS
Goals	3 (2X)	2/3/2014	T0	3/3/2014	4G
Assists	4 (2X)	11/5/2015	T0	11/12/2015	4A
Points	4 (2X)	11/5/2015	T0	11/12/2015	4A

CATEGORY CAREE	R HIGH	SEASON	CATEGORY CAREE	R HIGH	SEASON
Games played	82	2010-11	Game-winning goal	s 3	2017-18
Goals	20 (2X)	2014-15	Overtime goals	-	-
Assists	29	2010-11	Shots on net	210 (2X)	2013-14
Points	49	2010-11	Hits	89	2013-14
Penalty minutes	42	2013-14	Blocked shots	53	2013-14
Plus-minus	11	2011-12	Takeaways	38	2013-14
Power play goals	6	2014-15	Faceoffs	625	2013-14
Power play points	17	2014-15	Faceoff wins	242	2013-14
Shorthanded goals	1	2014-15			
Shorthanded points	1	2014-15			



HAAS (	CAREER STATIS	STICS												
				RI	EGULAR S						PLAY	OFFS		
SEASON	TEAM	LEAGUE	GP	G	Α	PTS	PIM	+/-	GP	G	Α	PTS	PIM	+/-
2008-09	Biel-Bienne U20	SUI U20	15	10	33	43	20	n/a	7	0	7	7	8	n/a
2008-09	SUI U18	WU18	6	2	3	5	0	2		hed eig	hth ove	rall		
2009-10	Biel-Bienne U20	SUI U20	33	11	32	43	67	n/a	3	2	3	5	0	n/a
2009-10	EHC Biel-Bienne	NLA	14	2	1	3	6	n/a	7	1	0	1	2	n/a
2009-10	SUI U18	WU18	6	0	2	2	0	n/a	Finis	hed fiftl	n overa			
2010-11	Biel-Bienne U20	SUI U20	13	10	21	31	8	n/a	1	1	0	1	0	n/a
2010-11	EHC Biel-Bienne	NLA	29	0	0	0	4	-12	1	0	0	0	0	0
2010-11	HC Ajoie	NLB	1	0	0	0	0	n/a	-	-	-	-	-	-
2010-11	SUI U20	WJHC	6	0	0	0	0	0	Finis	hed fiftl	n overa			
2011-12	Biel-Bienne U20	SUI U20	1	0	1	1	2	n/a	-	-	-	-	-	-
2011-12	EHC Biel-Bienne	NLA	43	6	7	13	10	5	5	0	1	1	2	-5
2011-12	SUI U20	WJHC	6	3	0	3	2	1	Finis	Finished eighth overall				
2012-13	EHC Biel-Bienne	NLA	49	2	7	9	8	1	-	-	-	-	-	-
2013-14	EHC Biel-Bienne	NLA	29	4	2	6	12	-1	12	0	3	3	2	-3
2013-14	EHC Biel-Bienne	NLA Q	-	-	-	-	-	-	5	1	0	1	0	0
2014-15	EHC Biel-Bienne	NLA	49	8	16	24	20	3	7	1	2	3	4	-3 -3
2015-16	EHC Biel-Bienne	NLA	38	9	16	25	8	-5	12	3	2	5	8	-3
2015-16	Switzerland	WHC	3	0	0	0	2	0	Finis	hed 11t	h overa	all		
2016-17	EHC Biel-Bienne	NLA	44	11	22	33	4	2	1	0	0	0	0	-1
2016-17	Switzerland	WHC	8	2	1	3	0	5		hed sixt				
2017-18	SC Bern	NLA	47	15	26	41	18	2	11	2	6	8	2	-3
2017-18	Switzerland	OLY	4	0	1	1	0	-2	Finis	hed 10t	h overa	all		
2017-18	Switzerland	WHC	10	3	2	5	0	2		silver m				
2018-19	SC Bern	NLA	50	15	23	38	14	12	9	4	3	7	2	2
2018-19	Switzerland	WHC	8	1	2	3	2	-1	Finis	hed eig	hth ove	rall		
2019-20	EDMONTON	NHL	58	5	5	10	6	-1	1	0	0	0	0	0
	NHL TOTALS		58	5	5	10	6	-1	1	0	0	0	0	0
	NLA TOTALS		392	72	120	192	104	7	65	11	17	28	22	-16
	NLB TOTALS		1	0	0	0	0	0	-	-	-	-	-	-

# GAETAN HAAS | C

SHOOTS: Right HEIGHT: 6'0" WEIGHT: 179 lbs

DOB: January 31, 1992 BIRTHPLACE: Biel-Bienne, SUI HOMETOWN: Biel-Bienne, SUI

BECAME AN OILER: Signed by the Oilers to an entry-level contract as an undrafted free agent

on July 1,2019

**CONTRACT STATUS:** Signed through 2020-21

NHL INFO: Undrafted





His first NHL season... Signed a one year contract extension with the Oilers on Apr. 29, through the 2020-21... Ranked fifth in blocked shots (28) and sixth in hits (58) among Oilers forwards... Recorded his first career multi-point game (1G, 1A) and scored on his first career penalty shot against David Rittich on Feb. 1 @ CGY... Posted a season high in ice time (13:32) on Dec 12 @ MIN... Recorded a season high four shots on goal on Dec. 1 @ VAN... Scored his first NHL goal on Nov. 4 vs. ARI... Posted his first NHL point (assist) and posted a season high +2 rating on Oct. 5 vs. LAK... Played his first NHL game on Oct. 2 vs. VAN... POST-SEASON: Appeared in his first career post-season NHL game in Game # 4 of Qualifying Round on Aug. 7 vs. CHI.

### **CAREER HIGHLIGHTS**

EUROPE: Helped SC Bern capture the 2019 NLA Championship... Named to the NLA's All-Star Team in 2018 and 2019, as nominated by the media... Finished second in team scoring with SC Bern in 2018-19, with 38 points (15G, 23A) in 50 games... Has appeared in 392 games over 10 seasons in the NLA, the top professional league in Switzerland... Joined SC Bern in 2017-18, after eight seasons with EHC Biel-Bienne, where he was an alternate captain for his final three seasons there... AMATEUR: Played junior hockey in Biel-Bienne, helping the team to Elite Jr. B Championships in 2009 and 2008, before the team was promoted to top swiss junior league for 2009 through 2011... He split the 2009-10 and 2010-11 seasons between the NLA. Switzerland's top professional league, and the junior ranks... Posted 31 points (10G, 21A) in only 13 games with Biel-Bienne in the Junior A League in 2010-11. INTERNATIONAL: Has represented Switzerland internationally since he was 16 years old, including the 2018 Olympics, four world hockey championships, two world junior hockey championships and two world U18 hockey championships... Won gold with Switzerland at the 2018 World Hockey Championship in Denmark... Named one of Switzerland's top 3 players at the 2012 World Junior Hockey Championship, held in Alberta.

# SHOOTOUTS/ PENALTY SHOTS

		2019		CAREER			
NAME	G	A	%	G	A	%	
Shootouts	0	0	n/a	0	0	n/a	
Penalty Shots	1	1	100.0	1	1	100.0	

### **OILER FIRSTS**

FIRSTS	DATE	GAME					
First GP:	10/2/2019	EDM	3	VS.	VAN	2	2:11 TOI
First Assist:	10/5/2019	EDM	6	VS.	LAK	5	1A
First Goal:	11/4/2019	EDM	2	VS.	ARI	3	0T/1G
First Goal details:	vs. Darcy Kı	iemper	@ 1	5:19	of peri	od 3	

# **NHL FIRSTS**

FIRSTS	DATE	GAME					
First GP:	10/2/2019	EDM	3	VS.	VAN	2	2:11 TOI
First Assist:	10/5/2019	EDM	6	VS.	LAK	5	1A
First Goal:	11/4/2019	EDM	2	VS.	ARI	3	0T/1G
First Goal details:	vs. Darcy Ku	ıemper (	@ 1	5:19	of peri	od 3	

MOSTS		MOST RECE	NTLY					
CATEGORIES	MOST	DATE	TEA	GF		OPP	GA	DETAILS
Goals	1 (5X)	2/1/2020	EDM	8	at	CGY	3	1G (PS), 1A
Assists	1 (5X)	2/1/2020	EDM	8	at	CGY	3	1G (PS), 1A
Points	2	2/1/2020	EDM	8	at	CGY	3	1G (PS), 1A
Shots on goal	4	12/1/2019	EDM	3	at	VAN	2	-
Penalty minutes	2 (3X)	1/4/2020	EDM	4	at	BOS	1	1G
Hat tricks	0	-	-	-	-	-	-	-
Multi-point games	1	2/1/2020	EDM	8	at	CGY	3	1G (PS), 1A

STREAKS		MOST RECE	NTLY		
LONGEST PERS	SONAL STREAKS	START	TO	END	DETAILS
Goals	1 (5X)	2/1/2020	T0	2/1/2020	1G (PS), 1A
Assists	1 (5X)	2/1/2020	T0	2/1/2020	1G (PS), 1A
Points	1 (9X)	2/1/2020	T0	2/1/2020	1G (PS), 1A

CATEGORY CAREER	HIGH	SEASON	CATEGORY CAREER	HIGH	SEASON
Games played	58	2019-20	Shorthanded points	-	-
Goals	5	2019-20	Game-winning goals	-	-
Assists	5	2019-20	Overtime goals	-	-
Points	10	2019-20	Shots on net	54	2019-20
Penalty minutes	6	2019-20	Hits	58	2019-20
Plus-minus	-1	2019-20	Blocked shots	28	2019-20
Multi-point games	1	2019-20	Takeaways	22	2019-20
Power play goals	-	-	Faceoffs	408	2019-20
Power play points	1	2019-20	Faceoff wins	172	2019-20
Shorthanded goals	-	-			



JUILLO	OHILLIN SINII	131103												
				RE	GULAR S	EASON					PLAY	OFFS		
SEASON	TEAM	LEAGUE	GP	G	Α	PTS	PIM	+/-	GP	G	Α	PTS	PIM	+/-
2013-14	USA U17	USNTDP	19	1	7	8	33	n/a	-	-	-	-	-	-
2013-14	USNTDP Juniors	USHL	33	0	7	7	57	-15	-	-	-	-	-	-
2014-15	USA U18	USNTDP	40	4	13	17	22	n/a	-	-	-	-	-	-
2014-15	USNTDP Juniors	USHL	25	2	6	8	28	14	-	-	-	-	-	-
2014-15	USA U18	WU18	7	0	5	5	0	6	Won g	old me	dal			
2015-16	Portland	WHL	72	10	45	55	64	4	- '	-	-	-	-	-
2015-16	Bakersfield	AHL	3	0	0	0	2	-2	-	-	-	-	-	-
2016-17	Portland	WHL	63	9	53	62	54	3	-	-	-	-	-	-
2016-17	USA U20	WJHC	7	0	2	2	2	2	Won g	old me	dal			
2017-18	Bakersfield	AHL	58	2	15	17	43	-25	-	-	-	-	-	-
2018-19	EDMONTON	NHL	17	1	5	6	6	-9	-	-	-	-	-	-
2018-19	Bakersfield	AHL	50	6	23	29	28	16	-	-	-	-	-	-
2019-20	EDMONTON	NHL	43	4	5	9	10	-1	-	-	-	-	-	-
2019-20	Bakersfield	AHL	14	3	8	11	4	-5	-	-	-	-	-	-
	NHL TOTALS		60	5	10	15	16	-10	-	-	-	-	-	-
	AHL TOTALS		125	11	46	57	77	-16	10	0	3	3	6	3

# CALEB JONES | D

SHOOTS: Left HEIGHT: 6'1" WEIGHT: 194 lbs

DOB: June 6, 1997 BIRTHPLACE: Frisco, TX HOMETOWN: Frisco, TX

BECAME AN OILER: Edmonton's fourth round selection. 117th overall, in the 2015 NHL Draft

**CONTRACT STATUS:** Signed through 2021-22

NHL INFO: Edmonton's fourth round selection, 117th overall, in the 2015 NHL Draft







His second NHL season with Edmonton... Signed a two-year contract extension with the Oilers on Jan. 15, 2020 through the 2021-22 season... His first full-time season in the NHL... Scored the game-winning goal on Mar. 8 vs. CBJ... Recorded a season high in ice time (21:48) and tied a season high +3 rating on Mar. 2 @ NSH... Posted a multi-point game (2A) on Feb. 23 @ LAK... Registered a goal for the second straight game on Feb. 1 @ CGY... Scored his first goal of the season and posted a +3 rating on Jan. 31 vs. STL... Played 14 games with Bakersfield, registering 11 points (3G, 8A) in 14 games.

#### CAREER HIGHLIGHTS

2018-19: Made his NHL debut on Dec. 14 vs. PHI... Appeared in 17 NHL games, registering his first point, an assist, on Dec. 18 vs. STL and his first goal on Dec. 29 vs. SJS... Had his first multiple point NHL game on Jan. 6 at ANA, posting two assists. MINOR PROFESSIONAL: Recorded nine multi-point games for Bakersfield and one multi-goal game in 2018-19... Led Bakersfield defencemen in the 2019 AHL playoffs with 22 shots on goal, and tied with Evan Bouchard for the best plus-minus rating (+3)... Scored his first professional goal for Bakersfield on Nov. 21, 2017 vs. San Antonio... His first professional point came in his first game, an assist vs. Stockton on Oct. 6, 2017. AMATEUR: Led all Portland Winterhawks defencemen in scoring in 2016-17, with 62 points (9G, 53A) and ranked second on the team in assists and fourth in points...

. INTERNATIONAL: Won gold with the U.S. at the 2015 World U18 Men's Hockey Championship and at the 2017 World Junior Hockey Championship.... Won gold the U.S. Under-17 Team at the 2014 World Under-17 Challenge in Nova Scotia. NOTES: Younger brother of Columbus Blue Jackets defenceman Seth Jones and son of former NBA player Popeve Jones.

# SHOOTOUTS/ PENALTY SHOTS

		2019-2	20		CA	REER
NAME	G	A	%	G	A	%
Shootouts	0	0	n/a	0	0	n/a
Penalty Shots	0	0	n/a	0	0	n/a

# **OILER FIRSTS**

FIRSTS	DATE	GAME						
First GP:	12/14/2018	EDM	4	VS.	PHI	1	11:	59 TOI
First Assist:	12/18/2018	EDM		VS.	STL	1		1A
First Goal:	12/29/2018	EDM		VS.	SJS	5		1G
First Goal details:	vs. Martin Jo	nes @	10:4	40 of	period	3		

# **NHL FIRSTS**

FIRSTS	DATE	GAME					
First GP:	12/14/2018	EDM	4	VS.	PHI	1	11:59 TO
First Assist:	12/18/2018	EDM		VS.	STL	1	14
First Goal:	12/29/2018	EDM		VS.	SJS	5	10
First Goal details:	vs. Martin Jo	nes @ :	10:4	10 of p	period	3	

MOSTS		MOST RECE	NTLY					
CATEGORIES	MOST	DATE	TEA	GF		OPP	GA	DETAILS
Goals	1 (5X)	3/7/2020	EDM	4	VS.	CBJ	1	1G
Assists	2 (2X)	2/23/2020	EDM	4	@	LAK	2	2A
Points	2 (2X)	2/23/2020	EDM	4	@	LAK	2	2A
Shots on goal	3 (7X)	2/1/2020	EDM	8	@	CGY	3	1G
Penalty minutes	2 (8X)	2/29/2020	EDM	3	VS.	WPG	2	1A
Hat tricks	0							
Multi-point games	2 (2X)	2/23/2020	EDM	4	@	LAK	2	2A

STREAKS	MOST RECENTLY									
LONGEST PERSONAL	STREAKS	START	TO	END	DETAILS					
Goals	2	1/31/2020	T0	2/1/2020	2G					
Assists										
Points	2	1/31/2020	T0	2/1/2020	2G					

CATEGORY	CAREER HIGH	SEASON	CATEGORY CAREER	HIGH	SEASON
Games playe	ed 43	2019-20	Shorthanded points	-	-
Goals	4	2019-20	Game-winning goals	1	2019-20
Assists	5	2019-20	Overtime goals	-	-
Points	9	2019-20	Shots on net	38	2019-20
Penalty minu	ites 10	2019-20	Hits	33	2019-20
Plus-minus	-1	2019-20	Blocked shots	46	2019-20
Multi-point g	games 1	2019-20	Takeaways	8	2019-20
Power play g	oals -	-	Faceoffs	-	-
Power play p	oints 1	2019-20	Faceoff wins	-	-
Shorthanded	l goals -	-			



KAHUN	CAREER STA	TISTICS												
				RE	<b>GULAR S</b>	EASON					PLAY	OFFS		
SEASON	TEAM	LEAGUE	GP	G	Α	PTS	PIM	+/-	GP	G	Α	PTS	PIM	+/-
2012-13	Sudbury	OHL	58	13	27	40	8	0	9	1	5	6	4	-2
2012-13	Germany	WJHC	6	0	3	3	4	-9	-	-	-	-	-	-
2013-14	Sudbury	OHL	43	9	22	31	8	-14	5	1	1	2	0	-4
2013-14	Germany	WJHC	7	4	3	7	0	4	-	-	-	-	-	-
2014-15	EHC Munchen	DEL	33	4	2	6	8	-2	4	0	1	1	0	-2
2014-15	SC Riessersee	DEL-2	12	7	8	15	0		-	-	-	-	-	-
2014-15	Germany	WJHC	6	0	1	1	0	-5	-	-	-	-	-	-
2015-16	EHC Munchen	DEL	42	12	22	34	2	15	14	3	9	12	4	4
2015-16	Germany	WHC	7	1	3	4	2	-3	-	-	-	-	-	-
2016-17	EHC Munchen	DEL	40	11	19	30	6	7	14	2	9	11	0	4
2016-17	Germany	WHC	8	2	5	7	0	1	-	-	-	-	-	-
2017-18	EHC Munchen	DEL	42	12	29	41	2	16	17	4	10	14	2	1
2017-18	Germany	WHC	7	1	2	3	0	-1	-	-	-	-	-	-
2018-19	CHICAGO	NHL	82	13	24	37	6	10	-	-	-	-	-	-
2018-19	Germany	WHC	8	1	4	5	0	-1	-	-	-	-	-	-
2019-20	PITTSBURGH	NHL	50	10	17	27	8	6	-	-	-	-	-	-
2019-20	BUFFALO	NHL	6	2	2	4	0	2	-	-	-	-	-	-
	NHL TOTALS		138	25	43	68	14	18						
	DEL TOTALS		157	39	72	111	18	36	49	9	29	38	6	7
	DEL-2 TOTALS		12	7	8	15	0	0	-	-	-	-	-	-
	WHC TOTALS		30	5	14	19	2	-4	-	-	-	-	-	-
	OHL TOTALS		101	22	49	71	16	-14	-	-	-	-	-	-
	WJHC TOTALS		19	4	7	11	4	-10	-	-	-	-	-	-

# DOMINIK KAHUN | C

SHOOTS: Left HEIGHT: 5'11" WEIGHT: 175 lbs

DOB: July 2, 1995 BIRTHPLACE: Plana, CZE HOMETOWN: Regensburg, GER

BECAME AN OILER: Signed by the Oilers as an unrestricted free agent on November 2, 2020

**CONTRACT STATUS:** Signed through 2020-21

NHL INFO: Undrafted

dkahun21



Split the season between the Pittsburgh Penguins and Buffalo Sabres... Accumulated 27 points (10G, 17A), 8 penalty minutes and a +6 plus/minus rating in 50 games with Pittsburgh... Posted four points (2G, 2A) and a +2 plus/minus rating in six games with Buffalo... Was acquired by the Sabres from Pittsburgh on Feb. 24, 2020... Posted five multi-point games, including three 3-point games... recorded a career high three assists on Jan. 10 at COL.

### CAREER HIGHLIGHTS

Ranked in the top-10 among NHL rookies in goals (T-8th). assists (T-4th), points (T-7th) and plus minus (8th)... Finished with a plus-10 rating, best among Chicago forwards and third overall on the team...Played in all 82 games during his rookie campaign, becoming one of six rookies to appear in every contest for his club... Made his NHL debut with Chicago after signing a contract with the Blackhawks the previos summer EUROPE: Logged four seasons with EHC Munchen in the top German League (DEL) from 2014-18, making his pro debut at the age of 19... Won the DEL title with EHC Munchen in 2016, accumulating 12 points (3G, 9A) in 14 playoff games...Set career highs with EHC Munchen during the 2017-18 season with 29 assists, 41 points, 17 playoff games played, four playoff goals and 10 playoff assists. AMATEUR: Played two seasons with Sudbury in the Ontario Hockey League (OHL) from 2012-14... Posted 71 points (22 G, 49 A) in 101 games with the Wolves. INTERNATIONAL: Won a silver medal at the 2018 Winter Olympic Games in PyeongChang, South Korea for Germany...Helped Germany land one of the biggest upsets in Olympic history with a 4-3 victory against heavily favored Canada to advance to the Gold Medal Game... Has represented Germany several times internationally: Olympics (2018), four World Championships (2016, '17, '18, '19), three World Junior Championships (2013, '14, '15) and two World Under-18 Junior Championships (2012, '13).

# SHOOTOUTS/ PENALTY SHOTS

		CAREER				
NAME	G	A	%	G	A	%
Shootouts	0	0	0.0	0	0	n/a
Penalty Shots	0	0	0.0	0	0	n/a

	STS	

FIRSTS	DATE	GAME	
First GP:	-	- / -	
First Assist:	-	- ///	
First Goal:	-	1 1 1 1 1 1 1 X X	-
First Goal details:	_		

### **NHL FIRSTS**

Multi-point games

FIRSTS	DATE	GAME					
First GP:	10/4/2018	CHI	4	@	0TT	3	13:14 TOI
First Assist:	10/7/2018	CHI	6	VS.	TOR	7	2A
First Goal:	10/11/2018	CHI	3	@	MIN	4	1G
First Goal details:	vs. Devan Du	ıbnyk @	12	2:50 o	f perio	od 1	

MOSTS		MOST RECENTLY								
CATEGORIES	MOST	DATE	TEA	GF		OPP	GA	DETAILS		
Goals	2 (2X)	11/16/19	PIT	6	VS.	TOR	1	2G, 1A		
Assists	3	1/10/20	PIT	4	@	COL	3	3A		
Points	3 (4X)	1/10/20	PIT	4	@	COL	3	3A		
Shots on goal	5	3/28/19	CHI	5	@	SJS	4	-		
Penalty minutes	2 (7X)	11/29/19	PIT	2	@	CBJ	5	-		
Hat tricks	-	-	-	_	-	-	-	_		

STREAKS		MOST RECENTLY										
<b>LONGEST PERSO</b>	NAL STREAKS	START	TO	END	DETAILS							
Goals	3	10/26/201	9 TO	11/4/2019	3G, 2A							
Assists	2 (6X)	1/7/2020	TO	1/10/2020	4A							
Points	3 (4X)	11/22/201	.9 TO	11/27/2020	2G, 2A							

PIT

COL

3A

### **CAREER HIGHS (ONE SEASON)**

11

1/10/20

CATEGORY CAREER	HIGH	SEASON	CATEGORY CAREER	HIGH	SEASON
Games played	82	2018-19	Shorthanded points	-	-
Goals	13	2018-19	Game-winning goals	2	2019-20
Assists	24	2018-19	Overtime goals	-	-
Points	37	2018-19	Shots on net	54	2019-20
Penalty minutes	8	2019-20	Hits	58	2019-20
Plus-minus	+10	2018-19	Blocked shots	28	2019-20
Multi-point games	6	2018-19	Takeaways	22	2019-20
Power play goals	1	2019-20	Faceoffs	408	2019-20
Power play points	2	2019-20	Faceoff wins	172	2019-20
Shorthanded goals	-	-			



KASSIA	AN CAREER S	TATISTICS												
				RE	GULAR S	EASON					PLAY	OFFS		
SEASON	TEAM	LEAGUE	GP	G	Α	PTS	PIM	+/-	GP	G	Α	PTS	PIM	+/-
2007-08	Peterborough	OHL	58	9	12	21	74	-1	5	1	0	1	2	-5
2008-09	CAN U18	JWC	4	0	2	2	12	n/a		gold me				
2008-09	Peterborough	OHL	61	24	39	63	136	-14	3	0	2	2	8	8
2008-09	CAN U18	WU18	6	2	3	5	0	2	Finish	ned fou	rth ove	rall		
2009-10	Peterborough	OHL	33	8	19	27	58	-18						
2009-10	Windsor	OHL	5	4	0	4	23	1	19	7	9	16	38	9
2009-10	Windsor	Mem Cup	4	2	3	5	0	3		/lemori	al Cup			
2010-11	Windsor	OHL	56	26	51	77	67	10	16	6	10	16	37	2
2010-11	CAN U20	WJC	5	2	1	3	27	1		ilver m				
2010-11	Portland	AHL	-	-	-	-	-	-	3	0	0	0	2	0
2011-12	BUFFALO	NHL	27	3	4	7	20	-1	-	-	-	-	-	
2011-12	Rochester	AHL	30	15	11	26	31	4	-	-	-	-	-	_
2011-12	VANCOUVER	NHL	17	1	2	3	31	-1	4	0	0	0	2	1
2012-13	VANCOUVER	NHL	39	7	4	11	51	-7	4	0	0	0	4	-1
2012-13	Chicago	AHL	29	8	13	21	61	-3	-	-	-	-	-	_
2013-14	VANCOUVER	NHL	73	14	15	29	124	-4	-	-	-	-	-	
2014-15	VANCOUVER	NHL	42	10	6	16	81	-5	-	-	-	-	-	
2015-16	EDMONTON	NHL	37	3	5	8	114	-7	-	-	-	-	-	_
2015-16	Bakersfield	AHL	7	2	1	3	16	0	-	-	-	-	-	
2016-17	EDMONTON	NHL	79	7	17	24	101	4	13	3	0	3	27	1
2017-18	EDMONTON	NHL	74	7	12	19	92	-8	-	-	-	-	-	_
2018-19	EDMONTON	NHL	79	15	11	26	102	-6	-	-	-	-	-	
2019-20	EDMONTON	NHL	59	15	19	34	69	0	4	0	0	0	2	-4
	NHL TOTALS		525	82	95	177	785	-35	25	3	0	3	35	-3
	NHL TOTALS - EI	DMONTON	327	47	64	111	478	-17	17	3	0	3	29	-3
	AHL TOTALS		66	25	25	50	108	1	3	0	0	0	2	0

# ZACK KASSIAN I RW

SHOOTS: Right HEIGHT: 6'3" WEIGHT: 209 lbs

DOB: January 24, 1991 BIRTHPLACE: Windsor, ON HOMETOWN: Windsor, ON

BECAME AN OILER: Acquired in a trade with Montreal on Dec. 28, 2015

**CONTRACT STATUS:** Signed through 2023-24

NHL INFO: Buffalo's first round selection, 13th overall, in the 2009 NHL Draft



**zkass09** 

#### 2019-20 HIGHLIGHTS

His ninth NHL season, fourth with Edmonton... Signed a four-year contract extension with Edmonton on Jan. 29, through 2023-24... Ranked fourth on the team with 34 points (15G, 19A), setting new career highs in assists and points and tving a career high with 15 goals... Ranked fifth on the team in goals and sixth in assists... Ranked second among Oilers forwards and third on the team in hits (157)... Registered five multi-point games... Tied a seson high 5 shots on Feb. 13 @ TB... Notched a two-goal game on Dec. 10 vs. CAR... Posted two assists on Nov. 23 @ VGK... Scored the game winning goal on Nov. 14 vs. COL... Recorded a season high 3-point game (1G, 2A) on Nov. 10 @ ANA... Registered two assists and a season high in ice time (22:00) on Oct. 24 vs. WSH... Registered a season high +3 rating on Oct. 16 vs. PHI... Scored in three consecutive games (3G) on Oct. 2/5/8... Posted his first multi-point game (1G. 1A) on Oct. 2 vs. VAN... POST-SEASON: Played in four games in the 2020 Stanley Cup Playoffs.

### CAREER HIGHLIGHTS

2018-19: Set a career high with 15 goals... Ranked third on the team with 191 hits... Tied for fourth on the team with 35 takeaways... Averaged 14:48 in icetime, the highest of his career... Had a career-best 35 takeaways... Tied a careerbest, with three game-winning goals... Had three multiple-point games, giving him 17 career multiple-point games... Had goals in four consecutive games, a career high, from Feb 28 - Mar. 7... Had a season high six shots on net on Feb. 13 @ PIT... Scored a shorthanded goal on Feb. 2 @ PIT, the first of his career... Had a season high nine hits on Dec. 9 vs. CGY... Appeared in his 200th game as an Oiler on Nov.  $\bar{\textbf{5}}$  @ WSH... **2017-18:** Ranked tied for sixth on the team with 129 hits, tied for third among forwards... Had three multiple-point games, on Nov. 30 vs. TOR (1G, 1A), on Feb. 10 @ SJS (2G), and on Mar. 31 @ CGY (2A)... Had three takeaways on Feb. 15 vs. CGY... Posted the second two-goal game of his career on Feb. 10 at SJS, and first as an Oiler... Had a season-high seven hits in a game twice, on Jan. 20 vs. VAN and on Feb. 1 vs. COL... Had a season best +3 plus-minus rating on Dec. 2 @ CGY... Posted his 100th career NHL point, an assist, on Nov. 9 vs. NJD, in his 328th career game... Had a season-high five shots on net on Nov. 5 vs. DET... Reached a season-high 16:49 in ice-time on Oct. 4 vs. CGY, registering three shots on net. 2016-17: Registered a career-high 17 assists... Ranked third on the team with 201 hits, and second among forwards and 24th overall in the NHL ... Led the Oilers with 101 penalty minutes... Had a season-high seven hits on Nov. 13 vs. NYR and on Mar. 18 vs. VAN ... Had a season and team high +4 plus-minus rating on Mar. 14 vs. DAL, his 300th career NHL game... Had a five-game scoring streak from Jan. 16-25 (2G, 3A, 5PTS)... Had a season high 18:05 in ice time on Jan. 5 at BOS... Had a season high six shots on net on Dec. 3 vs. ANA. PLAYOFFS: Scored consecutive game-winning goals in games 3 and 4 in the opening round of the NHL playoffs vs. SJS. 2015-16: Started the season with Bakersfield in the AHL... Acquired from Montreal in exchange for goaltender Ben Scrivens on Dec. 28, 2015... Acquired by Montreal from Vancouver on Jul. 1. along with a fifth round pick (Casy Staum) in exchange for Brandon Prust. 2014-15: Missed a number of games to injury including the entire NHL playoffs. 2013-14: Scored a career-high 14 goals and 29 points... Voted the Vancouver Canucks Most Exciting Player by the fans. 2012-13: Finished the season in Vancouver after spending the first part of the season with the AHL's Chicago Wolves. 2011-12: Acquired mid-season by Vancouver on Feb. 27, in exchange for Cody Hodgson... Started the season with Buffalo's affiliate Rochester in the AHL. MINOR PROFESSIONAL: Appeared in 66 regular season AHL games and three AHL playoff games over four seasons, with Portland, Rochester, Chicago and Bakersfield... Made his professional debut with the AHL's Portland Pirates at the conclusion of his junior hockey career, appearing in three playoff games, posting no points and two penalty minutes. AMATEUR: Helped the OHL's Windsor Spitfires win the OHL Championship and the Memorial Cup in 2010... Played four seasons in the OHL with Peterborough and Windsor... Named team captain in Peterborough for the 2009-10 season... Peterborough's first round selection, fourth overall, in the 2007 OHL Priority Selection. INTERNATIONAL: Won a silver medal with Canada at the 2011 IIHF World Junior Hockey Championship held in Buffalo, NY... Played for Canada at the 2009 U18 World Hockey Championship, finishing fourth overall... Won a gold medal with Canada's Under-18 Team at the 2008 Junior World Cup, now called the Hlinka Gretzky Cup... Won gold with Team Ontario at the 2008 World Under-17 Hockey Challenge, in London, ON. NOTES: He and Cassandra have a daughter, Ellery.

### SHOOTOUTS/ PENALTY SHOTS

			CAREER			
NAME	G	A	%	G	A	%
Shootouts	0	0	0.0	1	7	14.3
Penalty Shots	0	0	0.0	0	1	0.0

### **OILER FIRSTS**

FIRSTS	DATE	GAME					
First GP:	1/14/16	EDM	1	@	SJS	2	(S0)/ 14:23 TOI
First Assist:	1/19/16	EDM	4	@	TBL	6	1G, 1A
First Goal:	1/19/16	EDM	4	@	TBL	6	1G, 1A
First Goal details	vs Andrei	Vasilevsk	civ @	5.2	5 of ne	rind	2

### NHL FIRSTS

FIRSTS	DATE	GAME					
First GP:	11/25/11	BUF	1	@	CBJ	5	1A, 11:43 TOI
First Assist:	11/25/11	BUF	1	@	CBJ	5	1A
First Goal:	11/26/11	BUF	5	VS.	WSH	1	1G
First Goal details:	vs. Tomas \	/okoun @	7:	06 of	period	12	

MOSTS		MOST REC	ENTLY					
CATEGORIES	MOST	DATE	TEA	GF		OPP	GA	DETAILS
Goals	2 (4X)	12/10/201	9 EDM	6	@	CAR	3	2G
Assists	4 (1X)	3/23/14	VAN	4	VS.	BUF	2	4A
Points	4 (1X)	3/23/14	VAN	4	VS.	BUF	2	4A
Shots on goal	6 (2X)	2/13/19	EDM	1	@	PIT	3	
Penalty minutes	37 (1X)	1/25/18	EDM	4	VS.	CGY	3	(S0)
Hat tricks	0							
Multi-point game	es 17	12/10/201	9 EDM	6	@	CAR	3	2G

STREAKS		MOST REC	ENTLY		
<b>LONGEST PERS</b>	ONAL STREAKS	START	TO	END	DETAILS
Goals	4	2/28/19	T0	3/7/19	4G
Assists	2 (1X)	1/20/17	T0	1/21/17	2A
Points	5 (2X)	1/16/17	T0	1/25/17	2G, 3A

CATEGORY CARE	ER HIGH	SEASON	CATEGORY CAREER	HIGH	SEASON
Games played 7	9 (2X)	2018-19	Game-winning goals	3 (2X)	2018-19
Goals 1	5 (2X)	2019-20	Overtime goals	-	-
Assists	19	2019-20	Shots on net	110	2016-17
Points	29	2013-14	Hits	201	2016-17
Penalty minutes	124	2013-14	Blocked shots	33	2017-18
Plus-minus	+4	2016-17	Takeaways	35	2018-19
Power play goals	2	2012-13	Faceoffs	15	2013-14
Power play points	2	2012-13	Faceoff wins	11	2011-12
Shorthanded goals	1	2018-19			
Shorthanded points	s 2	2017-18			



REGULAR SEASON											PLAY	OFFS		
SEASON	TEAM	LEAGUE	GP	G	Α	PTS	PIM	+/-	GP	G	Α	PTS	PIM	+/-
2010-11	Prince George	BCHL	58	10	32	42	21	n/a	-	-	-	-	-	-
2011-12	Prince George	BCHL	54	29	50	79	69	n/a	4	0	2	2	2	n/a
2012-13	Michigan Tech	WCHA	37	6	19	25	49	2	-	-	-	-	-	-
2013-14	Everett	WHL	59	16	27	43	59	5	5	3	1	4	8	1
2013-14	Oklahoma City	AHL	6	0	0	0	2	-1	3	1	0	1	0	0
2014-15	Oklahoma City	AHL	51	4	6	10	62	-7	8	3	1	4	4	-4
2015-16	EDMONTON	NHL	15	0	2	2	13	-2	-	-	-	-	-	-
2015-16	Bakersfield	AHL	49	10	17	27	69	3	-	-	-	-	-	-
2016-17	EDMONTON	NHL	10	1	0	1	2	1	-	-	-	-	-	-
2016-17	Bakersfield	AHL	27	8	12	20	31	4	-	-	-	-	-	-
2017-18	EDMONTON	NHL	69	11	10	21	47	-7	-	-	-	-	-	-
2018-19	EDMONTON	NHL	60	3	15	18	43	-12	-	-	-	-	-	-
2019-20	EDMONTON	NHL	64	6	4	10	38	-19	4	0	0	0	2	0
	NHL TOTALS		218	21	31	52	143	-39	4	0	0	0	2	0
	AHL TOTALS		133	22	35	57	164	-1	11	4	1	5	4	-4

# JUJHAR KHAIRA | C/LW

SHOOTS: Left HEIGHT: 6'4" WEIGHT: 212 lbs

DOB: August 13, 1994 BIRTHPLACE: Surrey, BC HOMETOWN: Surrey, BC

BECAME AN OILER: Edmonton's third round selection, 63rd overall, in the 2012 NHL Draft

**CONTRACT STATUS:** Signed through 2020-21

NHL INFO: Edmonton's third round selection, 63rd overall, in the 2012 NHL Draft





### 2019-20 HIGHLIGHTS

His fifth NHL season, all with Edmonton... Ranked third among Oilers forwards in hits (136) and fourth in blocked shots (30)... Ranked fourth among Oilers forwards in total shorthanded timeon-ice, helping the team rank second league-wide in penalty-killing efficiency... Tied a season-high +2 plus/minus rating on Mar. 7 vs. CBJ... Recorded his second multi-point game (2A) of the season on Dec. 31 vs. NYR... Registered a multi-goal game (2G) and +2 plus/minus rating, as well as posted season-highs with five shots and 16:38 of ice time on Nov. 16 vs. DAL... Scorswith sirst goal of the season on Oct. 30 @ CBJ... Signed a two-year contract extension with the Oilers on July 1, 2019 through the 2020-21 season. PLAYOFFS: Played in four games in the 2020 Stanley Cup Playoffs, recording two penalty minutes.

#### CAREER HIGHLIGHTS

2018-19: His fourth NHL season, all with Edmonton ... Signed a two-year contract extension with the Oilers on July 1, 2019 through the 2020-21 season... Set a career best with 15 assists in 60 games... Ranked fifth on the team with 123 hits... Averaged 12:34 in ice-time... Scored a shorthanded go+A21al on Jan. 16 @ VAN, the first of his career... Played a season high 18:15 in ice-time on Jan. 6 @ ANA... Had two multiple-point games, giving him six career multiple-point games. 2017-18: His first full season in the NHL... Set career highs with 21 points. 11 goals, 10 assists and 69 games... Had the first four multiplepoint games of his NHL career: Nov. 14 vs. VGK (2A), Nov. 30 vs. TOR (2A), Dec. 9 @ MTL (2G) and Dec. 23 vs. MTL (1G, 1A)... Reached a season-high 17:09 in ice-time on Feb. 25 @ ANA... Posted his first career two-goal game on Dec. 9 @ MTL... Had points in consecutive games for the first time in his NHL career on Nov. 12-14, posting 1G, 2A ... Had a career-high four shots on net on Oct. 26 vs. DAL... After wearing #54 with the Oilers, he changed to #16 for the 2017-18 season, becoming the 13th Oiler to wear that number and first since Teddy Purcell in 2015-16. 2016-17: Appeared in 10 games, posting one point, with one goal and two penalty minutes... Scored his first career NHL goal on Jan. 16 vs. Arizona, a game-winning goal... Became third player of Punjabi Indian descent to score a goal in the NHL, after Robin Bawa and half-French, half-Indian Manny Malhotra... Had a career-high 13:46 in ice-time on Mar. 4 vs. DET... Had a seasonhigh three shots on net on Feb. 24 at WSH... Missed 13 games due to an injury. MINOR PROFESSIONAL: Has appeared in 133 AHL games with Oklahoma City/Bakersfield, posting 57 points (22G, 35A)... His first professional goal and point came in the 2014 Calder Cup playoffs vs. TEX. AMATEUR: Played one season with the WHL's Everett Silvertips (2013-14) after one season at Michigan Tech University... He played with the BCHL's Prince George Spruce Kings from 2010-12. INTERNATIONAL: Played for Canada West at the 2011 World Junior A Challenge, winning a gold medal. NOTES: Brother Sahvan played in the WHL from 2014 through 2019, with Seattle, Swift Current and Everett.

### SHOOTOUTS/ PENALTY SHOTS

		2019-2		CAR			
NAME	G	A	%	G	A	%	
Shootouts	0	0	n/a	0	0	n/a	
Penalty Shots	0	0	n/a	0	0	n/a	

### **OILER FIRSTS**

FIRSTS	DATE	GAME					
First GP:	11/28/15	EDM	3	@	PIT	2	(S0)/ 10:02 TOI
First Assist:	12/4/15	EDM	2	VS.	DAL	1	(OT)
First Goal:	1/16/17	EDM	3	VS.	ARI	1	GWG
First Goal details:	vs. Mike Sn	nith @ 1	1.40	of n	eriod 2	)	

### **NHL FIRSTS**

FIRSTS	DATE	GAME					
First GP:	11/28/15	EDM	3	@	PIT	2	(S0)/ 10:02 TOI
First Assist:	12/4/15	EDM	2	VS.	DAL	1	(OT)
First Goal:	1/16/17	EDM	3	VS.	ARI	1	GWG
First Goal details:	vs. Mike Sn	nith @ 1	1:40	of p	eriod 2	2	

#### MOSTS MOST RECENTLY

CATEGORIES	MOST	DATE	TEA	GF		OPP	GA	DETAILS
Goals	2 (2X)	11/16/19	EDM	5	VS.	DAL	4	2G
Assists	2 (5X)	12/31/19	EDM	7	VS.	NYR	5	2A
Points	2 (5X)	12/31/19	EDM	7	VS.	NYR	5	2A
Shots on goal	5 (1X)	11/16/19	EDM	4	VS.	DAL	5	
Penalty minutes	7 (4X)	2/15/20	EDM	4	@	FLA	1	
Hat tricks	0							
Multi-point games	8	12/31/19	EDM	7	VS.	NYR	5	2A

# STREAKS MOST RECENTLY

LONGEST PERS	ONAL STREAKS	START	TO	END	DETAILS
Goals	2	12/23/17	T0	12/27/17	2G, 1A
Assists	2 (3X)	12/15/18	T0	12/18/18	2A
Points	4	12/1/18	T0	12/7/19	1G, 4A

# **CAREER HIGHS (ONE SEASON)**

CATEGORY	CAREEI	R	HIGH	SEASON
Games playe	d		69	2017-18
Goals			11	2017-18
Assists			15	2018-19
Points			21	2017-18
Penalty minu	ıtes		47	2017-18
Plus-minus			+1	2016-17
Power play g	oals		-	-
Power play p	oints	1	(2X)	2018-19
Shorthanded	goals	1	(2X)	2018-19
Shorthanded	points	2	(2X)	2018-19

# CATEGORY CAREER HIGH SEASON

Game-winning goals	2	2017-18
Overtime goals	-	-
Shots on net	73	2017-18
Hits	136	2019-20
Blocked shots	39	2017-18
Takeaways	26	2017-18
Faceoffs	383	2017-18
Faceoff wins	174	2017-18



KLEFB	OM CAREER S	TATISTICS												
				RE	GULAR S	EASON					PLAY	OFFS		
SEASON	TEAM	LEAGUE	GP	G	Α	PTS	PIM	+/-	GP	G	Α	PTS	PIM	+/-
2009-10	IFK Munkfors	SWE D1	3	0	1	1	0	n/a	-	-	-	-	-	-
2009-10	Skare BK	SWE D1	2	0	0	0	2	n/a	-	-	-	-	-	-
2010-11	Farjestad BK	SHL	23	1	1	2	2	1	-	-	-	-	-	-
2010-11	Skare BK	SWE D1	12	0	1	1	0	n/a	-	-	-	-	-	-
2010-11	SWE U18	WU18	6	1	3	4	4	4	Won s	ilver m	edal			
2011-12	Farjestad U20	SWE JE	15	1	3	4	0	-4	-	-	-	-	-	-
2011-12	Farjestad BK	SHL	33	2	0	2	4	-1	11	0	1	1	2	-3
2011-12	SWE U20	WJHC	6	1	1	2	2	8	Won g	old me	dal			
2012-13	Farjestad BK	SHL	11	0	3	3	2	7	-	-	-	-	-	-
2013-14	EDMONTON	NHL	17	1	2	3	0	-6	-	-	-	-	-	-
2013-14	Oklahoma City	AHL	48	1	9	10	10	-8	2	0	1	1	4	0
2014-15	EDMONTON	NHL	60	2	18	20	4	-21	-	-	-	-	-	-
2014-15	Oklahoma City	AHL	9	1	7	8	4	10	-	-	-	-	-	-
2014-15	Sweden	WHC	8	1	3	4	4	-1	Finish	ed fifth	overa	ll		
2015-16	EDMONTON	NHL	30	4	8	12	6	-4	-	-	-	-	-	-
2016-17	EDMONTON	NHL	82	12	26	38	6	7	12	2	3	5	0	-3
2017-18	EDMONTON	NHL	66	5	16	21	18	-12	-	-	-	-	-	-
2018-19	EDMONTON	NHL	61	5	23	28	16	-11	-	-	-	-	-	-
2019-20	EDMONTON	NHL	62	5	29	34	24	-17	4	0	2	2	0	0
	NHL TOTALS		378	34	122	156	74	-64	16	2	5	7	0	-2
	AHL TOTALS		57	2	16	18	14	2	2	0	1	1	4	0
	SHL TOTALS		67	3	4	7	8	7	11	0	1	1	2	-3
	SWE D1 TOTALS		17	0	2	2	2	0	-	-	-	-	-	-

# OSCAR KLEFBOM | D

SHOOTS: Left HEIGHT: 6'3" WEIGHT: 221 lbs

DOB: July 20, 1993 BIRTHPLACE: Karlstad, Sweden HOMETOWN: Karlstad, Sweden

BECAME AN OILER: Edmonton's first round selection, 19th overall, in the 2011 NHL Draft

**CONTRACT STATUS:** Signed through 2022-23

NHL INFO: Edmonton's first round selection, 19th overall, in the 2011 NHL Draft







		2019-2	CAREER			
NAME	G	A	%	G	A	%
Shootouts	0	0	n/a	0	1	0.0
Penalty Shots	0	0	n/a	0	0	n/a

### **OILER FIRSTS**

FIRSTS	DATE	GAME						
First GP:	3/11/14	EDM	4	@	MIN	3		
First Assist:	4/1/14	EDM	4	@	SJS	5		
First Goal:	3/28/14	EDM	4	VS.	ANA	3		
First Goal details:	vs. Jonas H	liller @ 8	:26	of pe	riod 3			

### **NHL FIRSTS**

FIRSTS	DATE	GAME						
First GP:	3/11/14	EDM	4	@	MIN	3		
First Assist:	4/1/14	EDM	4	@	SJS	5		
First Goal:	3/28/14	EDM	4	VS.	ANA	3		
First Goal details:	vs. Jonas F	Hiller @ 8	:26	of pe	riod 3			

#### MOSTS MOST RECENTLY

CATEGORIES	MOST	DATE	TEA	GF		OPP	GA	DETAILS
Goals	1 (34X)	1/6/2020	EDM	6	@	TOR	4	1G
Assists	4 (1X)	4/6/2017	EDM	4	@	SJS	2	4A
Points	4 (1X)	4/6/2017	EDM	4	@	SJS	2	4A
Shots on goal	9 (2X)	10/4/2017	EDM	3	VS.	CGY	0	
Penalty minutes	6 (1X)	2/6/2020	EDM	3	VS.	SJS	6	
Hat tricks	0							
Multi-point games	3 22	2/8/2020	EDM	3	VS.	NSH	2	2A

# STREAKS MOST RECENTLY

OTIVEARO	MOSI KLULNILI				
LONGEST PER	SONAL STREAKS	START	TO	END	DETAILS
Goals	2 (2X)	11/27/18	T0	11/19/18	2G
Assists	4 (3X)	10/5/2019	T0	10/12/2019	6A
Points	4 (4X)	10/5/2019	T0	10/12/2019	1G, 6A

# **CAREER HIGHS (ONE SEASON)**

CATEGORY CARE	ER HIGH	SEASON	CATEGORY CAR	EER HIGH	SEASON
Games played	82	2016-17	Game-winning g	oals 3	2016-17
Goals	12	2016-17	Overtime goals	1 (2X)	2018-19
Assists	29	2019-20	Shots on net	203	2017-18
Points	38	2016-17	Hits	49	2017-18
Penalty minutes	24	2019-20	Blocked shots	180	2019-20
Plus-minus	+7	2016-17	Takeaways	48	2014-15
Power play goals	3	2016-17	Faceoffs	-	-
Power play points	18	2019-20	Faceoff wins	-	-
Shorthanded goals	1	2017-18			
Shorthanded point	s 1	2016-17			

# 2019-20 HIGHLIGHTS

In his seventh NHL season, all with Edmonton... Led the Oilers in average ice time (25:25) and ranked fifth in the NHL... Led the NHL in blocked shots (180)... Led Oilers defencemen in total shorthanded time-on-ice, helping the team rank second league-wide in penalty-killing efficiency... Registered 10 multi-point games and two three-point games... Tied a season-high +3 plus minus rating on Recorded two assists on Feb. 8 vs. NSH... Posted two assists on Feb. 1 @ CGV... Posted a season-high +3 plus minus rating on Jan. 9 @ MTL... Recorded two assists on Dec. 31 vs. NYR... Posted a season-high in ice time (31:38) and two assists on Dov. 19 @ SJ... Registered his second three-point game (3A) of the season on Nov. 14 vs. COL... Recorded two assists on Nov. 10 @ ANA... Notched two assists, including his 100th career assist on Oct. 16 vs. PHI... Registered two points (16, 1A) on Oct. 12 @ NYR... Posted his first three-point (3A) game of the season on Oct. 5 vs. LA... Missed nine games due to injury. PLAYOFFS: Registered two assists in four games against Chicago.

### **CAREER HIGHLIGHTS**

2018-19: His sixth NHL season, all with Edmonton... Second top scoring defenceman on team with 28 points (5G, 23A) in 61 games... Averaged 23:59 in ice-time per game, most on the team... Had a season high 30:42 in ice-time on Dec. 5 @ STL... Reached 30+ minutes in ice-time in three games (Dec. 5 @ STL, Oct. 27 @ NSH, Oct. 20 vs. NSH)... Reached 20+ minutes in 58 of his 61 games... Appeared in his 300th NHL game on Mar. 4 @ BUF... Had a season high eight shots on net on Nov. 25 @ LAK, posting two assists... Scored his 100th NHL point, an assist, on Nov. 3 @ DET, with a +3 plus-minus rating... Missed 11 games due to a hand injury... Led Oilers defencemen in scoring and average ice-time at the time of his hand injury. 2017-18: Led the team in average icetime (22:50)... Ranked second on team with 203 shots on net... Had five blocked shots in five games (Oct. 19 vs. CHI, Oct. 26 vs. DAL, Jan. 1 vs. CHI, Feb.15 vs. VGK, Mar. 3 vs. NYR)... Had two multiple-point games: Nov. 14 vs. VGK (1G, 1A) and Mar. 14 vs. SJS (1G, 1A)... Scored his first career overtime game-winning goal vs. ARI on Mar. 5, also posting a season-high four takeaways... Played in his 200th career NHL game on Nov. 1 vs. PIT... Reached a season-high 27:39 in ice-time on Oct. 26 vs. DAL, reaching 25+ minutes played in 12 games for the Oilers... Had nine shots on net vs. CGY on Oct. 4 matching a career best (1st time: Mar. 14, 2017 in a 7-1 win vs. DAL)... Underwent successful shoulder surgery on Mar. 22. 2016-17: Had a career-high 38 points, 12 goals and 26 assists in only his second full NHL season... One of six Oilers to appear in all 82 games of the regular season... Led the team in total ice-time... Ranked ninth among all NHL defencemen with 201 shots on net... Had 16 power play points, fourth on the team and first among defencemen... Had a career-high four points (4A) @ SJS on Apr. 6... Finished the season with a four-game point scoring streak (7A)... Had a season high 26:47 in ice time on Feb. 3 @ CAR. PLAYOFFS: Had a three-game point scoring streak in the playoffs, from Apr. 20-26 (1G, 2A)... Missed Game 5 on Apr. 24 in the first round vs. San Jose due to injury, but returned to play 21:54 in helping the Oilers clinch Game 6 and the series on Apr. 26. 2015-16: Missed 52 games due to injury... In 30 games played, he ranked second among the team's defencemen in points (12) and assists (8), and led the team in average ice-time (21:53). 2014-15: In his first NHL season, he ranked second among team defencemen with 20 points and third on the team with 102 blocked shots ... Ranked second on the team in average ice-time (21:59) in his rookie season. MINOR PROFESSIONAL: Appeared in 57 games over two seasons with the AHL's Oklahoma Clty Barons. EUROPE: Appeared in 67 games over three seasons with Farjestads BK of the SHL (Swedish Hockey League). INTERNATIONAL: Played for Sweden at the 2015 World Hockey Championship, finishing fifth... Won a gold medal with Sweden at the 2012 World Junior Hockey Championship in Alberta ... Named to the 2012 World Junior All-Star Team... Captain of Sweden's National Under-18 Team at the 2011 World U18 Men's Hockey Championship, winning a silver medal... Played for Sweden in the 2009 World Under-17 Hockey Challenge.



KOEKK	OEK CAREER	STATISTICS												
				RE	<b>GULAR S</b>	EASON					PLAY	OFFS		
SEASON	TEAM	LEAGUE	GP	G	Α	PTS	PIM	+/-	GP	G	Α	PTS	PIM	+/-
2010-11	Peterborough	OHL	65	7	16	23	67	-29						
2010-11	Canada	WU-17	5	1	2	3	8							
2010-11	Canada	WJC-18	7	1	1	2	2	-5						
2011-12	Peterborough	OHL	26	5	13	18	17	-7						
2012-13	Peterborough	OHL	40	6	22	28	28	-26						
2012-13	Windsor	OHL	2	0	1	1	0	2						
2013-14	Windsor	OHL	62	15	38	53	51	44						
2014-15	TAMPA BAY	NHL	3	0	0	0	2	0						
2014-15	Syracuse	AHL	72	5	21	26	44	7	3	0	1	1	6	1
2015-16	TAMPA BAY	NHL	9	0	1	1	2	-1	10	0	1	1	2	-1
2015-16	Syracuse	AHL	60	5	10	15	26	-3						
2016-17	TAMPA BAY	NHL	29	0	4	4	8	-4						
2016-17	Syracuse	AHL	48	2	11	13	14	0	22	1	6	7	4	16
2017-18	TAMPA BAY	NHL	35	4	4	8	18	4						
2018-19	TAMPA BAY	NHL	9	1	0	1	4	0						
2018-19	Syracuse	AHL	5	0	1	1	2	-2						
2018-19	CHICAG0	NHL	22	1	4	5	10	4						
2019-20	CHICAGO	NHL	42	1	9	10	42	3	9	1	2	3	2	4
	NHL TOTALS		149	7	22	29	86	6	19	1	3	4	4	3
	AHL TOTALS		185	12	43	55	86	2	25	1	7	8	10	17
	OHL TOTALS		195	33	90	123	163	-16						

# SLATER KOEKKOEK | D

SHOOTS: Right HEIGHT: 6'2" WEIGHT: 194 lbs

DOB: February 18, 1994 BIRTHPLACE: North Dundas, ON HOMETOWN: Ottawa, ON

BECAME AN OILER: Signed as an unrestricted free agent on December 25, 2021

**CONTRACT STATUS:** Signed through 2020-21

NHL INFO: Tampa Bay's first round selection, 10th overall, in the 20012 NHL Draft



### 2019-20 HIGHLIGHTS

Registered career highs in assists (9), points (10) and games played (42) ... Also posted a career high in total ice time per game (16:45), blocks (58) and hits (64) ... Was a career-best +4 and notched a career-high tying two helpers on Oct. 27 vs. LAK ... Blocked a season-high four shots on Nov. 2 at LAK ... Scored the game-winning goal, his first marker of the season on Feb. 27 at TBL.

#### CAREER HIGHLIGHTS

2018-19: Spent time with the Blackhawks, Tampa Bay Lightning and Syracuse Crunch of the American Hockey League ... Acquired by Chicago on Jan. 11 ... Notched a goal and four assists in 22 regularseason games with the Blackhawks ... Recorded a point (3A) in three straight games from March 2-16 ... Matched a season high with six hits on March 28 at SJS ... Tallied his first goal as a Blackhawk on April 5 vs. DAL ... Had a goal in nine games with TBL ... Registered one helper in five games with the Crunch. CAREER HIGHLIGHTS: 2017-18: Matched a season high with four assists while recording season highs in goals (4), points (8) and games played (35) with TBL ... Netted his first two career NHL markers on Oct. 12 vs. PIT. 2016-17: Split the season between the Lightning and Crunch ... Tallied four assists in 29 games with TBL ... Notched two goals and 11 helpers in 48 games with Syracuse ... Added seven points (1G, 6A) in 22 Calder Cup Playoff games. 2015-16: Spent time with Tampa Bay and Syracuse ... Had an assist in nine games with TBL ... notched his first career NHL point with an assist on March 7 at PHI ... Appeared in 10 Stanley Cup Playoff games with the Lightning ... Made his postseason debut on April 30 vs. NYI ... Picked up his first career postseason point with a helper on May 24 vs. PIT ... Recorded five goals and 10 assists in 60 regular-season games with Syracuse. 2014-15: Spent time with the Lightning and Syracuse Crunch of the American Hockey League ... Skated in three games for the Lightning ... Made his NHL debut on March 31 at TOR ... Notched 26 points (5G, 21A) in 72 regular-season games with the Crunch ... Led all Syracuse blueliners with 21 assists ... Added one helper in three Calder Cup Postseason games... AMATEUR HIGHLIGHTS... 2013-14: Served as alternate captain for Windsor ... Recorded career highs for goals (15), assists (38) and points (53) ... First among Spitfire defensemen for goals, assists and pints ... Shared sixth among OHL blueliners in points. 2012-13: Served as captain for the Peterborough Petes ... Had 28 points (6G, 22A) in 40 games with the Petes ... Also notched an assist in two games with the Windsor Spitfires of the Ontario Hockey League, 2011-12: Scored 18 points (5G, 13A) in 26 games with Peterborough. 2010-11: Recorded 23 points (7G, 16A) in 65 games with the Peterborough Petes of the Ontario Hockey League. INTERNATIONAL HIGHLIGHTS... Played for Canada at the 2012 Ivan Hlinka Memorial Tournament, winning gold... Won a gold medal with Canada at the 2011 World Under-17 Hockey Challenge.

# SHOOTOUTS/ PENALTY SHOTS

		2019-2	CAREER			
NAME	G	A	%	G	A	%
Shootouts	0	0	n/a	0	0	n/a
Penalty Shots	0	0	n/a	0	0	n/a

### **OILER FIRSTS**

FIRSTS	DATE	GAME	
First GP:	-	- 4	
First Assist:	-		
First Goal:	-		
First Goal details:	-		

#### NHI FIRSTS

FIRSTS	DATE	GAME					
First GP:	3/31/2015	TBL	1	@	TOR	3	15:31 TOI
First Assist:	3/7/2016	TBL	2	@	PHI	4	1A
First Goal:	10/12/2017	TBL	5	VS.	PIT	4	2G
First Goal details:	vs. Antti Nie	mi. at 6	:07	of pe	riod 1		

#### MOSTS MOST RECENTLY

CATEGORIES	MOST	DATE	TEA	GF		OPP	GA	DETAILS
Goals	2	10/12/19	TBL	5	VS.	PIT	4	2G
Assists	2 (2X)	10/27/19	CHI	5	VS.	LAK	1	2A
Points	2 (2X)	10/27/19	CHI	5	VS.	LAK	1	2A
Shots on goal	5	11/17/16	TBL	4	@	BUF	1	
Penalty minutes	10	12/27/17	CHI	5	VS.	NYI	2	
Hat tricks	0	-	-	-	-	-	-	-
Multi-point games	3	10/27/19	CHI	5	VS.	LAK	1	2A

STREAKS MOST RECENTLY	
-----------------------	--

LONGEST PERS	ONAL STREAKS	START	TO	END	DETAILS
Goals	-	-	T0	-	-
Assists	3 (2X)	1/14/2020	T0	1/18/2020	3A
Points	3 (2X)	1/14/2020	T0	1/18/2020	3A

CATEGORY	CAREE	RHIGH	SEASON	CATEGORY CAR	EER HIGH	SEASON
Games playe	ed	42	2019-20	Game-winning goa	ıls 1 (2X)	2019-20
Goals		4	2017-18	Overtime goals	-	-
Assists		9	2019-20	Shots on net	47	2019-20
Points		10	2019-20	Hits	74	2019-20
Penalty min	utes	42	2019-20	Blocked shots	61	2017-18
Plus-minus	+4	(2X)	2018-19	Takeaways	9	2019-20
Power play g	goals	-	-	Faceoffs	-	-
Power play p	ooints	-	-	Faceoff wins	-	-
Shorthanded	d goals	-	-			
Shorthanded	d points	-	-			



KOSKIN	IEN CAREER ST	ATISTIC	S			_			_			_	_		_	_	
			_			RE	GULAR SI	EASON						PLAY	OFFS		
SEASON	TEAM	LEAGUE	GP	W	L	OT/T	MIN	GA	SO	GAA	GP	W	L	MIN	GA	SO	GAA
2006-07	Kiekko-Vantaa U20	FIN Jr. A	27	16	8	0	1567	62	3	2.37	-	-	-	-	-	-	-
2007-08	Blues U20	FIN Jr. A	20	12	4	0	1176	45	2	2.30	2	0	2	81	7	0	-
2007-08	Blues	SM-Liiga	1	1	0	0	60	0	1	0.00	-	-	-	-	-	-	-
2008-09	Blues U20	FIN Jr. A	9	9	0	0	545	15	2	1.65	-	-	-	-	-	-	-
2008-09	Blues	SM-Liiga	1	1	0	0	60	0	1	0.00	-	-	-	-	-	-	-
2009-10	Bridgeport	AHL	2	1	1	0	123	5	0	2.45	3	1	1	147	7	0	2.85
2009-10	Utah	ECHL	6	6	0	0	360	15	0	2.50	-	-	-	-	-	-	-
2010-11	NY ISLANDERS	NHL	4	2	1	0	208	15	0	4.33	-	-	-	-	-	-	-
2010-11	Bridgeport	AHL	36	12	21	0	2063	120	0	3.49	-	-	-	-	-	-	-
2011-12	Bridgeport	AHL	3	0	2	0	149	7	0	2.82	-	-	-	-	-	-	-
2011-12	KalPa	SM-Liiga	25	13	5	4	1382	53	5	2.30	-	-	-	-	-	-	-
2012-13	KalPa	SM-Liiga	49	21	15	13	2953	101	7	2.05	-	-	-	-	-	-	-
2013-14	Blues	SM-Liiga	2	1	0	1	121	5	0	2.47	-	-	-	-	-	-	-
2013-14	Sibir Novosibirsk	KHL	41	20	11	8	2362	67	3	1.70	10	4	5	607	20	1	1.98
2013-14	Finland	WHC	1	0	1	0	58	4	0	4.12	Woi	n silve	r med	al			
2014-15	Sibir Novosibirsk	KHL	29	16	11	1	1564	58	3	2.22	-	-	-	-	-	-	-
2014-15	SKA St. Petersburg	KHL	21	9	8	2	1270	40	1	1.89	22	16	6	1377	37	3	1.61
2015-16	SKA St. Petersburg	KHL	41	20	18	0	2379	96	3	2.42	15	8	7	981	24	5	1.47
2015-16	Finland	WHC	8	7	1	0	479	9	1	1.13		n silve	r med				
2016-17	SKA St. Petersburg	KHL	23	14	6	3	1387	48	3	2.08	15	12	1	913	25	1	1.64
2016-17	Finland	WCOH	-	-	-	-	-	-	-	-				overall			
2017-18	SKA St. Petersburg	KHL	29	22	4	1	1718	45	5	1.57	15	10	5	924	25	4	1.62
2017-18	Finland	OLY	5	3	2	0	297	8	0	1.62	F	inishe	d fifth	overall			
2018-19	EDMONTON	NHL	55	25	21	6	2992	146	4	2.93	-	-	-	-	-	-	-
2019-20	EDMONTON	NHL	38	18	13	3	2117	97	1	2.75	4	1	2	209	11	0	3.16
	NHL TOTALS		97	45	35	9	5316	258	5	2.91	-	-	-	-	-	-	-
	NHL TOTALS - EDMO	NTON	93	43	34	9	5109	243	5	2.85	4	1	2	209	11	0	3.16
	AHL TOTALS		41	13	24	0	2335	132	0	3.39	3	1	1	147	7	0	2.85
	ECHL TOTALS		6	6	0	0	360	15	0	2.50	-		-	-		-	
	KHL TOTALS		184	101	58	15	10680	354	18	1.99	77	50	24	4801	131	14	1.64
	SM-LIIGA TOTALS		108	52	29	25	6216	215	14	2.04	25	10	14	1474	59	3	2.40

# MIKKO KOSKINEN I G


CATCHES: Left HEIGHT: 6'7" WEIGHT: 202 lbs

DOB: July 18, 1988 BIRTHPLACE: Vantaa, Finland HOMETOWN: Vantaa, Finland

BECAME AN OILER: Signed as an unrestricted free agent on May 1, 2018

**CONTRACT STATUS:** Signed through 2021-22

NHL INFO: New York Islanders' second round selection, 31st overall, in the 2009 NHL Draft



### 2019-20 HIGHLIGHTS

In his third NHL season, his second season with Edmonton... Appeared in 38 games, making 34 starts and posting 18 wins... Registered a save percentage of .920 or better in 19 games... Made 40+ saves in six games... Started the season with wins in his first five games... Recorded 45 saves on Mar. 9 vs. VGK... Posted his first shutout of the season posting 29 saves on Nov. 8 vs. NJD... Faced a season-high 52 shots, posting 49 saves on Oct. 16 vs. PHI. PLAYOFFS:

### CAREER HIGHLIGHTS

2018-19: His second NHL season, first with Edmonton... Posted career highs with 55 appearances, 25 wins and four shutouts... Had a seven-game winning streak at home from Nov. 1 - Dec. 14... One of 19 goaltenders in NHL history to record two shutouts in his first three starts for his new team... Became fourth Oiler goaltender to win his first three starts for the organization... Posted a 40-save shutout in his first home start as an Oiler on Nov. 1 vs. CHI... Became the sixth goaltender in Oilers history to record at least 40 saves in a shutout performance... Became the 25th goaltender in NHL history to record his first career shutout at age 30 or older... The first Oiler all-time to register a shutout in his home debut... His first win marked the third longest gaps between regular season wins by an NHL goaltender (7 years, 258 days)... In his first game as an Oiler on Oct. 27. Koskinen posted his first win as an Oiler, in a 5-3 win in Nashville, which ended a 13-game team losing streak against Nashville.... Signed a threeyear contract extention with the Oilers through 2021-22 on Jan. 21. Signed a one-year contract with the Oilers as an unrestricted free agent on May 1, 2018. 2010-11: His last NHL game was on Feb. 13, 2011 @ BUF... Posted his first career NHL win on Feb. 10, 2011 over Montreal, a 4-3 shootout victory... Saved all four shots he faced in the shootout for the win (B. Gionta, Pacioretty, Plekanec, B. Pouliot)... Made his NHL debut for the NY Islanders on Feb. 8, 2011 vs. TOR, losing 5-3. EUROPE: Played for SKA St. Petersburg in 2017-18, his fifth season in the KHL and fourth with this franchise... Helped SKA St. Petersburg reach the 2018 KHL semi-finals before being eliminated by CSKA Moscow in six games... Started all 15 playoff games for SKA St. Petersburg in 2018, posting a 1.62 GAA and a 0.944 SV%... Helped SKA St. Petersburg capture two KHL Championships, in 2015 and in 2017... Named the KHL's Best Goaltender in 2014-15 ... Acquired by SKA St. Petersburg from Sibir Novosibirsk in 2014-15 ... Joined Sibir Novosibirsk of the KHL early in the 2013-14 season... Played with KalPa in the SM-Liiga from 2011 through 2013, before starting the 2013-14 season with the Blues... In his first full season in the SM-Liiga, with the Espoo Blues in 2008-09, he posted a 1.91 GAA and a 0.932 SV% in 33 games... Joined the Blues of the SM-Liiga for the playoffs, reaching the league finals. MINOR PROFESSIONAL: Suffered an injury early in his first professional season in North America, 2009-10, missing four months of the season ... Played parts of three seasons with the AHL's Bridgeport Sound Tigers from 2009-12... Appeared in six games for the ECHL's Utah Grizzlies in 2009-10, posting a 2.45 GAA and a .924 SV%... Started the 2011-12 season with Bridgeport before being loaned to KalPa of the SM-Liiga by the NY Islanders. INTERNATIONAL: Played for Finland at the 2018 Winter Olympic Games, finishing sixth overall... An alternate goaltender with Finland at the 2016 World Cup of Hockey... Won silver medals with Finland at the 2014 and 2016 World Hockey Championships... Named to the Tournament All-Star team and named top goaltender at the 2016 World Hockey Championship. NOTES: He and wife Carolina have one child, Lucas and Oscar.

SH			

2019-20									CAREER							
NAME	W	L	W%	SA	SVS	SV%		W	L	W%	SA	SVS	SV%			
Shootouts	2	0	1.00	6	6	1.000		4	3	0.571	28	22	0.786			
MOST RECE	NTLY			0	ATE		OPP			SH	S	٧	RES			
			1	1/24	/2019		@ A	RI		3		3	W			

#### **PENALTY SHOTS**

			CAREER				
NAME	PS	SVS	%	PS	SVS	%	
Penalty Shots	-	-	n/a	- 1	-	n/a	
MOST RECENTLY	DATE	OPF	•	SHOOTER		RESULT	
	_	_		_		_	

### **OILERS FIRSTS**

FIRSTS	DATE	GAME					
First GP	10/27/18	EDM	5	@	NSH	3	W/ 24 SVS
First Win	10/27/18	EDM	5	@	NSH	3	24 SVS
First Shutout	11/1/18	EDM	4	VS.	CHI	0	40 SVS

### NHL FIRSTS

FIRSTS	DATE	GAME					
First GP	2/8/11	NYI	3	VS.	TOR	5	21 SVS, 5 GA
First Win	2/10/11	NYI	4	VS.	MTL	4	(SO)/ 37 SVS, 3 GA
First Shutout	11/1/18	EDM	4	VS.	CHI	0	40 SVS

MOSTS		MOST REC	MOST RECENTLY							
CATEGORIES	MOST	DATE	TEA	GF		OPP	GA	DETAILS		
Shots faced	52	10/16/19	EDM	6	VS.	PHI	3			
Saves	49	10/16/19	EDM	6	VS.	PHI	3			
Goals against	6 (4X)	2/6/20	EDM	3	VS.	SJS	6			
Carper chutouts	5	11/8/19	FDM	Λ	VC	NID	Λ	29 575		

STREAKS		MOST RECE	NTLY		
LONGEST PERSONAL	. STREAKS	START	TO	END	DETAILS
Win streak	5 (2X)	10/8/2019	T0	10/24/2019	
Without reg. loss	5 (2X)	10/8/2019	T0	10/24/2019	
Losing streak	4 (3X)	3/28/19	T0	4/2/19	
Winless streak	4 (3X)	3/28/19	T0	4/2/19	
Shutout sequence	108:37	12/3/18	T0	12/11/18	

CATEGORY C	AREER HIGH	SEASON	CATEGORY CAR	EER HIGH	SEASON
Games played	55	2018-19	Saves	1,405	2018-19
Minutes played	1 2,992	2018-19	Shutouts	4	2018-19
Wins	25	2018-19	Save percentage	0.917	2019-20
Shots faced	1,551	2018-19			



LARSO	NN CAKEEK 2	IAHSHUS												
				RE	GULAR S	EASON					PLAY	OFFS		
SEASON	TEAM	LEAGUE	GP	G	Α	PTS	PIM	+/-	GP	G	Α	PTS	PIM	+/-
2007-08	Skelleftea J20	Swe JE	3	0	5	5	6	n/a	-	-	-	-	-	-
2008-09	Skelleftea J20	Swe JE	26	2	7	9	28	n/a	5	0	4	4	2	-
2008-09	Skelleftea AIK	SHL	1	0	0	0	0	0	-	-	-	-	-	-
2008-09	SWE U18	WU18	6	0	2	2	4	4	Finish	ed fifth				
2009-10	Skelleftea J20	Swe JE	1	1	0	1	2	n/a	-	-	-	-	-	-
2009-10	Skelleftea AIK	SHL	49	4	13	17	18	-7	11	0	1	1	31	3
2009-10	SWE U18	WU18	5	2	1	3	12	2	Won s	ilver me	edal			
2009-10	SWE U20	WJC	6	1	3	4	0	3	Won b	ronze n	nedal			
2010-11	Skelleftea AIK	SHL	37	1	8	9	41	12	-	-	-	-	-	-
2010-11	SWE U20	WJC	6	1	3	4	4	4	Finish	ed four	th			
2011-12	NEW JERSEY	NHL	65	2	16	18	20	-7	5	1	0	1	4	3
2012-13	NEW JERSEY	NHL	37	0	6	6	12	4	-	-	-	-	-	-
2012-13	Albany	AHL	33	4	15	19	24	-1	-	-	-	-	-	-
2013-14	NEW JERSEY	NHL	26	1	2	3	12	-1	-	-	-	-	-	-
2013-14	Albany	AHL	33	3	16	19	15	6	2	4	0	0	2	-2
2014-15	NEW JERSEY	NHL	64	3	21	24	34	2	-	-	-	-	-	-
2014-15	Albany	AHL	1	0	2	2	0	1	-	-	-	-	-	-
2015-16	NEW JERSEY	NHL	82	3	15	18	77	15	-	-	-	-	-	-
2015-16	Sweden	WHC	8	1	3	4	4	-3		ed sixtl	h			
2016-17	EDMONTON	NHL	79	4	15	19	55	21	13	2	4	6	4	-4
2017-18	EDMONTON	NHL	63	4	9	13	34	10	-	-	-	-	-	-
2017-18	Sweden	WHC	10	1	2	3	10	13	Won g	old med	dal			
2018-19	EDMONTON	NHL	82	3	17	20	44	-28	-	-	-	-	-	-
2018-19	Sweden	WHC	8	1	3	4	8	6	Finish	ed fifth	overa	II		
2019-20	EDMONTON	NHL	49	1	5	6	35	0	2	0	0	0	0	-1
	NHL TOTALS		547	21	106	127	323	16	20	3	4	7	8	-2
	NHL TOTALS - ED	MONTON	273	12	46	58	168	3	15	2	4	6	4	-5
	AHL TOTALS		67	7	33	40	40	2	4	0	0	0	2	-2
	SHL TOTALS		87	5	21	26	59	5	28	0	5	5	43	-2

# ADAM LARSSON | D

SHOOTS: Right HEIGHT: 6'3" WEIGHT: 202 lbs

DOB: November 12, 1992 BIRTHPLACE: Skelleftea, Sweden HOMETOWN: Skelleftea, Sweden

BECAME AN OILER: Acquired by the Oilers in a trade from New Jersey on June 29, 2016

**CONTRACT STATUS:** Signed through 2020-21

NHL INFO: New Jersey's first round selection, fourth overall, in the 2011 NHL Draft

@AdamLarsson3

Iadam



His ninth NHL season, fourth with Edmonton... Ranked fifth on the Oilers and second among defencement in hits (112) and ranked second among Oilers defencemen in hits/60 (6.91)... Ranked fifth on the team in blocked shots (82)... Posted and average of 19:50 in ice time, ranking seventh on the team and fourth among defenceman... Tied a season-high +3 plus minus rating on Mar. 7 vs. CBJ... Recorded one goal, posted a seasonhigh in ice time (25:19) and +2 plus minus rating on Feb. 15 @ FLA... Recorded assists in three of four games (3A) from Jan. 2-9... Missed 22 games from Oct. 5-Nov. 20 with a fractured leg. PLAYOFFS: Played in two games against Chicago.

CAREER HIGHLIGHTS 2018-19: His eighth NHL season, third with Edmonton... His second season as an Oilers alternate captain... Averaged 21:37 in ice-time... Ranked second on the team, first among Oilers defencemen, with 256 hits, also a career high... Ranked third on the team with 128 blocked shots... One of only four Oilers to appear in all 82 regular season games... Had 117 shots on net, a new career high... Posted the 100th assist of his career on Mar. 26 vs. LAK... Played a season-high 28:45 on Dec. 13 @ WPG... Has reached 25+ minutes in five games to date in 2018-19... Has had four shots on goal in a game twice this year, in consecutive games (Dec. 3 @ DAL, Dec. 5 @ STL)... Had a season-high eight hits on Oct. 30 vs. MIN... Reached seven hits in a game two other times (Oct. 18 vs. BOS, Nov. 13 at MTL. 2017-18: Ranked second on the Oilers and sixth in the NHL with 239 hits, his second straight season with 200+ hits... Credited with at least one hit in 62 of his 63 games... Matched his career high with four goals in 63 games ... Ranked third on the Oilers with 140 blocked shots... Had six blocked shots in four games (Nov. 3 vs. NJD, Feb. 17 vs. ARI, Mar. 8 vs. NYI, Mar. 10 vs. MIN)... Posted his 100th career NHL point, an assist, on Mar. 24 vs. LAK... Had a season-high five shots on goal on Mar. 31 @ CGY... Had two games in which he posted a +4 plus-minus rating (Jan. 20 vs. VAN, Mar. 22 @ OTT), tying the team high for the season... Reached 25+ minutes played in six games... Played his 400th career game on Feb. 27 vs. SJS... Missed eight games for personal reasons, returning to action on Feb. 17 @ ARI .. Reached a season-high 27:47 in ice-time on Nov. 18 @ DAL.... Had a season-high 13 hits vs. NJD on Nov. 3; added one assist, a +2 plus-minus and had six blocked shots. 2016-17: Scored a career-high four goals in his first season with the Oilers, after registering three goals in 2014-15 and in 2015-16... Ranked sixth in the NHL and fourth among NHL defencemen with 253 hits during the regular season... Had a season high five shots on net on Jan. 31 vs. MIN... Had a season-high 24:09 in ice-time on Dec. 3 vs. ANA, his 300th career NHL game... Had a season-high eight hits on Nov. 17 vs. LAK... Matched a career-high with three points, all assists, on Jan. 21 @ CGY. PLAYOFFS: Played a career-high 44:58 @ ANA on May 5 in the second round of the NHL playoffs... Had his first career two-goal game and second three-point game (2G, 1A) in the playoffs, on Apr. 26 @ ANA. 2015-16: Played with the New Jersey Devils from 2011-16. 2014-15: Set career highs with 24 points and 21 assists in 64 games with the Devils. 2013-14: Registered his first game-winning goal on Nov. 16 vs. PIT... The second shooter for New Jersey in a shootout on Apr. 10 at OTT, unable to score on Robin Lehner - his first and only shootout participation to date in his NHL career. 2011-12: Tied for second among rookie NHL defenceman with 16 assists in 2011-12... Tied a franchise record among first-year defenceman (S. Niedermayer, B. Driver), with points in five straight games (Nov. 19-26). MINOR PROFESSIONAL: Appeared in 67 games with the AHL's Albany Devils over three seasons, posting 40 points. EUROPE: Played with Skelleftea AIK in the SHL from 2009-11, also appearing in one game in 2008-09, when he was 16 years old... A finalist for SHL Rookie of the Year in 2010-11, losing out to future NHL defenceman Mattias Ekholm... Equalled a single-season record for a defenceman under the age of 18 years old in 2009-10, with 17 points, tying a record held by former NY Islanders' defenceman Tomas Jonsson in 1977-78. INTERNATIONAL: Won a gold medal with Sweden at the 2018 World Hockey Championship, where he was named to the Tournament All-Star Team... Has played for Sweden at three World Hockey Championships (2016, 2018, 2019), two World Junior Hockey Championships (2010, 2011) and two World U18 Hockey Championships (2009, 2010).

### SHOOTOUTS/ PENALTY SHOTS

		2019-2		CAREER			
NAME	G	A	%	G	A	%	
Shootouts	0	0	0.0	0	0	0.0	
Penalty Shots	0	0	0.0	0	0	0.0	

### **OILER FIRSTS**

FIRSTS	DATE	GAME					
First GP:	10/12/16	EDM	7	VS.	CGY	4	21:20 TOI
First Assist:	10/28/16	EDM	2	@	VAN	0	1A
First Goal:	11/3/16	EDM	3	@	NYR	5	1G, 1A
First Goal details	vs Henrik I	undavis	t @	8.49	of ne	ind 3	

### NHL FIRSTS

FIRSTS	DATE	GAME					
First GP:	10/08/11	NJD	0	VS.	PHI	3	21:46 TOI
First Assist:	11/02/11	NJD	3	VS.	TOR	5	1A
First Goal:	11/11/11	NJD	1	VS.	WSH	3	1G
First Goal details:							

MOSTS		MOST RECENTLY								
CATEGORIES	MOST	DATE	TEA	GF		OPP	GA	DETAILS		
Goals	1 (20X)	2/19/19	EDM		VS.	ARI		1G		
Assists	3 (2X)	1/21/17	EDM	7	@	CGY	3	3A		
Points	3 (2X)	1/21/17	EDM	7	@	CGY	3	3A		
Shots on goal	6	2/19/19	EDM	2	VS.	ARI	3	(OT)		
Penalty minutes	17 (2X)	12/13/15	NJD	0	@	NYI	4			
Hat tricks	0									
Multi-point game	es 6	3/26/19	EDM	3	VS.	LAK	5	(OT)/2A		

STREAKS		MOST REC	ENTLY		
LONGEST PE	RSONAL STREAKS	START	TO	END	DETAILS
Goals	-	-	T0	-	-
Assists	4 (1X)	11/19/11	T0	11/25/11	4A
Points	5 (1X)	11/19/11	T0	11/26/11	1G, 4A

CATEGORY CAREE	R HIGH	SEASON	CATEGORY CAREER	HIGH	SEASON
Games played 82	(2X)	2018-19	Game-winning goals	1 (4X)	2017-18
Goals	4	2016-17	Overtime goals	1	2015-16
Assists	21	2014-15	Shots on net	117	2018-19
Points	24	2014-15	Hits	256	2018-19
Penalty minutes	77	2015-16	Blocked shots	160	2016-17
Plus-minus	+21	2016-17	Takeaways	28	2016-17
Power play goals	-	-	Faceoffs	-	-
Power play points	4	2011-12	Faceoff wins	-	-
Shorthanded goals	-	-			
Shorthanded points	3	2014-15			



McDAV	ID CAREER S	TATISTICS												
				RI	EGULAR S	EASON					PLAY	OFFS		
SEASON	TEAM	LEAGUE	GP	G	Α	PTS	PIM	+/-	GP	G	Α	PTS	PIM	+/-
2012-13	Erie	OHL	63	25	41	66	36	-24	-	-	-	-	-	-
2012-13	CAN U18	WU18	7	8	6	14	2	8	Won	Gold m	edal			
2013-14	Erie	OHL	56	28	71	99	20	47	14	4	15	19	2	-1
2013-14	CAN U20	WJHC	7	1	3	4	4	0	Finis	hed in t	ourth	place		
2014-15	Erie	OHL	47	44	76	120	48	60	20	21	28	49	12	12
2014-15	CAN U20	WJHC	7	3	8	11	0	8	Won	Gold m	edal			
2015-16	EDMONTON	NHL	45	16	32	48	18	-1	-	-	-	-	-	-
2015-16	Canada	WHC	10	1	8	9	6	3	Won	Gold m	edal			
2016-17	North America	WCOH	3	0	3	3	4	1	Finis	hed fift	h overa	all		
2016-17	EDMONTON	NHL	82	30	70	100	26	27	13	5	4	9	2	3
2017-18	EDMONTON	NHL	82	41	67	108	26	20	-	-	-	-	-	-
2017-18	Canada	WHC	10	5	12	17	10	6	Fir	ished f	ourth (	overall		
2018-19	EDMONTON	NHL	78	41	75	116	20	3	-	-	-	-	-	-
2019-20	EDMONTON	NHL	64	34	63	97	28	-6	4	5	4	9	2	1
	NHL TOTALS		351	162	307	469	118	43	17	10	8	18	4	4

# CONNOR McDAVID | C

SHOOTS: Left HEIGHT: 6'1" WEIGHT: 196 lbs

DOB: January 13, 1997 BIRTHPLACE: Richmond Hill, ON HOMETOWN: Newmarket, ON

BECAME AN OILER: Edmonton's first round selection, 1st overall, in the 2015 NHL Draft

CONTRACT STATUS: Signed through 2025-26

NHL INFO: Edmonton's first round selection, 1st overall, in the 2015 NHL Draft







In his fifth NHL season, fourth as team captain of the Oilers... Posted his 450th career NHL point on Feb. 1 vs. CGY, becoming the fifth youngest player in NHL history to reach the 450-point mark... Combined with teammate Leon Draisaitl for 5+ point games on Mar. 2 @ NSH and on Nov. 14 vs. COL... On Jan. 9th, McDavid reached 70 points in his 46th game of the season, which is also how many games he took to reach 70 points in 2018-19 (the last player to reach 70 points in 46 games or fewer in consecutive seasons was Jaromir Jagr in 1998-99 and 1999-00)... Played in the 2020 NHL All-Star Game, where he was voted as captain of Team Pacific for a fourth consecutive season... Scored a hat trick and career high 6 points on Nov. 14 vs. COL...Scored a hat trick on Nov. 10 at ANA... Played in his 300th NHL game on Oct. 29 @ DET... Missed six games to injury and one game to illness. PLAYOFFS: Posted nine points (56, 4A) and a +1 plus/minus in four games against Chicago.

#### CAREER HIGHLIGHTS

2018-19: His fourth NHL season, all with Edmonton, third as team captan... Finished second in the NHL scoring race, with 115 points... Set career bests with 115 points and 75 assists, while tying his career best of 41 goals in a season... Led the Oilers with 99 takeaways, third in the NHL... Tied for second in the NHL with nine game-winning goals (also a career best), including three overtime goals... Reached 100 points for a third consecutive year... Had 36 multiple-point games, second most in the NHL... Now has 110 career multiple-point games... Averaged 22:50 in ice-time, most among forwards in the NHL... Was held without a point in only 11 games... Had eight point scoring streaks of 5+ games, including a 12-game streak, two eight-game streaks, one seven-game streak, two six-game streaks and one two five-game streaks... Voted captain of Team Pacific for the 2019 NHL All-Star Game... Named NHL Second Star of the Week on Oct. 22... Reached 300 career points on Dec. 13 @ WPG... Had points (3G, 7A, 10 PTS) in six consecutive games from Nov. 13-27... Scored his 100th career goal in his 230th NHL game, on Nov. 20 @ SJS... On Oct. 16 @ WPG, he became the first player in NHL history to record a point on nine consecutive team goals to begin a season... Had points in eight consecutive games (5G, 7A, 11 PTS) from Oct. 23-Nov. 5). 2017-18: Won the NHL scoring race with 108 points in 82 games, capturing the Art Ross Trophy... Led the NHL with 84 even strength points and 35 even strength goals... His 84 even strength points were the most by one player since 1995-96 (Jaromir Jagr, 95)... Led the NHL with 111 takeaways... One of only four Oilers to play in all 82 games... Led the Oilers in goals (41), assists (67) and plus-minus rating (+20)... Tied for sixth in the NHL, drawing 35 penalties... Reached 100+ pts for a second season with three points on Mar. 27 vs. CBJ... First player to get back-to-back 100+ point seasons since Alex Ovechkin and Sidney Crosby achieved in 2009-10... The seventh player in NHL history to record multiple 100-pt seasons by the age of 21... First Oilers player with 100+ points in back-to-back seasons since Wayne Gretzky and Mark Messier in 1986-88... One of only 59 players to record at least two 100 point seasons in NHL history... Played in his 200th game vs. CAR on Mar. 20 ... First Oiler since Petr Klima in 2000-01 to post three hat tricks in one season... Played in 2018 NHL All-Star Game, posting four assists & winning the Fastest Skater competition... Reached 200 career points on Jan. 13 vs. VGK, with two assists, on his 21st birthday... First Oiler in franchise history with a hat trick in season opener, Oct. 4 vs. CGY... Had a 15-game scoring streak from Mar. 14 through Oct. 4, 2017, posting 23 points (7G, 16A) over those 15 games... Played for Canada at the 2018 World Hockey Championship in Denmark, finishing fourth overall... Served as team captain and led Canada in scoring. 2016-17: Led the NHL in scoring with 100 points (30G, 70A) in 82 games, winning his first Art Ross Trophy; Also led the league with 70 assists... First Oiler to reach 100 points in a season since Doug Weight in 1995-96... Led the NHL with 30 multi-point game... Won the Hart Trophy, awarded to the players judged to be the most valuable to his team, the third youngest player to win this award in NHL history... Also won the Ted Lindsay Award, which goes to the "most outstanding player" in the NHL, as voted by the members of the NHLPA, also the third youngest player in NHL history... Led or co-led the NHL in scoring from Nov. 22 through to the end of the season... Registered his first career NHL hat trick on Nov. 19 @ DAL... Named team captain prior to the 2016-17 season. becoming the youngest captain in NHL history (19 years, 166 days). PLAYOFFS: Made his NHL post-season debut on Apr. 12 vs. SJS... A career high 35:43 TOI on May 5 vs. ANA. 2015-16: Led all NHL rookies in points per game (1.07) in 2015-16, ranking fourth overall in the NHL. AMATEUR: Played with the OHL's Erie Otters from 2012-15, the third player to be granted 'exceptional player' status by Hockey Canada, after John Tavares and Aaron Ekblad... Erie's first round selection, first overall, in the 2012 OHL Priority Selection. INTERNATIONAL: Captained Team North America at the 2016 World Cup of Hockey ... Won gold with Canada at the 2016 IIHF World Hockey Championship and the 2015 World Junior Hockey Championship in Montreal/Toronto... Was only the sixth 16-year-old alltime to earn a roster spot for Canada's National Junior Team in 2013-14, and first since Sidney Crosby at the 2004 WJHC... Helped Canada win gold at the 2013 U18 World Hockey Championship in Sochi, Russia, leading the team and tournament in scoring as a double underaged player (15 years old).

#### SHOOTOUTS/ PENALTY SHOTS

		2019-		AREER		
NAME	G	Α	%	G	A	%
Shootouts	1	4	25.0	9	20	45.0
Penalty Shots	0	1	0.0	1	4	25.3

#### **OILER FIRSTS**

FIRSTS	DATE	GAME						
First GP:	10/8/15	EDM	1	@	STL	3		
First Assist:	10/17/15	EDM	5	@	CGY	2		
First Goal:	10/13/15	EDM	2	@	DAL	4		
First Goal details:	vs. Kari Leh	ntonen @	12	:18 o	f perio	d 2		

#### **NHL FIRSTS**

MILE I INCOLO						
FIRSTS	DATE	GAME				
First GP:	10/8/15	EDM	1	@	STL	3
First Assist:	10/17/15	EDM	5	@	CGY	2
First Goal:	10/13/15	EDM	2	@	DAL	4
First Goal details:	vs. Kari Leh	ntonen @	12	:18 o	f perio	d 2

MOSTS		MOST RECENTLY						
CATEGORIES	MOST	DATE	TEA	GF		OPP	GA	DETAILS
Goals	4 (1X)	2/5/18	EDM	6	VS.	TBL	2	4G, 1A
Assists	4 (2X)	3/2/20	EDM	8	@	NSH	3	1G, 4A
Points	6 (1X)	11/14/19	EDM	6	VS.	COL	2	3G, 3A
Shots on goal	9 (3X)	3/8/18	EDM	2	VS.	NYI	1	(S0)
Penalty minutes	10 (1X)	1/25/18	EDM	4	VS.	CGY	3	(S0)
Hat tricks	6	11/14/19	EDM	6	VS.	COL	2	3G, 3A
Multi-point game	s 134	3/2/20	EDM	8	@	NSH	3	1G, 4A

STREAKS		MOST REC	ENTLY		
LONGEST PER	SONAL STREAKS	START	TO	END	DETAILS
Goals	4 (2X)	3/21/19	T0	3/28/19	4G, 5A
Assists	7 (2X)	2/25/18	T0	3/10/18	6G, 7A
Points	15 (1X)	3/14/17	TO	10/4/17	10G, 18A

CATEGORY C	AREER HIGH	SEASON	CATEGORY CAI	REER HIGH	SEASON
Games played	82	2016-17, 2017-18	Game-winning g	oals 9	2018-19
Goals	41 (2X)	2018-19	Overtime goals	3	2018-19
Assists	75	2018-19	Shots on net	274	2017-18
Points	116	2018-19	Hits	39	2018-19
Penalty minute	es 28	2019-20	Blocked shots	46	2017-18
Plus-minus	+27	2016-17	Takeaways	111	2017-18
Power play goa	als 11	2019-20	Faceoffs	1,268	2016-17
Power play poi	nts 43	2019-20	Faceoff wins	556	2016-17
Shorthanded g	oals 1 (3X)	2018-19			
Shorthanded p	oints 4	2017-18			



NEAL C	AREER STATI	ISTICS												
				RE	EGULAR S	EASON					PLAY	OFFS		
SEASON	TEAM	LEAGUE	GP	G	Α	PTS	PIM	+/-	GP	G	Α	PTS	PIM	+/-
2003-04	Bowmanville	0PJHL	43	28	27	55	54	n/a	15	12	3	15	22	n/a
2003-04	Plymouth	OHL	9	2	4	6	0	1	-	-	-	-	-	-
2004-05	Plymouth	OHL	67	18	26	4	32	-5	4	1	1	2	6	0
2004-05	CAN U18	WU18	6	1	1	2	6	-1	Won	silver n	nedal			
2005-06	Plymouth	OHL	66	21	37	58	109	1	13	9	7	16	33	5
2006-07	Plymouth	OHL	45	27	38	65	94	28	20	13	12	25	54	7
2006-07	CAN U20	WJHC	6	0	0	0	8	0	Won	gold m	edal			
2006-07	Plymouth	MemCup	5	5	1	6	42	-2	Finis	hed thi	rd over	all		
2007-08	lowa	AHL	62	18	19	37	63	1	-	-	-	-	-	-
2008-09	DALLAS	NHL	77	24	13	37	51	-11	-	-	-	-	-	-
2008-09	Manitoba	AHL	5	4	1	5	2	4	-	-	-	-	-	-
2008-09	Canada	WHC	3	1	2	3	2	4	Won	silver n	nedal			
2009-10	DALLAS	NHL	78	27	28	55	64	-5	-	-	-	-		_
2010-11	DALLAS	NHL	59	21	18	39	60	8	-	-	-	-	-	-
2010-11	PITTSBURGH	NHL	20	1	5	6	6	-1	7	1	1	2	6	-1
2010-11	Canada	WHC	6	2	3	5	10	3		hed fift	h overa			
2011-12	PITTSBURGH	NHL	80	40	41	81	87	6	5	2	4	6	12	-3
2012-13	PITTSBURGH	NHL	40	21	15	36	26	5	13	6	4	10	8	-3
2013-14	NASHVILLE	NHL	59	27	34	61	55	15	13	2	2	4	24	2
2014-15	NASHVILLE	NHL	67	23	14	37	57	12	6	4	1	5	8	0
2015-16	NASHVILLE	NHL	82	31	27	58	65	27	14	4	4	8	8	1
2016-17	NASHVILLE	NHL	70	23	18	41	35	-10	22	6	3	9	14	-8
2017-18	VEGAS	NHL	71	25	19	44	24	-11	20	6	5	11	12	-
2018-19	CALGARY	NHL	63	7	12	19	28	-5	4	0	0	0	0	-3
2019-20	EDMONTON	NHL	55	19	12	31	12	-20	4	2	1	3	0	3
	NHL TOTALS		821	289	256	545	570	10	108	33	25	58	92	-12
	NHL TOTALS - ED	DMONTON	55	19	12	31	12	-20	4	2	1	3	0	3
	AHL TOTALS		67	22	20	42	65	5	-	-	-	-	-	-

# JAMES NEAL | LW/RW

SHOOTS: Left HEIGHT: 6'3" WEIGHT: 213 lbs

DOB: September 3, 1987 BIRTHPLACE: Whitby, ON HOMETOWN: Whitby, ON

BECAME AN OILER: Acquired in a trade with Calgary on July 19, 2019 in exchange for Milan Lucic

**CONTRACT STATUS:** Signed through 2022-23

NHL INFO: Dallas' second round selection, 33rd overall, in the 2005 NHL Draft



#### 2019-20 HIGHLIGHTS

His 12th NHL season, first with Edmonton... Ranked fourth on the team in goals (19), second in power play goals (12), fifth in power play points (17) and seventh in points (31)... His 12 power play goals ranked sixth in the NHL... Recorded four multi-point games... Recorded his second hat-trick of the season and tied a season-high 4-point game (3G, 1A) on Dec. 31 vs. NYR... Posted his third multipoint game (1G, 1A) of the sesaon on Dec. 12 @ MIN... Registered a 3-game point streak (3A) from Dec. 1-6... Recorded a 3-game point streak (2G, 1) from Oct. 14-18... Scored seven goals in three games from Oct. 5-10... Scored his first hat trick (8th career) as an Oiler and first career 4-goal game on Oct. 8 @ NYI, becoming the 11th player in Oilers history to post a 4-goal game... Scored his first goal as an Oiler and first multi-goal game of the season on Oct. 5 vs. LAK... Acquired in a trade with Calgary on July 19, 2019 in exchange for Milan Lucic. PLAYOFFS: Recorded three points (2G, 1A) and a +3 plus/minus in four games against Chicago.

#### **CAREER HIGHLIGHTS**

2018-19: His 11th NHL season, first with Calgary... Missed 14 games from Feb. 16 through Mar. 16 with a lower body injury... Made his Calgary Flames debut on Oct. 3 at VAN... Recorded his 500th career NHL point on Nov. 25 vs. ARI... Reached the playoffs for the eighth consecutive year and for the ninth time in 11 years... Appeared in his 100th career NHL playoff game on June 7 vs. WAS... Signed as an unrestricted free agent by Calgary on Jul. 2. 2017-18: An alternate captain with the expansion Vegas franchise... Reached 20 goals for a tenth consecutive NHL season... Played in the 2018 NHL All-Star Game... 2016-17: His third season with Nashville, all as an alternate captain... 2015-16: Posted his 400th career point, an assist, on Mar. 21 vs. LAK... Played in his 500th NHL game on Nov. 23 vs. NYR... Played in the 2016 NHL All-Star Game... 2014-15: Recorded a natural hat trick, his fifth career hat trick, on Oct. 23 in a 3-2 win vs. CHI... 2011-12: Named to the NHL First All-Star Team... Set career highs with 41 goals, 40 assists and 81 points... Led the NHL with 18 powerplay goals... Played in the 2012 NHL All-Star Game. 2010-11: His first NHL playoff goal was a game-winning goal in double-overtime of Game #4 of the 2011 Eastern Conference Quarterfinals vs. TBL... 2008-09: Ranked second among NHL rookies in goals (24) and 11th in points (37)... Scored his first NHL goal in his first NHL game on Oct. 10 vs. CBJ... Played in the NHL Young Stars Game during the All-Star Weekend... AMATEUR: Played with the OHL's Plymouth Whalers from 2004-2007... Helped Plymouth capture the 2007 OHL Championship... Named to the OHL First All-Star Team and the CHL Second All-Star Team in 2006-07... INTERNATIONAL: Has played for Canada in five world championships, winning gold at the 2007 World Junior Hockey Championship in Leksand, Sweden, and silver medals at the 2005 World U18 Hockey Championship and the 2009 World Hockey Championship... Also played for Canada at the 2011 World Hockey Championship. NOTES: His brother Michael was drafted by Dallas in the fifth round, 149th overall, of the 2007 NHL Draft.

SHOOTO		

			CAREER			
NAME	G	A	%	G	A	%
Shootouts	0	0	n/a	17	51	33.3
Penalty Shots	0	0	0.0	0	0	0.0

#### **OILER FIRSTS**

FIRSTS	DATE	GAME					
First GP:	10/16/2019	EDM	6	VS.	PHI	3	1A
First Assist:	10/5/2019	EDM	6	VS.	LAK	5	2G
First Goal:	10/5/2019	EDM	6	VS.	LAK	5	
First Goal details:	vs. Jonathan	quick (	@1	0:23 (	of peri	od 1	

#### NHL FIRSTS

FIRSTS	DATE	GAME					
First GP:	10/10/08	DAL	4	VS.	CBJ	5	OT/ TOI 16:13
First Assist:	10/15/08	DAL	6	VS.	NJD	4	
First Goal:	10/10/08	DAL	4	VS.	CBJ	5	OT
First Goal details:	vs. Pascal I	Leclaire (	@ 8	:04 o	f perio	d 2	

MOSTS		MOST REC						
CATEGORIES	MOST	DATE	TEA	GF		OPP	GA	DETAILS
Goals	4	10/8/19	EDM	5	@	NYI	2	4G
Assists	4	3/22/12	PIT	5	VS.	NSH	1	4A
Points	5	12/29/13	PIT	5	@	CBJ	3	3G, 2A
Shots on goal	12	3/27/12	PIT	3	VS.	NYI	5	2G
Penalty minutes	19 (2X)	1/26/11	DAL	3	VS.	EDM	1	
Hat tricks	8	12/31/19	EDM	7	VS.	NYR	5	3G, 1A
Multi-point game	s 112	12/31/19	EDM	7	VS.	NYR	5	3G, 1A

STREAKS		MOST REC	ENTLY		
LONGEST PERSONAL S	STREAKS	START	TO	END	DETAILS
Goals	6	11/5/16	T0	11/17/16	7G
Assists	6	3/29/16	T0	4/9/16	6A
Points	8	12/8/11	T0	12/27/11	7G, 4A

CATEGORY CAREE	R HIGH	SEASON	CATEGORY CARE	ER HIGH	I SEASON
Games played	82	2016-17	Game-winning goals	6 (3X)	2017-18
Goals	40	2011-12	Overtime goals	3	2013-14
Assists	41	2011-12	Shots on net	329	2011-12
Points	81	2011-12	Hits	262	2008-09
Penalty minutes	87	2011-12	Blocked shots	33	2008-09
Plus-minus	+27	2015-16	Takeaways	33	2008-09, 2013-14
Power play goals	18	2011-12	Faceoffs	131	2013-14
Power play points	30	2011-12	Faceoff wins	62	2013-14
Shorthanded goals	1	2009-10			
Shorthanded points	2	2009-10			



<b>NUGENT-HOPKINS CAREER STATISTI</b>	CS
---------------------------------------	----

REGULAR SEASON											PLAY	OFFS		
SEASON	TEAM	LEAGUE	GP	G	Α	PTS	PIM	+/-	GP	G	Α	PTS	PIM	+/-
2008-09	Red Deer	WHL	5	2	4	6	0	-6	-	-	-	-	-	-
2009-10	Red Deer	WHL	67	24	41	65	28	-4	4	0	2	2	0	-2
2010-11	CAN U18	HLINKA	5	5	2	7	6	8	Won	gold me	edal			
2010-11	Red Deer	WHL	69	31	75	106	51	30	9	4	7	11	6	-3
2011-12	EDMONTON	NHL	62	18	34	52	16	-2	-	-	-	-	-	-
2011-12	Canada	WHC	8	4	2	6	4	2	Finis	hed fift	h overa	all		
2012-13	EDMONTON	NHL	40	4	20	24	8	3	-	-	-	-	-	-
2012-13	Oklahoma City	AHL	19	8	12	20	6	7	-	-	-	-	-	-
2012-13	CAN U20	WJC	6	4	11	15	4	6	-	-	-	-	-	-
2013-14	EDMONTON	NHL	80	19	37	56	26	-12	-	-	-	-	-	-
2014-15	EDMONTON	NHL	76	24	32	56	25	-12	-	-	-	-	-	-
2015-16	EDMONTON	NHL	55	12	22	34	18	-9	-	-	-	-	-	-
2016-17	North America	WCOH	3	1	2	3	2	1	Finis	hed fift	h overa	all		
2016-17	EDMONTON	NHL	82	18	25	43	29	-10	13	0	4	4	2	-3
2017-18	EDMONTON	NHL	62	24	24	48	20	10	-	-	-	-	-	-
2017-18	Canada	WHC	10	5	3	8	2	5	Finis	hed fou	rth ove	erall		
2018-19	EDMONTON	NHL	82	28	41	69	26	-13	-	-	-	-	-	-
2019-20	EDMONTON	NHL	65	22	39	61	33	1	4	2	6	8	0	-2
	NHL TOTALS		604	169	274	443	201	-44	17	2	10	12	2	-5
	AHL TOTALS		19	8	12	20	6	7	-	-	-	-	-	

# RYAN NUGENT-HOPKINS | C

SHOOTS: Left HEIGHT: 6'0" WEIGHT: 188 lbs

DOB: April 12, 1993 BIRTHPLACE: Burnaby, BC HOMETOWN: Burnaby, BC

BECAME AN OILER: Edmonton's first round, first overall, in the 2011 NHL Draft

**CONTRACT STATUS:** Signed through 2020-21

NHL INFO: Edmonton's first round, first overall, in the 2011 NHL Draft

**m** @rnh\_93



His ninth NHL season, all with Edmonton, seventh as an alternate captain... Ranked third on the Oilers in points (61), goals (22), assists (39) and plus/minus rating (+1)... Posted 18 multipoint games and four game winning goals... Ranked third among Oilers forwards in average time on ice (20-28) and third in total shorthanded time-on-ice (111:11), helping the team rank second league-wide in penalty-killing efficiency... Ranked third on the team in shots (172)... Posted a faceoff percentage of 50.7%, winning 205 of 404, a career-best. Recorded back-to-back 3-point games on Feb. 29 & Mar. 2, as a part of a six game point streak totaling 11 points (4G, 7A)... Registered a 4-game point streak totaling 6 points (3G, 3A) and a 3-point (2G, 1A) game on Feb. 21 vs. MIN... Recorded a season-high 28-04 of ice time and one assist on Feb. 19 vs. BOS... Posted a season-high 8-game point streak totalling 12 points (5G, 7A) Jan. 6-Feb. 1... Registered a season-high 4-3 rating and two assists on Jan. 31 vs. STL... Notched a season-high 4-point (1G, 3A) game on Dec. 31 vs. NYR. PLAYOFFS: Posted eight points (2G, 6A) i four games against Chicago.

#### **CAREER HIGHLIGHTS**

2018-19: His eighth NHL season with Edmonton, sixth as an alternate captain... Set new career highs with 69 points, 28 goals and 42 assists... Finished third in team scoring, goals and assists... Had a career high 208 shots on net... Also had a career high eight power play goals, 26 power play points and 40 blocked shots... Had 17 multiple-point games, giving him 84 career multiple-point games... Averaged 20:06 in ice-time... Played a season high 27:02 on Oct. 20 vs. NSH... One of only four Oilers to appear in all 82 regular season games... Ranked third on the team with 59 takeaways... Had a +3 plus-minus rating in two games, on Mar. 26 vs. LAK and on Oct. 16 @ WPG... Had a season high seven shots on net on Feb. 16 @ NYI... Appeared in his 500th NHL game on Jan. 8 @ SJS, posting one assist, a +1 plusminus rating in a 7-2 loss... Had ten points in ten games (6G, 4A) from Dec. 11-Jan. 2. 2017-18: The Oilers nomination for the King Clancy Memorial Trophy, which is awarded to the player that best exemplifies leadership qualities and has given back to the community... Ranked third in team scoring and goals scored, with 48 points and 24 goals, despite missing a total of 20 games to injury... Matched his career-high with 24 goals... Had 12 multiple-point games, including two three-point games: Dec. 29 vs. CHI (1G, 2A) and Mar. 22 @ OTT (1G, 2A)... Had two game-winning goals on Nov. 28 vs. ARI (OT) and on Mar. 22 @ OTT... Posted a +4 plus-minus rating on Mar. 22 @ OTT, tying the team season-high... Reached a season-high 22:29 in ice-time on Mar. 13 @ CGY... Registered his 300th career point on Mar. 10 vs. MIN, one of eight players in franchise history to reach 300 points before the age of 25 years old... Had a season-high seven shots on net on Dec. 10 @ TOR... Missed 18 games due to an upper body injury... Scored his 100th career NHL goal on Nov. 1 vs. PIT... Played in 400th career NHL game on Oct. 17 vs. CAR. 2016-17: One of six Oilers to appear in all 82 games of the regular season... Had four game-winning goals, including one overtime goal... One of only four Oilers to reach 200 shots on net... Ranked third on the team with 48 takeaways... Led the team in faceoffs (1,268) and faceoff wins (556). PLAYOFFS: Had four takeaways on Apr. 14 in Game 2 of the first round vs. San Jose... Won 12/19 faceoffs (63.1%) in Game 6 of the conference semi-finals vs. Anaheim, on May 7. 2015-16: Missed 27 games due to injury... 2014-15: Matched his career-best with 56 points ... Represented Oilers at 2015 NHL All-Star Game... Scored his second career hat trick and posted four points (3G, 1A) on Mar. 8, 2015 at CAR... Named alternate captain. 2013-14: Posted career-highs in points (56), assists (37), power play goals (6), shots (178) and tied a career high in goals (19)... 2011-12: A finalist for the Calder Memorial Trophy in 2011-12... Named to the 2012 NHL All-Rookie Team... Finished the season tied for first in NHL rookie scoring and third in team scoring... Named NHL Rookie of the Month in October and November... Posted five assists on Nov. 19, 2011 vs. CHI (first rookie since John Tavares to record five points and first 18-yearold in NHL history to record 5 assists)... Scored a goal in his first NHL game, on Oct. 9 vs. Pittsburgh. AMATEUR: Played two seasons with the WHL's Red Deer Rebels... Named to 2010-11 WHL East First All-Star Team... Led Red Deer in scoring in 2010-11... Named the WHL Rookie of the Year in the WHL in 2009-10... Red Deer's first round selection, first overall, in the 2008 WHL Bantam Draft. INTERNATIONAL: Represented Team North America at the 2016 World Cup of Hockey... Played for Team Canada at the 2013 World Junior Hockey Championship, where he served as the captain and led the team in scoring... Was named top forward and voted to the tournament All-Star team at the 2013 World Junior Hockey Championship... Won a gold medal with Canada's National Under-18 Team at the 2010 Ivan Hlinka Memorial Tournament in which he served as an alternate captain on the team ... Scored the only goal in the championship game at the Hlinka Memorial Tournament (now the Hlinka Gretzky Cup). NOTES: Married, wife's name is Breanne.

SHOOT	NIITC/	DENIA	I TV (	PHOTO
NHIIIIII	IIII I 🔨	PENA	111	NHIII
311001	0010/	I LIM		JIIO I (

		2019-2		CAREER				
NAME	G	A	%	G	A	%		
Shootouts	0	3	0.0	10	31	32.3		
Penalty Shots	0	0	n/a	0	0	n/a		

#### **OILER FIRSTS**

FIRSTS	DATE	GAME					
First GP:	10/9/11	EDM	2	VS.	PIT	1	17:04 TOI, 1G
First Assist:	10/17/11	EDM	3	VS.	NSH	1	1A
First Goal:	10/9/11	EDM	2	VS.	PIT	1	1G
First Goal details:	vs. Brent Jo	ohnson @	0 15	5:05 d	of perio	nd 3	

#### NHL FIRSTS

FIRSTS	DATE	GAME					
First GP:	10/9/11	EDM	2	VS.	PIT	1	17:04 TOI, 1G
First Assist:	10/17/11	EDM	3	VS.	NSH	1	1A
First Goal:	10/9/11	EDM	2	VS.	PIT	1	1G
First Goal details:	vs. Brent Jo	hnson @	0 15	:05 o	of perio	od 3	

MOSTS		MOST REC	ENTLY					
CATEGORIES	MOST	DATE	TEA	GF		OPP	GA	DETAILS
Goals	3 (3X)	3/26/19	EDM	8	VS.	LAK	4	3G
Assists	5 (1X)	11/19/11	EDM	9	VS.	CHI	2	5A
Points	5 (1X)	11/19/11	EDM	9	VS.	CHI	2	5A
Shots on goal	8 (1X)	4/22/14	EDM	4	@	VAN	5	(S0)
Penalty minutes	7 (2X)	1/29/20	EDM	3	VS.	CGY	4	(S0)
Hat tricks	3	3/26/19	EDM	8	VS.	LAK	4	3G
Multi-point games	103	3/3/2020	EDM	2	@	DAL	1	1G, 1A

STREAKS		MOST RECI	ENTLY		
LONGEST PERSO	ONAL STREAKS	START	TO	END	DETAILS
Goals	3 (4X)	1/9/2020	T0	1/14/2020	4G
Assists	4 (2X)	2/8/2020	T0	2/15/2020	6A
Points	8 (1X)	1/6/2020	T0	2/1/2020	5G, 7A

CATEGORY CAREE	R HIGH	SEASON	CATEGORY CAREE	R HIGH	SEASON
Games played	82 (2X)	2018-19	Game-winning goal	s 4 (3X)	2019-20
Goals	28	2018-19	Overtime goals	1 (4X)	2017-18
Assists	41	2018-19	Shots on net	208	2018-19
Points	69	2018-19	Hits	92	2014-15
Penalty minutes	33	2019-20	Blocked shots	44	2019-20
Plus-minus	+10	2017-18	Takeaways	63	2013-14
Power play goals	8	2018-19	Faceoffs	1,356	2014-15
Power play points	26	2018-19	Faceoff wins	620	2014-15
Shorthanded goals	2	2017-18			
Shorthanded points	3 (2X)	2018-19			



NURSE	CAREER STAT	ISTICS												
				RE	GULAR S	EASON					PLAY	OFFS		
SEASON	TEAM	LEAGUE	GP	G	Α	PTS	PIM	+/-	GP	G	Α	PTS	PIM	+/-
2010-11	St. Michael's	OJHL	2	0	0	0	4	-	-	-	-	-	-	-
2011-12	Sault Ste. Marie	OHL	53	1	9	10	61	-15	-	-	-	-	-	-
2011-12	CAN U18	WU18	7	0	0	0	14	4		a bronze		al		
2012-13	CAN U18	HLINKA	5	0	0	0	4	2	Won	a gold r	nedal			
2012-13	Sault Ste. Marie	OHL	68	12	29	41	116	15	6	1	3	4	6	-1
2013-14	Sault Ste. Marie	OHL	64	13	37	50	91	1	9	3	5	8	12	-2
2013-14	Oklahoma City	AHL	4	0	1	1	0	-1	3	0	1	1	7	1
2014-15	EDMONTON	NHL	2	0	0	0	0	-2	-	-	-	-	-	
2014-15	Sault Ste. Marie	OHL	36	10	23	33	58	18	14	3	5	8	26	9
2014-15	Oklahoma City	AHL	0	0	0	0	0	0	4	0	4	4	4	3
2014-15	CAN U20	WJC	7	0	1	1	6	8	Won	a gold r	nedal			
2015-16	EDMONTON	NHL	69	3	7	10	60	-13	-	-	-	-	-	_
2015-16	Bakersfield	AHL	9	0	2	2	7	2	-	-	-	-	-	
2016-17	EDMONTON	NHL	44	5	6	11	33	0	13	0	2	2	6	0
2017-18	EDMONTON	NHL	82	6	20	26	67	15	-	-	-	-	-	_
2017-18	Canada	WHC	10	0	1	1	4	-1	Finis	hed fou	rth ove	rall		
2018-19	EDMONTON	NHL	82	10	31	41	87	-5	-	-	-	-	-	_
2018-19	Canada	WHC	10	2	2	4	8	8	Won :	silver m	edal			
2019-20	EDMONTON	NHL	71	5	28	33	48	-2	4	0	2	2	6	-3
	NHL TOTALS		350	29	92	121	295	-7	17	0	4	4	12	-3
	AHL TOTALS		13	0	3	3	7	1	7	0	5	5	11	4

# DARNELL NURSE | D

SHOOTS: Left HEIGHT: 6'4" WEIGHT: 210 lbs

DOB: February 4, 1995 BIRTHPLACE: Hamilton, ON HOMETOWN: Hamilton, ON

BECAME AN OILER: Edmonton's first round selection, seventh overall, in the 2013 NHL Draft

**CONTRACT STATUS:** Signed through 2019-20.

NHL INFO: Edmonton's first round selection, seventh overall, in the 2013 NHL Draft



**drtwofive** 



His fifth NHL season, all with Edmonton... Signed a two-year contract extension on Feb. 10 through the 2021-22 season... Tied for the lead in goals (5) among Oilers defencmen and ranked second in points (33), recording six multi-point games... Finished first on the team in total ice time (1665:16) and second in average time on ice (23:27), as well as second among Oilers defencemen in total shorthanded time-on-ice, helping the team rank second league-wide in penalty-killing efficiency... Led the team in hits (172) and second in blocked shots (141)... Registered two assists on Mar. 5 @ CHI and a three game point streak (6A) Mar. 2-5... Recorded a season-high in ice time (30:50) and one assist on Mar. 3 @ DAL... Posted a season-high 3-point (3A) game on Mar. 2 @ NSH... Recorded points in back-toback games (1G, 1A) Feb. 15-16... Notched two assists on Feb. 6 vs. SJS... Scored in backto back games (2G) Jan. 4 & 6, including the game winning goal Jan. 4 @ BOS... Recorded two assists on Dec. 8 vs. BUF... Notched three assists in two games Nov. 16-19, including two assists on Nov. 19 @ SJS... Registered his first multi-point (2A) game of the season on Oct. 18 vs. DET... Posted a 5-game point streak (1G, 4A) to start the season from Oct. 2-12 PLAYOFFS: Recorded two assists and six penalty minutes in four games against Chicago.

CAREER HIGHLIGHTS 2018-19: His fourth full NHL season, all with Edmonton... One of only four Oilers to appear in all 82 regular season games... Set new career bests for goals, assists and points... Averaged 23:49 in ice-time, a new career high... Led the Oilers in total ice-time (1,953:16), tenth overall in the NHL... Ranked fourth on the team and first among Oilers defencemen with 162 hits, a new career high... Set new career highs with 196 shots on net. 28 takeaways... Ranked second on the team with 146 blocked shots... Set a new personal best with points in four consecutive games from Dec. 11-16, posting six points (2G. 4A)... Set a new career-high with 31:49 in ice-time on Jan. 10 vs. FLA... Surpassed 30 minutes in ice-time in four games, and 25 minutes in 27 games...Had a +4 plusminus rating on Mar. 26 vs. LAK... Had a season high eight shots on net on Jan. 10 vs. FLA (1G, 1A)... Scored the overtime game-winning goal on Oct. 16 @ WPG. 2017-18: Set career highs with 82 games, six goals, 20 assists and 26 points... Led Oilers defencemen in scoring with 26 points in 82 games... Had the second best plus-minus rating with the Oilers, at +15... Also ranked second in average time-on-ice, with 22:15... Ranked second on the team with 153 blocked shots, and ranked third with 161 hits... Led Oilers defencemen with 28 takeaways... Led the team in shorthanded time-on-ice, 182:50... Scored the first two game-winning goals of his NHL career... One of four players to appear in all 82 regular season games... Had six multiple-point games, giving him seven in his career... Had a season-high six shots on net on Apr. 7 vs. VAN... Posted the first threepoint game (3A) of his NHL career on Mar. 22 @ OTT... Reached a season-high 27:22 in ice-time on Mar. 20 @ CAR, reaching 25+ minutes in a total of 14 games... Became the 16th defenceman in franchise history to score an overtime game-winning goal on Jan. 13 @ VGK... Had four two-point games in 2017-18, giving him six career multi-point games.... Signed a two-year contract extension with the Oilers on Sept. 17. 2016-17: Appeared in 44 games, posting 11 points (5G, 6A) and 33 penalty minutes... Scored a career-high five goals, despite missing almost half of the season because of an injury... Posted the first two multiple point games of his NHL career with two points vs. Boston on Mar. 16 and at Los Angeles on Apr. 4... Played his 100th career NHL game on Mar. 7 vs. NYI... Returned to action on Feb. 26 at Nashville... Had a career-high in ice-time (25:56) on Dec. 21 vs. WPG... Missed 37 games due to a lower body injury. PLAYOFFS: Had a personal playoff high 29:44 of ice-time on May 5 at Anaheim... Had a season-high six hits on May 10 at Anaheim and on Apr. 30 vs. Anaheim. 2015-16: Ranked second on the Oilers, while leading the defenceman in hits (160) in his rookie season... Ranked second on the team with 103 blocked shots... Had a career-high in ice-time (25:56) on Dec. 21, 2015 vs. WPG. 2014-15: Appeared in his first two NHL games with Edmonton in 2014-15, before being assigned to Sault Ste. Marie (OHL). MINOR PROFESSIONAL: Started the 2015-16 season with Bakersfield (AHL), appearing in nine games, posting two assists, before being recalled to Edmonton, AMATEUR: Played with the OHL's Sault Ste, Marie Greyhounds from 2011-14 Named to the OHI Second All-Star Team in 2014-15 and the Third All-Star Team in 2013-14... Named the OHL Scholastic Player of the Year in 2013... Named to the OHL Second All-Star Team in 2011-12... Sault Ste. Marie's first round selection, third overall, in the 2011 OHL Priority Selection. INTERNATIONAL: Won a silver medal with Canada at the 2019 World Hockey Championship in Slovakia... Also played for Canada at the 2018 World Hockey Championship... Won gold with Canada at the 2015 World Junior Hockey Championship in Montreal/ Toronto, where he was named Player of the Game in the gold medal game... Helped Canada's National Under-18 Team capture the 2012 Ivan Hlinka Memorial... Won a bronze medal with Canada at the 2012 U18 World Hockey Championship, where he was one of four underage players. NOTES: His sister Kia plays for the WNBA's New York Liberty and Canada's National Team... Son of former Canadian Football League wide receiver Richard Nurse... Nephew of former NFL quarterback Donovan McNabb... His cousin Sarah plays for Canada's National Women's Hockey Team, and won silver at the 2018 Olympics Winter Games.

#### SHOOTOUTS/ PENALTY SHOTS

		2019-2		REER			
NAME	G	A	%	G	A	%	
Shootouts	0	0	0.0	0	0	0.0	
Penalty Shots	0	0	0.0	0	0	0.0	

#### **OILER FIRSTS**

FIRSTS	DATE	GAME				
First GP:	10/14/14	EDM	1	@	LAK	
First Assist:	10/29/15	EDM	4	VS.	MTL	
First Goal:	10/27/15	EDM	3	@	MIN	
First Goal details:	vs. Devan [	Oubnyk @	Ð 3:	38 of	period 3	

#### NHL FIRSTS

FIRSTS	DATE	GAME			
First GP:	10/14/14	EDM	1	@	LAK
First Assist:	10/29/15	EDM	4	VS.	MTL
First Goal:	10/27/15	EDM	3	@	MIN
First Goal details:	vs. Devan D	ubnyk @	3:	38 of	period 3

MOSTS		MOST REC	MOST RECENTLY					
CATEGORIES	MOST	DATE	TEA	GF		OPP	GA	DETAILS
Goals	2 (1X)	1/12/18	EDM	4	@	ARI	2	2G
Assists	3 (2X)	3/2/20	EDM	8	@	NSH	3	3A
Points	3 (2X)	3/2/20	EDM	8	@	NSH	3	3A
Shots on goal	7 (2X)	11/17/17	EDM	2	@	LAK	4	
Penalty minutes	9 (1X)	2/4/16	EDM	7	@	0TT	2	
Hat tricks	0							
Multi-point games	14	3/5/20	EDM	3	@	CHI	4	2A

STREAKS		MOST RECE			
LONGEST PERSO	NAL STREAKS	START	TO	END	DETAILS
Goals	2 (3X)	1/4/2020	T0	1/6/2020	2G
Assists	3 (2X)	3/2/2020	T0	3/5/2020	6A
Points	5 (1X)	10/2/2019	T0	10/12/2019	1G, 4A

CATEGORY CAREE	R HIGH	SEASON	CATEGORY CARE	ER HIGH	SEASON
Games played	82 (2X)	2018-19	Game-winning go	als 2	2017-18
Goals	10	2018-19	Overtime goals	1 (2X)	2018-19
Assists	31	2018-19	Shots on net	196	2018-19
Points	41	2018-19	Hits	172	2019-20
Penalty minutes	87	2018-19	Blocked shots	153	2017-18
Plus-minus	+15	2017-18	Takeaways	30	2018-19
Power play goals	1	2018-19	Faceoffs	-	-
Power play points	9	2018-19	Faceoff wins	-	-
Shorthanded goals	-	-			
Shorthanded points	1 (2X)	2018-19			



NIGAR	D CAREER SIA	11191109												
					GULAR S							OFFS		
SEASON	TEAM	LEAGUE	GP	G	Α	PTS	PIM	+/-	GP	G	Α	PTS	PIM	+/-
2008-09	Ska IK J20	SWE J20 D1	6	6	7	13	4	n/a	-	-	-	-	-	-
2009-10	Sunne IK J20	SWE JR	9	4	11	15	6	n/a	-	-	-	-	-	-
2009-10	Sunne IK	SWE D1	1	0	0	0	0	n/a	-	-	-	-	-	-
2010-11	Sunne IK J20	SWE JR	8	8	15	23	16	n/a	-	-	-	-	-	-
2010-11	Sunne IK	SWE D1	9	1	1	2	4	n/a	-	-	-	-	-	-
2011-12	Farjestad BK J20	SWE JR SE	49	16	30	46	42	22	5	1	4	5	25	-1
2012-13	Farjestad BK J20	SWE JR SE	37	16	29	45	62	6	6	5	2	7	0	3
2012-13	Farjestad	SHL	28	1	1	2	31	-2	4	0	0	0	0	0
2013-14	Farjestad BK J20	SWE JR SE	6	6	5	11	0	8	-	-	-	-	-	-
2013-14	Farjestad	SHL	50	3	11	14	12	-3	15	0	4	4	4	-4
2014-15	Farjestad	SHL	44	9	5	14	10	-7	3	1	0	1	0	0
2015-16	Farjestad	SHL	47	12	7	19	16	-2	5	1	0	1	0	1
2016-17	Farjestad	SHL	52	16	13	29	26	15	7	0	3	3	2	2
2017-18	Farjestad	SHL	52	17	17	34	28	9	6	1	1	2	4	-4
2018-19	Farjestad	SHL	52	21	14	35	20	15	14	5	5	10	6	-2
2019-20	EDMONTON	NHL	33	3	6	9	8	0	-	-	-	-	-	-
	NHL TOTALS		33	3	6	9	8	0	-	-	-	-	-	-
	SHL TOTALS		325	79	68	147	143	25	54	8	13	21	16	-7
	SWE JR SUPERELIT	T TOTALS	92	38	64	102	104	36	11	6	6	12	25	2

# JOAKIM NYGARD I LW

SHOOTS: Left HEIGHT: 6'0" WEIGHT: 179 lbs

DOB: January 8, 1993 BIRTHPLACE: Stockholm, SWE HOMETOWN: Stockholm, SWE


BECAME AN OILER: Signed as an undrafted free agent by the Oilers on May 24, 2019

**CONTRACT STATUS:** Signed through 2019-20

NHL INFO: Undrafted

@JoakimNygard

💆 joakimnygard



#### 2019-20 HIGHLIGHTS

His first NHL season... Signed to a one-year contract extension by the Oilers on Feb. 11, through the 2020-21 season... Registered assists (2A) in back-to-back games Jan. 6-9... Posted a career-high in ice time (17:53) and one assist on Dec. 10 vs. CAR...Notched a multi-point game (1G, 1A) on Dec. 8 vs. BUF... Recorded a season-high four shots on Nov. 21 @ LAK... Scored his first NHL goal on Oct. 5 vs. LAK... Missed 33 games to two hand injuries... Signed as an undrafted free agent by the Oilers on May 24, 2019.

#### **CAREER HIGHLIGHTS**

2018-19: Signed as an undrafted free agent by the Oilers on May 24, 2019... His seventh season in the Swedish Hockey League (SHL), all with Farjestad BK... Ranked second in the SHL with 21 goals... Improved on his goals total for a seventh consecutive SHL season, scoring one, three, nine, 12, 16 and 17 goals per season, prior to reaching 21 goals in 2019-20... Scored six power play goals... Had a season-high seven shots on net on Dec. 19 vs. Orebro... Had points in six consecutive games from Dec. 19-Jan.5, posting six points (5G, 1A)... Appeared in nine games with the Swedish National Team, posting four points (2G, 2A), six penalty minutes and a -2 plus-minus rating. **EUROPE**: Has appeared in 325 SHL games over six seasons, posting 147 points (79G. 68A), 69 points coming in his last two SHL seasons... Has appeared in 54 SHL playoff games with 21 points... Helped Farjestad reach the SHL final in 2013-14... Played in the 2014 SHL All-Star Game. AMATEUR: Led the Swedish Junior Elite League with 16 assists in 2012-13, as Farjestad BK J20 finished third overall in the league... Also finished second in team and league scoring in 2012-13, despite playing much of the season in the SHL... INTERNATIONAL: Has appeared in 18 games with the Swedish National Team, including nine games on the European Hockey Tour (EHT) in 2018-19, posting four points (2G, 2A).

#### **SHOOTOUTS/ PENALTY SHOTS**

		2019-2	CAREEI			
NAME	G	A	%	G	A	%
Shootouts	0	0	n/a	0	0	n/a
Penalty Shots	0	0	n/a	0	2	n/a

#### **OILER FIRSTS**

FIRSTS	DATE	GAME					
First GP:	10/2/2019	EDM	3	VS.	VAN	2	
First Assist:	11/12/2019	EDM	3	@	SJS	6	1A
First Goal:	10/5/2019	EDM	6	VS.	LAK	5	1G
First Goal details:	vs Innathar	Quick	@ 5	5-24 n	f nerio	nd 3	

#### NHI FIRSTS

MILE I INCIO							
FIRSTS	DATE	GAME					
First GP:	10/2/2019	EDM	3	VS.	VAN	2	
First Assist:	11/12/2019	EDM	3	@	SJS	6	1A
First Goal:	10/5/2019	EDM	6	VS.	LAK	5	1G
First Goal details:	vs. Jonathan	Quick	@ 5	:24 0	f perio	od 3	

MOSTS		MOST RE	CENTLY	
CATECORIES	TOOM	DATE	TFΛ	C

CALEGURIES	MO21	DAIL	IEA	ur		UPP	GΑ	DETAILS
Goals	1 (3X)	1/18/20	EDM	7	VS.	ARI	3	1G
Assists	1 (6X)	1/9/20	EDM	4	@	MTL	2	1A
Points	2 (1X)	12/8/19	EDM	2	VS.	BUF	3	1G, 1A
Shots on goal	4 (1X)	11/21/19	EDM	1	@	LAK	5	-
Penalty minutes	2(4X)	12/20/19	EDM	2	VS.	PIT	5	
Hat tricks	-	-	-	-	-	-	-	-
Multi-point games	-	-	-	-	-	-	-	-

STREAKS	MOST RE	CENTLY		
LONGEST PERSONAL STREAKS	START	TO	END	
01-				

Goals	-	-		-	-
Assists	2 (2X)	1/6/2020	T0	1/9/2020	2A
Points	2 (2X)	1/6/2020	TO	1/9/2020	2A

DETAILS

CATEGORY CAREER	HIGH	SEASON	CATEGORY CAREER H	GH	SEASON
Games played	33	2019-20	Game-winning goals	-	2019-20
Goals	3	2019-20	Overtime goals	-	2019-20
Assists	6	2019-20	Shots on net	39	2019-20
Points	9	2019-20	Hits	18	2019-20
Penalty minutes	8	2019-20	Blocked shots	8	2019-20
Plus-minus	0	2019-20	Takeaways	14	2019-20
Power play goals	1	2019-20	Faceoffs	6	2019-20
Power play points	1	2019-20	Faceoff wins	3	2019-20
Shorthanded goals	-	2019-20			
Shorthanded points	-	2019-20			



SEASON   TEAM	PULJUJ	ARVI CAREER	STATISTICS									_			
2013-14   Karpat   FIN Jr. A   18   12   11   23   4   15   12   7   0   7   2   -4					RE	<b>GULAR S</b>	EASON					PLAY	OFFS		
2014-15   FIN U18	SEASON	TEAM	LEAGUE	GP	G	Α	PTS	PIM	+/-	GP	G	Α	PTS	PIM	+/-
2014-15   Karpat   SM-Liiga   24   4   7   11   10   4	2013-14	Karpat	FIN Jr. A	18	12	11	23	4	15	12	7	0	7	2	-4
2014-15	2014-15	FIN U18	HLINKA		3				0	Finish	ned four	rth ove	erall		
2014-15   Karpat   FIN Jr. A   11   12   6   18   10   6   5   2   1   3   4   -2	2014-15	Karpat	SM-Liiga	24	4	7	11	10	4	-	-	-	-	-	-
2014-15   FIN U18   WU18   7   2   5   7   4   5   Won silver medal	2014-15	Hokki	Mestis	15		5	13	8	9			1	1	0	
2014-15   FIN U20   WIC   5   0   0   0   0   0   0   Finished seventh overall   2015-16   Karpat   SM-Liiga   50   13   15   28   22   5   10   4   5   9   2   -3   2015-16   FIN U18   WU18   4   5   2   7   2   2   Won gold medal   2015-16   FIN U20   WIC   7   5   12   17   0   8   Won gold medal   2016-17   EDMONTON   NHL   28   1   7   8   10   5   -				11				10				1	3	4	-2
2015-16   Karpat   SM-Liiga   50   13   15   28   22   5   10   4   5   9   2   -3				7					-						
2015-16   FIN U18   WU18   4   5   2   7   2   2   Won gold medal	2014-15	FIN U20	WJC		-	-	-		0	Finish	ned sev	enth o	verall		
2015-16   FIN U20   WJC   7   5   12   17   0   8   Won gold medal		Karpat	SM-Liiga	50					-				9	2	-3
2016-17   EDMONTON   NHL   28   1   7   8   10   5				4											
2016-17   Bakersfield   AHL   39   12   16   28   10   -2				7	5					Won g	gold me	dal			
2016-17   Finland   WHC   8   0   0   0   4   0   Finished fourth overall     2017-18   EDMONTON   NHL   65   12   8   20   14   -1   -   -   -   -   -   -   -   -					1	,				-	-	-	-	-	_
2017-18   EDMONTON   NHL   65   12   8   20   14   -1   -   -   -   -   -   -   -   -		Bakersfield								-	-	-	-	-	-
2017-18   Bakersfield   AHL   10   1   4   5   4   -2   -   -   -   -   -   -   -   -			WHC							Finish	ned fou	rth ove	erall		
2018-19         EDMONTON         NHL         46         4         5         9         16         -14         -					12	-				-	-	-	-	-	_
2018-19         Bakersfield         AHL         4         2         2         4         7         2         -					1		-			-	-	-	-	-	-
2019-20 Karpat SM-Liiga 56 24 29 53 52 30				46						-	-	-	-	-	-
NHL TOTALS 139 17 20 37 40 -10		Bakersfield								-	-	-	-	-	_
AHL TOTALS 53 15 22 37 21 -2	2019-20		SM-Liiga	56						-	-	-	-	-	-
					• • •					-	-	-	-	-	-
SM-LIIGA TOTALS 143 48 56 104 127 42 10 4 5 9 2 -3											-	-	-	-	-
		SM-LIIGA TOTALS		143	48	56	104	127	42	10	4	5	9	2	-3

# JESSE PULJUJARVI I RW

SHOOTS: Right HEIGHT: 6'4" WEIGHT: 201 lbs

DOB: May 7, 1998 BIRTHPLACE: Alvkarleby, Sweden HOMETOWN: Tornio, Finland

BECAME AN OILER: Edmonton's first round pick, fourth overall, in the 2017 NHL Draft

**CONTRACT STATUS:** Signed through 2021-22

NHL INFO: Edmonton's first round pick, fourth overall, in the 2017 NHL Draft

**D** puljuuu



Returned to Finland to play for Karpat... Led the team in points (53), goals (24) and assists (29)... Ranked fourth in the league in points and tied for third in plus/minus (+30)... Posted four points (2G, 2A) in four games in the Champions Hockey League.

#### **CAREER HIGHLIGHTS**

2017-18: His second NHL season, both with Edmonton... Set new career highs with 20 points, 12 goals, eight assists and 65 games played... Scored two game-winning goals (Dec. 16 @ MIN, Jan. 20 vs. VAN)... Posted the first three-point game (1G, 2A) of his career on Jan. 20 vs. VAN... Reached a season-high 20:24 in ice-time on Dec. 29 vs. CHL... Had a season-high seven shots on net twice, on Nov. 30 vs. TOR and on Dec. 27 @ WPG... Had his first two-goal NHL game on Dec. 2 at Calgary... Had five multiple-point games, including one three-point game and four two-point games... Had four points (1G, 3A) in 10 games with Bakersfield this season, leading the team with 31 shots on net... Started the season with Bakersfield (AHL), before being recalled on Nov. 10 2016-17: Appeared in 28 games in his rookie NHL season, posting eight points, one goal, seven assists and 10 penalty minutes... Scored his first career NHL goal in his first career NHL game, on Oct. 12 vs. Calgary... Scored a goal in his first NHL game on Oct. 12 vs. CGY... Was the youngest player to start the season on an NHL roster and finished as the third youngest to appear in an NHL game this past season... Had a season high seven shots on net vs. Toronto on Nov. 1... Assigned to Bakersfield (AHL) on Jan. 9. MINOR PROFESSIONAL: In 39 games with Bakersfield (AHL) in 2016-17, he posted 28 points, 12 goals, 16 assists and 10 penalty minutes. EUROPE: Joined Karpat in the SM-Liiga, Finland's top professional league, as a 16 year old, in 2014-15... In his first full season in the SM-Liiga, 2015-16, he posted 28 points (13G, 15A) and added four goals in the playoffs. INTERNATIONAL: Has played for Finland in five world championships at various age levels... Played for Finland at the 2017 IIHF World Hockey Championship in Cologne, Germany and Paris, France... Won gold with Finland at the 2016 World Junior Hockey Championship, leading the tournament in scoring and being named Most Valuable Player... Also won gold with Finland's National Under-18 Team in 2016, where he was named to the tournament All-Star team. NOTES: Born in Sweden to Finnish parents, he has both Finnish and Swedish citizenship, but competes internationally for Finland.

### SHOOTOUTS/ PENALTY SHOTS

		2019-2		CA	CAREER		
NAME	G	A	%	G	A	%	
Shootouts	0	0	n/a	0	0	n/a	
Penalty Shots	0	0	n/a	0	0	n/a	

### **OILER FIRSTS**

FIRSTS	DATE	GAME					
First GP:	10/12/2016	EDM	7	VS.	CGY	4	12:52TOI, 1G
First Assist:	10/26/2016	EDM	4	VS.	WSH	1	1A
First Goal:	10/12/2016	EDM	7	VS.	CGY	4	1G
First Goal details:	vs. Brian Ell	iott @ 9	9.00	of n	eriod 3		

#### **NHL FIRSTS**

FIRSTS	DATE	GAME					
First GP:	10/12/2016	EDM	7	VS.	CGY	4	12:52TOI, 1G
First Assist:	10/26/2016	EDM	4	VS.	WSH	1	1A
First Goal:	10/12/2016	EDM	7	VS.	CGY	4	1G
First Goal details:	vs. Brian Ell	iott @ 9	9:00	of p	eriod 3	3	

MOSTS		MOST REC	ENTLY					
CATEGORIES	MOST	DATE	TEA	GF		OPP	GA	DETAILS
Goals	2 (1X)	12/2/17	EDM	7	@	CGY	5	2G
Assists	2 (3X)	1/19/19	EDM	2	VS.	CGY	5	2A
Points	3 (1X)	1/20/18	EDM	4	VS.	CAR	7	1G, 2A
Shots on goal	7 (3X)	12/27/17	EDM	3	@	WPG	4	
Penalty minutes	4 (1X)	12/14/18	EDM	4	@	PHI	1	
Hat tricks	0	-	-	-	-	-	-	-
Multi point games	7	1/10/10	EDM	2	VC	CCV	5	21

STREAKS		MOST REC	ENTLY		
LONGEST PERS	DNAL STREAKS	START	TO	END	DETAILS
Goals	2 (1X)	12/27/201	17 TO	12/29/2017	2G, 1A
Assists	2 (1X)	11/19/201	16 TO	11/21/2016	3A
Points	2 (5X)	1/6/2019	T0	1/9/2019	1G, 1A

CATEGORY CAR	EER HIGH	SEASON	CATEGORY CAREER	HIGH	SEASON
Games played	65	2017-18	Game-winning goals	2	2017-18
Goals	12	2017-18	Overtime goals	-	-
Assists	8	2017-18	Shots on net	136	2017-18
Points	20	2017-18	Hits	67	2017-18
Penalty minutes	16	2018-19	Blocked shots	23	2017-18
Plus-minus	+5	2016-17	Takeaways	27	2017-18
Power play goals	2	2017-18	Faceoffs	4	2018-19
Power play points	2	2017-18	Faceoff wins	2	2018-19
Shorthanded goal	s -	-			
Shorthanded poin	ts -	-			



KRIS R	KRIS RUSSELL CAREER STATISTICS													
				RE	GULAR S	EASON					PLAY	OFFS		
SEASON	TEAM	LEAGUE	GP	G	Α	PTS	PIM	+/-	GP	G	Α	PTS	PIM	+/-
2003-04	Medicine Hat	WHL	55	4	15	19	30	-1	20	3	2	5	4	8
2003-04	CAN U17 Pacific	WU17	6	1	4	5	0	n/a	Won a	a silver	medal			
2003-04	Medicine Hat	MemCup	4	0	0	0	0	0	Won a	a gold	medal			
2004-05	CAN U18	U18 WCup	5	0	1	1	2	n/a	-					
2004-05	Medicine Hat	WHL	72	26	35	61	37	29	10	2	1	3	4	2
2005-06	Medicine Hat	WHL	55	14	33	47	18	8	13	4	8	12	11	5
2005-06	CAN U20	WJC	6	1	3	4	4	6	Won a	a gold	medal			
2006-07	Medicine Hat	WHL	59	32	37	69	56	14	23	4	15	19	24	4
2006-07	Medicine Hat	MemCup	4	0	1	1	4	-1						
2006-07	CAN U20	WJC	6	4	2	6	0	3	Won a	a gold	medal			
2007-08	COLUMBUS	NHL	67	2	8	10	14	-12	-	-	-	-	-	-
2008-09	COLUMBUS	NHL	66	2	19	21	28	-10	4	1	1	2	2	0
2008-09	Syracuse	AHL	14	3	5	8	0	-3	-	-	-	-	-	-
2009-10	COLUMBUS	NHL	70	7	15	22	32	3	-	-	-	-	-	-
2009-10	Canada	WHC	7	1	3	4	2	-2	Finisl	ned sev	venth o	verall		
2010-11	COLUMBUS	NHL	73	5	18	23	37	-9	-	-	-	-	-	-
2011-12	COLUMBUS	NHL	12	2	1	3	13	-1	-	-	-	-	-	-
2011-12	ST. LOUIS	NHL	43	4	5	9	12	13	9	0	3	3	5	3
2011-12	Canada	WHC	4	0	3	3	2	4	Finish	ned fift	h overa	all		
2012-13	TPS	SM-Liiga	15	2	12	14	8	-1	-	-	-	-	-	-
2012-13	ST. LOUIS	NHL	33	1	6	7	9	6	-	-	-	-	-	-
2013-14	CALGARY	NHL	68	7	22	29	15	-11	-	-	-	-	-	-
2014-15	CALGARY	NHL	79	4	30	34	17	18	11	2	5	7	7	-9
2015-16	CALGARY	NHL	51	4	11	15	8	-4	-	-	-	-	-	
2015-16	DALLAS	NHL	11	0	4	4	2	-1	12	0	4	4	4	1
2016-17	EDMONTON	NHL	68	1	12	13	23	5	13	0	4	4	4	2
2017-18	EDMONTON	NHL	78	4	17	21	8	-7	-	-	-	-	-	
2018-19	EDMONTON	NHL	72	3	13	16	27	5	-	-	-	-	-	-
2019-20	EDMONTON	NHL	55	0	9	9	14	0	4	0	0	0	2	-1
	NHL TOTALS		846	46	190	236	259	-5	53	3	17	20	24	-4
	NHL TOTALS - EDM	IONTON	263	8	51	59	72	3	17	0	4	4	6	1
	AHL TOTALS		14	3	5	8	0	-3	-	-	-	-	-	-

# KRIS RUSSELL | D


SHOOTS: Left HEIGHT: 5'10" WEIGHT: 170 lbs

DOB: May 2, 1987 BIRTHPLACE: Red Deer, AB HOMETOWN: Caroline, AB

BECAME AN OILER: Signed as an unrestricted free agent by the Oilers on Oct. 7, 2016

**CONTRACT STATUS:** Signed through 2021-22

NHL INFO: Columbus' third round selection, 67th overall, in the 2005 NHL Draft



#### 2019-20 HIGHLIGHTS

His 13th NHL season, fourth with Edmonton... Ranked fourth on the team in blocked shots (101) and fourth among Ollers defencemen in hits (71)... Finished fourth among Oilers defencemen in total shorthanded time-on-ice (127:35), helping the team rank second league-wide in penalty-killing efficiency... Posted assists (2A) in back-to-back games Jan. 18 & 29... Recorded assists in back-to-back games Jan. 18 & 29... Recorded assists in back-to-back games Jan. 18 & 29... Recorded assists in back-to-back games Jan. 18 & 29... Posted as season-high four shots on Nov. 21 @ LAK... Registered an assist, a season-high +2 rating and 22:51 in ice time on Oct. 16 vs. PHI... Missed 14 games to injury. **PLAYOFFS**: Posted two penalty minutes in four games against Chicago.

#### CAREER HIGHLIGHTS

2018-19: His 12th NHL season, third with Edmonton... Led the team in blocked short for a third consecutive season, ranking third in the NHL... Averaged 20:26 in ice-time per game... Had the team's second best plus-minus rating (+5)... Missed ten games due to an injury suffered on Dec. 11, returning to action on Jan. 6... Had a +3 plus-minus rating in four games this season... Had a season high nine blocked shots on Mar. 9 vs. TOR... Had three multiple point games this season (Oct. 23 vs. PIT, Nov. 13 vs. MTL, Mar. 2 @ CBJ), giving him 31 career multiple point games... Played a season-high 25:17 on Oct. 16 @ WPG. 2017-18: Led the NHL with 223 blocked shots, reaching 200+ blocked shots for a fifth consecutive season... Over the past five seasons, Russell has led the NHL in blocked shots three times, finishing twice once and third once... Came within one game of matching his career-best of 79 games played... Reached a seasonhigh 26:29 in ice-time on Apr. 2 @ MIN... Reached 20+ minutes played in 25 games... Played in his 700th NHL game on Feb. 20 vs. BOS... Played in his 100th game as an Oiler on Dec. 14... Had a season-high five shots on net on Dec. 12 vs. NSH... Posted his 200th career NHL point vs. TOR on Nov. 30... Posted his 27th career multi-point game against Vancouver, his first since 10/12/17 vs. CGY in the Oilers 2016-17 season opener, and first regular season game at Rogers Place. 2016-17: Signed a four-year contract extension with Edmonton on June 23, 2017, through 2020-21... Led the Oilers and the NHL with 213 blocked shots and averaged blocked shots per game (3.1), marking the fourth consecutive season he has finished among the top three in the NHL... Only had three games all season in which he didn'+A39t post at least one blocked shot... Played his 600th career NHL game on Dec. 19 @ STL... Had a season-high nine blocked shots against SJS, on Apr. 6... Had a season-high 26:52 in ice-time on Dec. 9 at MIN. PLAYOFFS: Led the NHL playoffs in blocked shots with 54, through the end of the conference semi-finals ... Led the team and tied for fourth in takeaways (9) in the same time period, 2015-16: Finished the season with Dallas, after being acquired from Calgary on Feb. 29, in exchange for Jyrki Jokipakka, Brett Pollock and a conditional draft pick. 2014-15: Set a career-high with 34 points and 30 assists, in 79 games... 2013-14: Scored his first goal with Calgary and added an assist (which tied a career-high in points in a game and was his 100th career point) and was a career-high +5 on Oct. 26... Finished second on Calgary and third in the NHL in blocked shots with 201... Acquired by Calgary from St. Louis on July 5, in exchange for a fifth round draft pick. 2012-13: Appearing in 33 games with STL... Also played in 15 games for TPS of the Finnish SM-liiga league during the NHL lockout... PLAYOFFS: Played in nine games ranking second among Blues defenceman with three points (3A). 2010-11: Ranked second on the club in blocked shots (128). 2009-10: Led club defencemen in goals (7), while ranking third in points (22)... Played the 200th game of his NHL career on Mar. 30 vs. Tampa. 2008-09: Played the 100th game of his NHL career Jan. 30 vs. Ottawa. PLAYOFFS: Made his Stanley Cup Playoffs debut in Game 1 of the Western Conference Quarter-Finals Apr. 16 at Detroit... Recorded the first point of his playoffs career with an assist (Kristian Huselius goal) and scored his first goal in Game 4 of the Western Conference Quarter-Finals on Apr. 23 vs. Detroit (Chris Osgood)... 2007-08: First professional season with Columbus... Made his NHL debut and recorded his first NHL point with an assist (Rick Nash goal) on Oct. 5 vs. ANA... Scored the first two goals of his NHL career, including the game-winner, Jan. 22 at Dallas (Mike Smith). AMATEUR: Played with the WHL's Medicine Hat Tigers from 2003-2007, serving as team captain from 2005-07... Part of two WHL Championship teams in Medicine Hat, in 2004 and in 2007. INTERNATIONAL: Has played for Canada internationally at one U18 Junior World Cup, now the Hlinka Gretzky Cup (2004), two World Junior Hockey Championships (2006, 2007) and two World Hockey Championships, winning three gold medals. NOTES: He and his wife Casi have one child, Bray... Has a twin brother, Ryan, who was drafted by the New York Rangers and now scouts for the San Jose Sharks ... His father, Doug 'Shakey', worked on Alberta's rodeo circuit as a bullfighter.

SHOOTO				
3110010	013/	1 611/0	JIIUI	r

		2019-20						
NAME	G	A	%	G	A	%		
Shootouts	0	0	n/a	0	2	0.0		
Penalty Shots	0	0	n/a	0	0	n/a		

#### **OILER FIRSTS**

FIRSTS	DATE	GAME					
First GP:	10/12/16	EDM	7	@	ANA	4	14:24TOI, 2A
First Assist:	10/12/16	EDM	7	@	FLA	4	1G, 1A
First Goal:	2/22/17	EDM	4	@	FLA	3	1G, 1A
First Goal details	vs lames F	liemer @	0 12	.02 n	f nerio	ч 3	

#### **NHL FIRSTS**

FIRSTS	DATE	GAME					
First GP:	10/05/07	CBJ	4	VS.	ANA	0	1A, 5 SOG
First Assist:	10/05/07	CBJ	4	VS.	ANA	0	,
First Goal:	1/22/08	CBJ	4	@	DAL	2	2G
First Goal details:	vs. Mike Sn	nith @ 1	4:26	of p	eriod 2	2	

MOSTS		MOST REC	OST RECENTLY						
CATEGORIES	MOST	DATE	TEA	GF		OPP	GA	DETAILS	
Goals	2 (1X)	3/8/15	CGY	4	@	0TT	5	(S0)	
Assists	3 (1X)	3/11/15	CGY	6	VS.	ANA	3		
Points	3 (4X)	3/11/15	CGY	6	VS.	ANA	3	3A	
Shots on goal	6 (2X)	1/21/13	STL	4	@	NSH	3	(S0)	
Penalty minutes	12 (1X)	3/26/09	CBJ	5	VS.	CGY	0		
Hat tricks	0								
Multi-point game	es 31	3/2/19	EDM	4	@	CBJ	0	2A	

STREAKS		MOST RECI	ENTLY		
<b>LONGEST PERS</b>	ONAL STREAKS	START	TO	END	DETAILS
Goals	2 (1X)	11/30/09	T0	12/1/09	2G, 1A
Assists	4 (1X)	10/19/14	T0	10/25/14	5A
Points	4 (4X)	3/6/15	T0	3/11/15	2G, 6A

CATEGORY CAREER	HIGH	SEASON	CATEGORY CAREER	HIGH	SEASON
Games played	79	2014-15	Game-winning goals	1 (7X)	2015-16
Goals	7 2	009-10, 2013-14	Overtime goals	1 (3X)	2015-16
Assists	30	2014-15	Shots on net	111	2014-15
Points	34	2014-15	Hits	101	2009-10
Penalty minutes	34	2014-15	Blocked shots	283	2014-15
Plus-minus	+18	2014-15	Takeaways	51	2014-15
Power play goals	4	2013-14	Faceoffs	-	-
Power play points	14	2014-15	Faceoff wins	-	-
Shorthanded goals	-	-			
Shorthanded points	1 (4X)	2019-20			



REGULAR SEASON   TEAM	PIM - 0 4 6	+/- - 0 -1
2009-10         Denmark U18         WU18 D1         5         2         7         9         0         7         Won silver medal           2010-11         Linkoping HC J20         Swe JE         4         0         0         0         2         n/a         -	0 4	0 -1
2010-11         Linkoping HC J20         Swe JE         4         0         0         0         2         n/a         -	4	-1
2010-11         Denmark U18         WU18 D1         5         5         9         14         0         7         Won gold medal           2010-11         Denmark U20         WJC D1         5         7         1         8         2         8         Won gold medal           2011-12         Linkoping HC J20         Swe JE         1         0         0         0         0         1         0         0           2012-13         Linkoping HC J20         Swe JE         37         18         18         36         6         24         5         0         3         3           2012-13         Denmark U20         WJC D1A         5         1         1         2         18         0         Won bronze medal           2013-14         Waterloo         USHL         55         29         20         49         40         21         12         5         3         8	4	-1
2010-11         Denmark U20         WJC D1         5         7         1         8         2         8         Won gold medal           2011-12         Linkoping HC J20         Swe JE         1         0         0         0         0         1         0         0           2012-13         Linkoping HC J20         Swe JE         37         18         18         36         6         24         5         0         3         3           2012-13         Denmark U20         WJC D1A         5         1         1         2         18         0         Won bronze medal           2013-14         Waterloo         USHL         55         29         20         49         40         21         12         5         3         8	4	-1
2011-12     Linkoping HC J20     Swe JE     1     0     0     0     0     0     1     0     0     0       2012-13     Linkoping HC J20     Swe JE     37     18     18     36     6     24     5     0     3     3       2012-13     Denmark U20     WJC D1A     5     1     1     2     18     0     Won bronze medal       2013-14     Waterloo     USHL     55     29     20     49     40     21     12     5     3     8	4	-1
2012-13     Linkoping HC J20     Swe JE     37     18     18     36     6     24     5     0     3     3       2012-13     Denmark U20     WJC D1A     5     1     1     2     18     0     Won bronze medal       2013-14     Waterloo     USHL     55     29     20     49     40     21     12     5     3     8	4	-1
2012-13         Denmark U20         WJC D1A         5         1         1         2         18         0         Won bronze medal           2013-14         Waterloo         USHL         55         29         20         49         40         21         12         5         3         8	•	
2013-14 Waterloo USHL 55 29 20 49 40 21 12 5 3 8	6	
	6	2
2014-15 St Cloud State NCHC 40 10 15 25 12 -5		3
	-	-
2015-16 St. Cloud State NCHC 41 20 21 41 14 24	-	-
2016-17 Bakersfield AHL 68 8 9 17 22 -8	-	-
2016-17 Denmark WHC 7 1 0 1 0 -2 Finished 12th overall		
2017-18 Bakersfield AHL 68 14 13 27 48 -8	-	-
2017-18 Denmark WHC 7 0 0 0 0 Finished 10th overall		
2018-19 EDMONTON NHL 6 0 0 0 2 0	-	-
2018-19 Bakersfield AHL 51 18 22 40 32 30 10 2 5 7	4	3
2019-20 EDMONTON NHL 45 0 5 5 12 -11	-	-
NHLTOTALS 51 0 5 5 14 -11	-	-
AHL TOTALS 187 40 44 84 102 21 10 2 5 7	4	3
NCAA TOTALS 81 30 36 66 26 19	-	-
USHL TOTALS 55 29 20 49 40 21 12 5 3 8	6	3
SWE SUPERELIT TOTALS 42 18 18 36 8 24 6 0 3 3	4	-1

# PATRICK RUSSELL | RW

SHOOTS: Right HEIGHT: 6'1" WEIGHT: 207 lbs

DOB: January 4, 1993 BIRTHPLACE: Holte, DEN HOMETOWN: Holte, DEN

BECAME AN OILER: Signed as an undrafted college free agent by the Oilers on May 9, 2016

**CONTRACT STATUS:** Signed through 2020-21

NHL INFO: Undrafted

patrickrussell93



His second NHL season, both with Edmonton and his first full NHL season... Ranked fifth among Oilers forwards in hits (64) and sixth in blocked shots (25)... Posted a season-high in shots (6) on Feb. 1 @ CGY... Recorded a season-high in ice-time (17:41) on Dec. 6 vs. LAK... Seemed to have scored his career NHL goal on Dec. 1 @ VAN with 3:54 left in the first period, but the goal was called back for goalie interference... Had assists in consecutive appearances twice, from Nov. 10-12 and from Nov. 16-23.

#### CAREER HIGHLIGHTS

2018-19: His second professional season... Signed a one-year contract extension with the Oilers on June 8, 2018...Finished fourth in team scoring with Bakersfield (AHL), set new personal highs in 2018-19, with 40 points, 18 goals and 22 assists with Bakersfield (AHL)... Also ranked fourth in team scoring during the AHL playoffs, posting seven points (2G, 5A) in 10 games, including one shorthanded goal... Made his NHL debut on Nov. 17 @ CGY... Has six career shorthanded goals with Bakersfield. a franchise high. MINOR PROFESSIONAL: Has appeared in 187 AHL regular season games for Bakersfield over two seasons... Posted 27 points (14G, 13A) in 68 games as an AHL rookie in 2016-17. AMATEUR: Played two seasons at St. Cloud State, capturing the NCHC title in 2016... Was named to the 2015 All-NCHC Rookie Team... Played one season with the USHL's Waterloo Black Hawks in 2013-14... Muskegon's seventh round pick, 92nd overall, in the 2013 USHL Entry Draft. INTERNATIONAL: Played for Denmark at the 2016, 2017 and 2018 World Championships... Has represented Denmark at two World Under-18 Championships, D1 and two World Junior Championships, D1, serving as a team captain at the 2013 WHC, Division 1A. NOTES: His sister Emma plays with the Danish National Women's Team, and has played in five world championships (D1A, D1B).

SHOOTO				
3110010	JU I 3/	I LIME	. 1 1 3	IIUIO

		2019-2		C/	CAREER		
NAME	G	A	%	G	A	%	
Shootouts	0	0	n/a	0	0	n/a	
Penalty Shots	0	0	n/a	0	0	n/a	

LE			

FIRSTS	DATE	GAME					
First GP:	11/17/18	EDM	2	@	CGY	4	TOI 8:37
First Assist:	11/10/19	EDM	6	@	ANA	2	1A
First Goal:	-	-		-	1/2	-	
First Goal details:	_						

#### NHI FIRSTS

MILE I INCOLO							
FIRSTS	DATE	GAME					
First GP:	11/17/18	EDM	2	@	CGY	4	TOI 8:37
First Assist:	11/10/19	EDM	6	@	ANA	2	1A
First Goal:	-	-		-	-	-	-
First Goal details:	-						

MOSTS		MOST RE	CENTLY	
CATEGORIES	TZOM	DATE	TEA	G

CALEGURIES	MUST	DAIE	IŁA	GF		UPP	GΑ	DETAILS
Goals	-	-	-	-	-	-	-	-
Assists	1 (5X)	2/23/2020	EDM	4	@	LAK	2	1A
Points	1 (5X)	2/23/2020	EDM	4	@	LAK	2	1A
Shots on goal	6 (1X)	2/1/2020	EDM	8	@	CGY	3	
Penalty minutes	2 (7X)	2/26/2020	EDM	0	@	VGK	3	
Hat tricks	0							
Multi point games								

STREAKS		MOST RE	CENTLY		
LONGEST PERSONAL STREAM	(S	START	TO	END	DETAILS
Goals	-	-	_	_	_

### **Points**

#### **CAREER HIGHS (ONE SEASON)**

CATEGORY CAREER I	IIGH	SEASON	CATEGORY CAREER I	HIGH	SEASON
Games played	45	2019-20	Game-winning goals	2	2017-18
Goals	-	-	Overtime goals	-	-
Assists	-	-	Shots on net	58	2019-20
Points	-	-	Hits	64	2019-20
Penalty minutes	12	2019-20	Blocked shots	25	2019-20
Plus-minus	0	2018-19	Takeaways	9	2019-20
Power play goals	-	-	Faceoffs	4	2019-20
Power play points	-	-	Faceoff wins	2	2019-20
Shorthanded goals	-	-			
Shorthanded points	-	-			

Assists



SMITH	<b>CAREER STA</b>	TISTICS									~						
		_		_		RE	GULAR S	EASON						PLAYO	DFFS		
SEASON	TEAM	LEAGUE	GP	W	L	OT/T	MIN	GA	SO	GAA	GP	W	L	MIN	GA	SO	GAA
1997-98	Kingston	OPJHL									-	-	-	-	A	-	Ė
1998-99	Kingston	OPJHL	20				906	53		3.51	-	-	-	70% -	-	-	-
1999-00	Kingston	0PJHL	3				111	11	0	5.95							
1999-00	Kingston	OHL	15	4	5	0	666	42	0	3.78	-	-	-	-	<u>-</u>	-	-
2000-01	Kingston	OHL	3	0	0	2	136	8	0	3.51	-	-	-	-	-	-	-
2000-01	Sudbury	OHL	43	22	13	7	2571	108	3	2.52	12	7	5	735	26	2	2.12
2001-02	Sudbury	OHL	53	19	28	5	3082	157	3	3.06	5	1	4	302	15	0	2.98
2002-03	Utah	AHL	11	5	5	0	614	33	0	3.22	-	-	-	-	-	-	
2002-03	Lexington	ECHL	27	11	10	4	1553	66	1	2.55	2	0	1	93	8	0	5.14
2003-04	Utah	AHL	21	8	11	0	1186	56	2	2.83	-	-	-	-	-	-	-
2004-05	Houston	AHL	45	19	17	3	2408	97	5	2.42	3	1	2	181	4	0	1.33
2005-06	lowa	AHL	50	25	19	6	3000	125	3	2.50	7	3	4	417	19	0	2.74
2006-07	DALLAS	NHL	23	12	5	2	1213	45	3	2.23	-	-	-	-	-	-	-
2007-08	DALLAS	NHL	21	12	9	0	1172	48	2	2.46	-	-	-	-	-	-	-
2007-08	TAMPA BAY	NHL	13	3	10	0	774	36	1	2.79	-	-	-	-	-	-	\\ -
2008-09	TAMPA BAY	NHL	41	14	18	9	2471	108	2	2.62	-	-	-	-	-	-	\\-/
2009-10	TAMPA BAY	NHL	42	13	18	7	2273	117	2	3.09	-	-	-	-	-	-	\\\\\\\\\\\\\\\\\\\\\\\\\\\\\\\\\\\\\\
2010-11	TAMPA BAY	NHL	22	13	6	1	1202	58	1	2.89	3	1	1	121	2	0	1.00
2010-11	Norfolk	AHL	5	1	4	0	296	9	1	1.83	-	-	-	-	-	-	-
2011-12	PH0ENIX	NHL	67	38	18	10	3903	144	8	2.21	16	9	7	1027	34	3	1.99
2012-13	PHOENIX	NHL	34	15	12	5	1956	84	5	2.58	-	-	-	-	-	-	-
2012-13	Canada	WHC	4	2	2	0	255	7	1	1.65Finish	ed fifth o	verall					
2013-14	PH0ENIX	NHL	62	27	21	10	3610	159	3	2.64	-	-	-	-	-	-	-
2013-14	Canada	OLY	0	-	-	-	-	-	-		old meda	ıl					
2014-15	ARIZONA	NHL	62	14	42	5	3556	187	0	3.16	-	-	-	-	-	-	-
2014-15	Canada	WHC	8	8	0	0	480	12	2	1.50Won g	old meda	ıl					
2015-16	ARIZONA	NHL	32	15	13	2	1745	77	3	2.64	-	-	-	-	-	-	-
2016-17	ARIZONA	NHL	55	19	26	9	3216	156	3	2.92	-	-	-	-	-	-	-
2017-18	CALGARY	NHL	55	25	22	6	3191	141	3	2.65	-	-	-	-	-	-	-
2018-19	CALGARY	NHL	42	23	16	2	2400	109	2	2.73	5	1	4	319	17	1	3.20
2019-20	EDMONTON	NHL	37	19	12	6	2157	106	1	2.95	1	0	1	27	5	1	11.31
	NHL TOTALS		610	262	248	74	34833	1575	39	2.71	25	11	13	1493	58	4	2.33
	NHL TOTALS - EI	DMONTON	37	19	12	6	2157	106	1	2.95	1	0	1	27	5	1	11.31
	AHL TOTALS		55	26	23	4	3296	134	4	2.44	7	3	4	417	19	0	2.74
	ECHL TOTALS		27	11	10	4	1553	66	1	2.55	2	0	1	93	8	0	5.14

# MIKE SMITH I G

CATCHES: Left HEIGHT: 6'5" WEIGHT: 220 lbs

DOB: March 22, 1982 BIRTHPLACE: Kingston, ON HOMETOWN: Kingston, ON

BECAME AN OILER: Signed as an unrestricted free agent on July 1, 2019

**CONTRACT STATUS:** Signed through 2020-21

NHL INFO: Dallas' fifth round selection, 161st overall, in the 2001 NHL Draft



#### 2019-20 HIGHLIGHTS

His 14th NHL season, and first with Edmonton... Started 37 games, posting 19 wins... Posted a .920 save percentage or better in 16 games, including six games posting better than a .950 save percentage... Played his 600th career NHL game, making 27 saves in the win on Feb. 8 vs. NSH... Faced a season-high 52 shots, making 51 saves in a win on Nov.2 vs. PIT... Made 23 saves for his first shutout as an Oiler and 39th career shutout on Oct. 20 @ WPG... Recorded three wins in his first three starts for the Oilers... Played in his first game as an Oiler posting his first win on Oct. 2 vs. VAN. **PLAYOFFS:** Played in one game against Chicago.

#### CAREER HIGHLIGHTS

2018-19: His 13th NHL season, second with Calgary... Tied a career high with three assists, giving him 15 career assists... Recorded two shutouts, giving him 38 career shutouts... Started all four of Calgary's playoff games vs. Colorado... Now owns the third and fourth most saves in a playoff game in franchise history, with 50 saves on Apr. 15 and 49 saves on Apr. 17... Recorded his fourth career post-season shutout on Apr. 11 vs. COL, making 26 saves **2017-18**: Recorded his first shutout with Calgary on Oct. 9 at ANA, making 43 saves... Recorded his 200th NHL win on Oct. 24 @ NSH... Posted his 35th career shutout on Nov. 30 vs. ARI... Appeared in his 500th career NHL game on Dec. 9 vs. VAN... Played in his second NHL All-Star Game on Jan. 28, playing for Team Pacific... Finished the season with the third best GAA (2.17) among starting goaltenders in the NHL... Finished tied with Pekka Rinne (NSH) for the best road save percentage (0.937) among NHL starting goaltenders... Acquired by Calgary from Arizona in a trade in exchange for Chad Johnson, Brandon Hickey and a conditional third round draft pick on June 17... 2016-17: His sixth season with the Arizona/ Phoenix franchise... Still the franchise leader with 48 wins, 4275 saves and tied with Darcy Kuemper with two shutouts with Arizona/Phoenix. 2015-16: Appeared in his 400th career NHL game on Nov. 10 vs. LAK... 2014-15: Appeared in 62 games, his second season with 60+ games and third in four seasons... The first and only NHL season in which he was held without a shutout. **2013-14**: Scored his first NHL goal on Oct. 19 vs. DET, also posting three assists during the season, becoming the 11th goaltender in NHL history to score a goal. 2012-13: Led the NHL with five shutouts... 2011-12: Signed as an unrestricted free agent by Phoenix on July 1, 2011... Collected his 100th NHL win on Mar. 22 vs. COL... Had three consecutive shutouts, and a shutout sequence of 234:25 from Mar. 24-Apr. 6... Had a career-long 11-game winning streak from Feb. 4-28, 2012... Led Phoenix to the Western Conference Final for the first time in franchise history, posting an overall .944 save percentage during the playoffs. **2010-11**: His fourth season with Tampa Bay.... Made his NHL playoff debut on May 17 in the third period of Game 2 of the Eastern Conference Finals against Boston. 2008-09: His first full season with Tampa Bay, appearing in 41 games, his career high at that point. 2007-08: Became the first rookie goaltender to record a shutout for two different teams in the same season... Acquired by Tampa Bay in a trade with Dallas along with Jussi Jokinen, Jeff Halpern and a fourth round draft pick in exchange for Brad Richards and Johan Holmqvist on Feb. 26, 2008... 2006-07: Named to the 2007 NHL All-Rookie Team... Earned his first NHL win on Oct. 21 with Dallas... MINOR PROFESSIONAL: Appeared in 121 AHL games over four seasons, with Utah, Houston, lowa and Norfolk... Tied an AHL record with three assists in one game... Scored a goal in his first ECHL game, a shutout 2-0 win vs. Dayton on Oct. 26, 2002... AMATEUR: Played three seasons in the OHL from 1999 through 2002, with Kingston and Sudbury... INTERNATIONAL: Won a gold medal with Canada at the 2015 World Hockey Championship, posting a 1.50 GAA and a .930 SV%, and named one of Canada's Top 3 Players of the tournament... Canada's alternate goaltender at the 2014 Olympic Winter Games, winning a gold medal... Also played for Canada at the 2013 World Hockey Championship, where Canada finished fifth overall. NOTES: Had shutouts and wins in his NHL and ECHL debuts... He and his wife Brigite, a former Canadian World Cup skier, have four children.

S			

	2019-20									CAREER							
NAME	W	L	W%	SA	SVS	SV%	W	L	W%	SA	SVS	SV%					
Shootouts	0	2	0.000	4	1	0.250	29	39	0.426	217	133	0.613					
MOST RECEI	NTLY			D	ATE		OPP		SH	S	٧	RES					
				10/20/	2019		@ WPG		2		0	L					

#### PENALTY SHOTS

		2019-	-20		- 1	CAREER
NAME	PS	SVS	%	PS	SVS	%
Penalty Shots	2	1	0.500	13	10	0.769
MOST RECENTLY	DATE	OF	P	SHOOTER	}	RESULT
	1/2/19	at	DET	Athanas	iou	G

FIRSTS	DATE	GAME			
First GP	10/21/06	DAL 4	PHX		22 SVS
First Win	10/21/06	DAL 4	PHX		22 SVS
First Shutout	10/21/06	DAL 4	PHX		22 SVS

#### **NHL FIRSTS**

FIRSTS	DATE	GAME					
First GP	10/21/06	DAL	4	@	PHX	0	22 SVS
First Win	10/21/06	DAL	4	@	PHX	0	22 SVS
First Shutout	10/21/06	DAL	4	@	PHX	0	22 SVS

MOSTS		MOST REC	ENTLY					
CATEGORIES	MOST	DATE	TEA	GF		OPP	GA	DETAILS
Shots faced	58 (1X)	12/3/16	ARI	2	VS.	CBJ	3	
Saves	60 (1X)	12/3/16	ARI	2	VS.	CBJ	3	
Goals against	7 (2X)	10/15/09	TBL	1	VS.	0TT	7	35 SA
Career shutouts	39	10/20/19	EDM	0	@	WPG	1(S	0)/ 23 SVS

STREAKS		MOST RECEI	NTLY		
LONGEST PERSONA	L STREAKS	START	TO	END	DETAILS
Win streak	8 (1X)	1/4/2020	T0	2/11/2020	
Without reg. loss	7 (1X)	11/18/13	T0	12/31/13	
Losing streak	3 (6X)	11/30/2019	T0	12/20/2019	
Winless streak	5 (1X)	11/4/16	T0	12/23/16	
Shutout sequence	3	3/24/12	T0	4/6/12	

	,	,			
CATEGORY CAI	REER HIGH	SEASON	CATEGORY C	AREER HIGH	SEASON
Games played	67	2011-12	Saves	1,922	2011-12
Minutes played	3,903	2011-12	Shutouts	8	2011-12
Wins	38	2011-12	Save percenta	ge 0.930	2011-12
Shots faced	2,066	2011-12			



IUNNIS	GAKEEK SIA	11131163												
				RE	GULAR S	EASON					PLAY	OFFS		
SEASON	TEAM	LEAGUE	GP	G	Α	PTS	PIM	+/-	GP	G	Α	PTS	PIM	+/-
2005-06	Burnaby	BCHL	57	36	36	72	32		20	10	13	23	6	
2005-06	Canada	WU-17	6	3	1	4	2	-	_	-	-	-	-	7 -
2006-07	Burnaby	BCHL	53	66	55	121	83	-	14	12	14	26	16	
2007-08	Wisconsin	WCHA	36	11	24	35	38	11	-	-	-	-	-	-
2007-08	ARIZONA	NHL	3	0	1	1	2	-5	-	-	-	-	-	-
2007-08	Canada	WJHC	7	4	4	8	2	3	-	-	-	-	-	-
2008-09	ARIZONA	NHL	63	8	12	20	21	-15	-	-	-	-	-	-
2008-09	San Antonio	AHL	8	4	3	7	6	-1	-	-	-	-	-	-
2009-10	San Antonio	AHL	76	24	39	63	60	6	-	-	-	-	-	-
2010-11	ARIZONA	NHL	65	11	14	25	16	0	-	-	-	-	-	-
2010-11	San Antonio	AHL	2	0	1	1	2	-2	-	-	-	-	-	-
2011-12	ARIZONA	NHL	6	0	0	0	4	-2	-	-	-	-	-	-
2011-12	OTTAWA	NHL	49	12	17	29	27	12	-	-	-	-	-	-
2012-13	OTTAWA	NHL	48	12	17	29	24	6	-	-	-	-	-	-
2012-13	Karpat	SM-Liiga	21	7	12	19	24	8	-	-	-	-	-	-
2013-14	OTTAWA	NHL	82	26	31	57	39	22	-	-	-	-	-	-
2013-14	Canada	WHC	8	3	3	6	2	2	-	-	-	-	-	-
2014-15	OTTAWA	NHL	82	24	40	64	36	5	6	1	1	2	18	-2
2015-16	OTTAWA	NHL	57	13	17	30	32	-15	-	-	-	-	-	-
2016-17	OTTAWA	NHL	78	27	28	55	47	-3	19	4	6	10	25	2
2017-18	OTTAWA	NHL	11	3	6	9	2	-3	-	-	-	-	-	-
2017-18	NASHVILLE	NHL	65	13	29	42	24	22	13	0	3	3	6	-3
2017-18	Canada	WHC	4	1	1	2	0	-1	-	-	-	-	-	-
2018-19	NASHVILLE	NHL	55	7	16	23	33	-6	6	1	1	2	2	2
2018-19	Canada	WHC	10	4	6	10	8	11	-	-	-	-	-	-
2019-20	NASHVILLE	NHL	62	9	22	31	22	-9	4	0	0	0	0	-4
	NHL TOTALS		726	165	250	415	329	9	34	22	27	49	22	0
	AHL TOTALS		86	28	43	71	68	3	-	-	-	-	-	-
	NCAA TOTALS		36	11	24	35	38	11	-	-	-	-	-	-
	BCHL TOTALS		110	102	91	193	115	-						

# KYLE TURRIS | C

SHOOTS: Right HEIGHT: 6'1" WEIGHT: 190 lbs

DOB: August 14, 1989 BIRTHPLACE: New Westminster, BC HOMETOWN: New Westminster, BC

BECAME AN OILER: Signed as an unrestricted free agent on October 9, 2020

**CONTRACT STATUS:** Signed through 2021-22

NHL INFO: Arizona's first round selection, 3rd overall, in the 2007 NHL Draft

@Kvleturris



Played in his third season with Nashville and 12th NHL season... Posted five multi-point games, including a season high three-point (1G, 2A) game on Feb. 15 @ STL... Recorded a season high four-game point streak (4A) from Dec. 16-Dec. 21... Logged a season high in ice time (21:56) on Feb. 8 @ EDM... Registered season highs of four shots on net on four ocassions.

#### CAREER HIGHLIGHTS

2018-19: Tallied seven goals and 23 points in 55 games, his first full season with the Predators... Missed 25 games due to injury... Four of his seven goals came on the power play... Won 50.8 percent of his faceoffs, the fourth-highest mark of his career... Posted 16 points (5G-11A) in his first 21 games of the season, including two separate three-game point streaks... Scored his sixth career overtime goal and first with the Predators on Oct. 25 at New Jersey. PLAYOFFS: Dressed in all six of Nashville's Stanley Cup Playoff games vs. Dallas, notching two points (1G-1A) and a +2 rating. CAREER HIGHLIGHTS: Recorded 17 points (4G-13A) in his first 17 games with the Predators from Nov. 11-Dec. 16... Played in his 600th career NHL game on March 22 vs. TOR... Had a seven-game point streak (2G-8A) from Dec. 2-16 that matched his career high... PLAYOFFS: Set a career high in goals with 27 for Ottawa IN 2016-17... Ranked third on the Senators in points with 55 Led Ottawa in shootout attempts (10) and goals (4)... Averaged 19:30 of ice time per game, the most among Ottawa forwards... Registered a career-best 53.1 face-off percentage... Played in his 500th career NHL game on Jan. 22 vs. Columbus. PLAYOFFS: Posted 10 points (4G-6A) in 19 postseason games... Scored his third career playoff overtime winner in Game 5 of the Second Round against the NYR, the first player in Senators history to do so... Tallied 30 points (13G-17A) in 57 games for Ottawa in 2015-16... Played in his 400th career NHL game on Oct. 10 at TOR... Scored the fastest goal to begin a season in Senators history, just 30 seconds into the club's opener on Oct. 8 at BUF... Played in all 82 games for the second consecutive season in 2014-15... Tallied a career-high 64 points and 40 assists, both of which led Senators forwards... Scored 19 points (8G-11A) in Ottawa's final 16 games to help the Senators qualify for the playoffs... Named the NHL's Second Star of the Week on March 23 after posting four goals and two assists... Tallied the 200th point of his NHL career on Feb. 21 vs. Florida... Skated in all 82 games for Ottawa in 2013-14 and was third on the team in points with 58... Led the Sens in goals (26) for the second straight season... Tied for the team lead in game-winning goals with five... Played in his 300th career NHL game on March 15 at MTL... Tallied six points (3G-3A) for Canada at the 2014 World Championship... Led Ottawa in scoring with 29 points (12G-17A) in 2012-13... Tallied seven multi- point games... Recorded his 100th career NHL point on April 18 vs. WSH... Played in his 200th career NHL game on Feb. 13 at PIT... Led the Senators in goals (6) and appeared in all 10 postseason games... Scored the overtime game winner for Ottawa in Game 4 of the First Round against MTL... Split the 2011- 12 season between Ottawa and Phoenix after being acquired by the Senators on Dec. 17... Made his Senators debut on Dec. 20 vs. BUF... Scored his first goal for Ottawa, the game-winner, on Jan. 5 vs. TBL... Had three points in seven postseason games, including the overtime game-winning goal against the NYR in Game 4 of the First Round... Recorded 25 points (11G-14A) in 65 games with the Coyotes in 2010-11... Scored his first career playoff goal in Game 1 of the First Round against DET on April 13... Skated in 63 games for the Coyotes as a rookie in 2008-09, tallying eight goals and 20 points... Scored his first career NHL goal on Oct. 12 at ANA... Made his NHL debut on April 3 of the 2007-08 season... Recorded his first career NHL point (assist) on April 6. AMATEUR: Spent one season with the University of Wisconsin in 2007-08... Led the Badgers in points (35) and assists (24)... Helped take Wisconsin to the NCAA tournament's Midwest Regional final... Named to the All-WCHA third team and All-WCHA rookie team... Played two seasons for Burnaby of the BCHL from 2005-07... Named the RBC Financial Group Canadian Junior A Player of the Year in 2006-07 after posting 121 points (66g-55a) in 53 games... Led the BCHL with 66 goals... Named the BCHL's Coastal Conference rookie of the year after posting 72 points in 57 games... Won gold at the 2008 World Junior Championship with Canada, tallying eight points (4g-4a) in seven games.

#### SHOOTOUTS/ PENALTY SHOTS

	CAREER					
G	A	%	G	A	%	
0	4	0.0	28	77	36.4	
0	0	n/a	0	2	0.0	
	<b>G</b> 0 0	2019-2 G A 0 4 0 0	0 4 0.0	<b>G A % G</b> 0 4 0.0 28	<b>G A % G A</b> 0.0 28 77	<b>G A</b> % <b>G A</b> % 0.0 28 77 36.4

#### **OILER FIRSTS**

FIRSTS	DATE	GAME	
First GP:	-	- 1	
First Assist:	-	- ///	
First Goal:	-	- 1-1/-	5 / Y
First Goal details:	_		

#### NHI FIRSTS

FIRSTS	DATE	GAME					
First GP:	4/3/2008	ARI	2	VS.	DAL	4	
First Assist:	4/6/2008	ARI	2	@	ANA	3	1A
First Goal:	10/12/2008	ARI	4	@	ANA	2	1G, 1A
First Goal details:	vs. Ilya Bryz	galov, a	t 8:	56 of	period	12	

MOSTS		MOST REC	ENTLY					
CATEGORIES	MOST	DATE	TEA	GF		OPP	GA	DETAILS
Goals	2 (16X)	10/14/17	0TT	6	@	EDM	1	2G, 1A
Assists	3 (2X)	10/13/17	0TT	6	@	CGY	0	3A
Points	4 (2X)	4/1/12	0TT	5	@	NYI	1	2G, 2A
Shots on goal	8 (2X)	12/10/13	0TT	1	@	BUF	2	(S0)
Penalty minutes	17	12/14/16	0TT	3	VS.	SJS	4	(S0)
Hat tricks	0	-	-	-	-	-	-	-
Multi-point game	s 90	2/15/20	NSH		@	STL		1G, 3A

STREAKS		MOST RECENTLY										
LONGEST PERS	SONAL STREAKS	START	TO	END	DETAILS							
Goals	4 (2X)	10/28/2015	T0	11/3/2015	4G							
Assists	7	12/2/2017	T0	12/16/2017	A8							
Points	7	12/2/2017	T0	12/16/2017	2G, 7A							

#### **CAREER HIGHS (ONE SEASON)**

CATEGORY CAREER HIGH	SEASON	CATEGORY CAREER HIGH	SEASON
Games played 82 (2X)	2014-15	Game-winning goals 6 (2X)	2016-17
Goals 27	2016-17	Overtime goals 2	2016-17
Assists 40	2014-15	Shots on net 215 (2X)	2014-15
Points 64	2014-15	Hits 48	2014-15
Penalty minutes 47	2016-17	Blocked shots 61	2016-17
Plus-minus +22 (2X)	2017-18	Takeaways 51	2013-14
Power play goals 7	2017-18	Faceoffs 1,472	2014-15
Power play points 17 (2X)	2017-18	Faceoff wins 737	2014-15
Shorthanded goals 2	2013-14		
Shorthanded points 3	2013-14		



OTO CAREEI	R STATISTICS												
			RE	EGULAR S	EASON					PLAY	OFFS		
TEAM	LEAGUE	GP	G	Α	PTS	PIM	+/-	GP	G	Α	PTS	PIM	+/-
Spokane	WHL	68	23	34	57	50	12	6	2	3	5	6	-1
USA U18	HLINKA	4	4	3	7	14	2	Finish	ned fifth	overa	II		
Spokane	WHL	57	19	52	71	34	20	6	1	4	5	10	0
USA U18	WU18	7	7	6	13	12	7	Won b	ronze r	nedal			
Spokane	WHL	65	42	57	99	46	14	-	-	-	-	-	-
EDMONTON	NHL	9	0	3	3	2	-2	-	-	-	-	-	-
Spokane	WHL	40	21	43	64	18	22	7	1	3	4	6	-3
USA U20	WJHC	7	2	2	4	4	3	Won b	ronze r	nedal			
EDMONTON	NHL	17	1	1	2	2	-6	-	-	-	-	-	-
Bakersfield	AHL	27	10	8	18	16	12	-	-	-	-	-	-
EDMONTON	NHL	27	11	15	26	12	17	4	0	0	0	6	-1
Bakersfield	AHL	23	8	8	16	16	-7	-	-	-	-	-	-
NHL TOTALS		53	12	19	31	16	9	4	0	0	0	6	-1
AHL TOTALS		50	18	16	34	32	5	-	-	-	-	-	-
WHL TOTALS		230	105	186	291	148	68	19	4	7	10	16	-1
	TEAM Spokane USA U18 Spokane USA U18 Spokane EDMONTON Spokane USA U20 EDMONTON Bakersfield EDMONTON Bakersfield NHL TOTALS AHL TOTALS	Spokane WHL USA U18 HLINKA Spokane WHL USA U18 WU18 Spokane WHL EDMONTON NHL Spokane WHL USA U20 WJHC EDMONTON NHL Bakersfield AHL EDMONTON NHL Bakersfield AHL NHL TOTALS AHL TOTALS	TEAM         LEAGUE         GP           Spokane         WHL         68           USA U18         HLINKA         4           Spokane         WHL         57           USA U18         WU18         7           Spokane         WHL         65           EDMONTON         NHL         9           Spokane         WHL         40           USA U20         WJHC         7           EDMONTON         NHL         17           Bakersfield         AHL         27           EDMONTON         NHL         23           NHL TOTALS         53           AHL TOTALS         50	TEAM	TEAM	TEAM	TEAM	TEAM	TEAM	TEAM	TEAM	TEAM	TEAM

# KAILER YAMAMOTO | RW

SHOOTS: Right HEIGHT: 5'8" WEIGHT: 153 lbs

DOB: September 29, 1998 BIRTHPLACE: Spokane, WA HOMETOWN: Spokane, WA

BECAME AN OILER: Edmonton's first round selection, 22nd overall, in the 2017 NHL Draft

**CONTRACT STATUS:** Signed through 2020-21

NHL INFO: Edmonton's first round selection, 22nd overall, in the 2017 NHL Draft

Yammi17



His second NHL season with Edmonton... Appeared in 27 games, posting 26 points (11G, 15A), 12 penalty minutes and a team best +17 plus-minus rating... Had points in 19 of his 27 game with Edmonton... The Oilers had a 17-8-5 record (.650) with Yamamoto in the lineup...Had three games with a +3 plus-minus rating (Jan. 31 vs. STL, Feb. 15 @ FLA, Mar. 2 @ NSH) Posted his first three-point game (1G, 2A) in the NHL on Feb. 15 @ FLA... Posted his two-goal NHL game on Feb. 11 vs. CHI... Had a four-game point scoring streak from Jan. 18 - Feb. 1 (3G, 2A, 5PTS)... Promoted from Bakersfield (AHL) on Dec. 29... Named to the 2020 AHL AII-Star Game, but unable to participate due to his promotion to the NHL.

#### CAREER HIGHLIGHTS

MINOR PROFESSIONAL: Made his full-time professional debut with Bakersfield (AHL) in 2018-19. AMATEUR: Played four seasons with the WHL's Spokane Chiefs... Named to the 2016-17 WHL Western Conference Second All-Star Team... Played with his older brother Keanu in Spokane from 2015-17... Was selected by Spokane in the fifth round, 105th overall, in the 2013 WHL Bantam Draft. INTERNATIONAL: In his final 27 regular season games with Spokane after returning from the World Junior Hockey Championship, he posted 52 points (19G, 33A)... Won a bronze medal with the U.S. National Junior Team at the 2018 World Junior Hockey Championship in Buffalo, NY... Registered his first NHL point, an assist, in his third game, on Oct. 14 vs. OTT. OTHER: As a youngster, his power skating instructor was the mother of NHLer Tyler Johnson.

#### SHOOTOUTS/ PENALTY SHOTS

			CAREER				
NAME	G	A	%	G	A	%	
Shootouts	0	0	n/a	2	5	40.0	
Penalty Shots	0	0	n/a	0	0	n/a	

#### **OILER FIRSTS**

FIRSTS	DATE	GAME					
First GP:	10/4/2017	EDM	3	VS.	CGY	0	-
First Assist:	10/14/2017	EDM	1	VS.	0TT	6	1A
First Goal:	10/18/2018	EDM	3	VS.	BOS	2	(OT)
First Goal details:	vs. Jaroslav	Halak a	t 13	3:24 (	of perio	od 2	

#### **NHL FIRSTS**

FIRSTS	DATE	GAME					
First GP:	10/4/2017	EDM	3	VS.	CGY	0	-
First Assist:	10/14/2017	EDM	1	VS.	0TT	6	1A
First Goal:	10/18/2018	EDM	3	VS.	BOS	2	(OT)
First Goal details:	vs. Jaroslav	Halak a	t 13	3:24 c	of perio	od 2	

MOSTS		MOST RECE	NTLY					
CATEGORIES	MOST	DATE	TEA	GF		OPP	GA	DETAILS
Goals	2 (1X)	2/11/2020	EDM	5	VS.	CHI	3	2G
Assists	2 (3X)	2/21/2020	EDM	3	VS.	MIN	5	2A
Points	3 (1X)	2/15/2020	EDM	4	@	FLA	1	1G, 2A
Shots on goal	8 (1X)	10/19/2017	EDM	2	@	CHI	1	(OT)
Penalty minutes	4	2/19/2020	EDM	1	VS.	BOS	2	(OT)
Hat tricks	0	-	-	-	-	-	-	-
Multi-point games	6	3/2/2020	EDM	8	@	NSH	3	2A

STREAKS		MOST RECE	NTLY		
LONGEST PERS	SONAL STREAKS	START	TO	END	DETAILS
Goals	2(2X)	2/15/2020	T0	2/16/2020	2G
Assists	3 (2X)	2/21/2020	T0	3/2/2020	3A
Points	4 (1X)	1/18/2020	T0	2/1/2020	3G, 2A

CATEGORY CAREER	RHIGH	SEASON	CATEGORY CAREER	HIGH	SEASON
Games played	27	2019-20	Game-winning goals	-	-
Goals	11	2019-20	Overtime goals	-	-
Assists	15	2019-20	Shots on net	44	2019-20
Points	26	2019-20	Hits	45	2019-20
Penalty minutes	12	2019-20	Blocked shots	13	2019-20
Plus-minus	+17	2019-20	Takeaways	19	2019-20
Power play goals	2	2019-20	Faceoffs	1	2019-20
Power play points	2	2019-20	Faceoff wins	1	2019-20
Shorthanded goals	-	-			
Shorthanded points	-	-			





EDMONTON OILERS IN THE SYSTEM





### **49 | TYLER BENSON**

POSITION: LW SHOOTS: L HEIGHT: 6'0" WEIGHT: 190 lbs

DOB: March 15, 1998 BIRTHPLACE: Edmonton, AB HOMETOWN: Edmonton, AB

OILERS STATUS: Signed through 2020-21

NHL DRAFT: Edmonton's second round selection, 32nd overall, in the 2016 NHL Draft

							<b>PLAYO</b>	FFS						
SEASON	TEAM	LEAGUE	GP	G	Α	PTS	PIM	+/-	GP	G	Α	PTS	PIM	+/-
2013-14	Vancouver	WHL	7	0	0	0	0	-1	-	-	-	-	-	-
2014-15	Vancouver	WHL	62	14	31	45	55	-1	-	-	-	-	-	-
2014-15	CAN U18	WU18	7	1	3	4	8	n/a	Wo	n bronze	medal			
2015-16	CAN U18	HLINKA	4	1	4	5	0	n/a	Wo	n gold n	nedal			
2015-16	Vancouver	WHL	30	9	19	28	46	0	-	-	-	-	-	-
2016-17	Vancouver	WHL	33	11	31	42	31	-3	-	-	-	-	-	-
2017-18	Vancouver	WHL	58	27	42	69	39	-1	7	3	8	11	10	0
2017-18	Bakersfield	AHL	5	0	3	3	0	-1	-	-	-	-	-	-
2018-19	Bakersfield	AHL	68	15	51	66	44	21	10	1	6	7	10	2
2019-20	EDMONTON	NHL	7	0	1	1	0	-1	-	-	-	-	-	-
2019-20	Bakersfield	AHL	47	9	27	36	34	-10	-	-	-	-	-	-
2020-21	GC Kusnacht	Swiss	15	2	17	19	20	4	-	-	-	-	-	-
	NHL TOTALS		7	0	1	1	0	-1	-	-	-	-	-	-
	AHL TOTALS		120	24	81	105	78	10	10	1	6	7	10	2

Entering his third professional season... Posted his first NHL point (assist) on Feb. 16 @ CAR... Played in his first NHL game on Feb. 6 vs. SJS...Led Bakersfield (AHL) in scoring in his AHL rookie season, with 66 points (15G, 51A) in 68 games... He ranked second in AHL rookie scoring and eighth overall in the AHL... Named to the 2018-19 AHL Second All-Star Team and to the AHL Rookie All-Star Team... Named AHL Rookie of the Month for March... Finished with 20 multi-point games, including a team record 10-game point scoring streak from Mar. 22-30... Played four seasons with the WHL's Vancouver Giants, including two as team captain, posting 69 points (27G, 42A) in 58 games... Joined the AHL's Bakersfield Condors on Apr. 6, recording three assists in five games... Won a bronze medal as an underaged player with Canada at the 2015 U18 World Hockey Championship... Helped Canada's National Under-18 Team win the 2015 Hlinka Memorial tournament (now named the Hlinka Gretzky Cup), serving as an alternate captain... Signed a three-year entry level contract with the Oilers on Dec. 30, 2016.



### MAXIM BEREZKIN

POSITION: LW SHOOTS: L HEIGHT: 6'4" WEIGHT: 216 lbs

DOB: October 12, 2001 BIRTHPLACE: Chita, RUS HOMETOWN: Chita, RUS

OILERS STATUS: Unsigned draft pick

NHL DRAFT: Edmonton's fifth round selection, 138th overall, in the 2020 NHL Draft

				KEG	ULAK 9F <i>F</i>	120N					PLAYU	FF2		
SEASON	TEAM	LEAGUE	GP	G	Α	PTS	PIM	+/-	GP	G	Α	PTS	PIM	+/-
2017-18	Yaroslavl	MHL	1	0	0	0	0	-1	-	-	-	-	-	-
2017-18	Yaroslavl	NMHL	13	3	8	11	4	4						
2018-19	Yaroslavl	MHL	55	11	17	28	12	15	6	0	0	0	2	2
2018-19	Yaroslavl	NMHL	7	2	6	8	6	1	3	1	0	1	0	1
2019-20	Yaroslavl	KHL	1	0	0	0	2	0						
2019-20	Yaroslavl	MHL	51	25	29	54	22	37	3	0	4	4	2	2
2019-20	Yaroslavl	NMHL	6	5	5	10	4	13						
	KHL TOTALS		1	0	0	0	2	0						
	MHL TOTALS		107	36	46	82	34	49	9	0	4	4	4	4
	NMHL TOTALS		26	10	19	29	14	18	8	1	7	8	6	7

DI AVOETO

Playing in Yaroslavl in the KHL and MHL... Ranked second on Yaroslavl (MHL) in points (54) in 2019-20... Won the MHL Championship in 2018-19... Appeared in four games fpr Russia at the U17 World Hockey Championship.





### FILIP BERGLUND

POSITION: D SHOOTS: R HEIGHT: 6'3" WEIGHT: 206 lbs

DOB: May 10, 1997 BIRTHPLACE: Skelleftea, SWE HOMETOWN: Skelleftea, SWE

**OILERS STATUS:** Unsigned draft pick

NHL DRAFT: Edmonton's third round selection, 91st overall, in the 2016 NHL Draft

				REG	ULAR SEA	SON					PLAY0	FFS		
SEASON	TEAM	LEAGUE	GP	G	Α	PTS	PIM	+/-	GP	G	Α	PTS	PIM	+/-
2013-14	Skelleftea AIK J20	Swe JE	5	0	0	0	2	0	-	-	-	-	-	-
2014-15	Skelleftea AIK J20	Swe JE	37	1	10	11	12	-12	5	0	1	1	2	-3
2015-16	Skelleftea AIK J20	Swe JE	43	19	22	41	6	8	5	1	3	4	8	5
2015-16	Skelleftea AIK	SHL	5	0	0	0	1	1	2	0	0	1	0	1
2016-17	Skelleftea AIK J20	Swe JE	10	3	4	7	2	4	-	-	-	-	-	-
2016-17	Skelleftea AIK	SHL	47	0	9	9	10	2	7	0	0	0	0	-2
2017-18	Skelleftea AIK	SHL	44	3	10	13	32	12	16	0	4	4	10	7
2018-19	Skelleftea AIK	SHL	52	2	9	11	22	1	6	0	0	0	2	-5
2019-20	Skelleftea AIK	SHL	52	5	15	20	16	4	-	-	-	-	-	-
	SHL TOTALS		200	10	43	53	80	20	31	0	4	4	12	1
	SWE JUNIORELIT T	OTALS	95	23	36	59	22	0	10	1	4	5	10	2

Entering his fifth full season in the Swedish Hockey League (SHL)... Posted career highs in points (20), goals (5) and assists (15)... Averaged 19:02 in ice-time in 2018-19, third on the team, and also ranked third on the team with 56 blocked shots... Reached the SHL final with Skelleftea AlK in 2017-18... Averaged 17:03 in ice-time and ranked fourth on the team with 49 blocked shots... Joined Skelleftea AlK at the conclusion of the junior season in 2015-16, and appeared in two playoff games, as the team reached the SHL finals, losing to Vaxjo in six games... In 2015-16, he led all defencemen in the Swedish Jr. A League with 19 goals and 41 points.



### MATEJ BLUMEL

POSITION: LW SHOOTS: L HEIGHT: 6'0" WEIGHT: 186 lbs

DOB: May 31, 2000 BIRTHPLACE: Tabor, CZE HOMETOWN: Pardubice, CZE

**OILERS STATUS:** Unsigned draft pick

NHL DRAFT: Edmonton's fourth round selection, 100th overall, in the 2019 NHL Draft

				REG	ULAR SE <i>i</i>	ISON					PLAY0	FFS		
SEASON	TEAM	LEAGUE	GP	G	Α	PTS	PIM	+/-	GP	G	Α	PTS	PIM	+/-
2016-17	Pardubice U20	CZE U20	3	1	2	3	2	1	-	-	-	-	-	-
2017-18	Czech Rep U18	HlinkaCup	7	2	2	4	6	0	Wor	n a silve	er meda	al		
2017-18	Waterloo	USHL	50	8	10	18	10	-2	2	0	0	0	0	0
2017-18	Czech Rep U18	WU18	7	2	2	4	6	0	Fini	ished fo	urth ov	erall		
2018-19	Waterloo	USHL	58	30	30	60	22	4	4	3	1	4	2	-3
2018-19	Czech Rep U19	WJAC	6	2	4	6	0	-						
2019-20	HC Dynamo	CZECH	31	4	1	5	18	4	-	-	-	-	-	-
2019-20	Czech Rep U20	WJHC	13	3	3	6	2	2	-	-	-	-	-	-
	CZECH TOTALS		31	4	1	5	18	4	-	-	-	-	-	-
	WJHC TOTALS		13	3	3	6	2	2	-	-	-	-	-	-
	USHL TOTALS		108	38	40	78	32	2	6	3	1	4	2	-3
	CZE U20 TOTALS		3	1	2	3	2	1	-	-	-	-	_	-

Represented Czech Republic at the 2020 World Junior Hockey Championship... Finished second in team scoring with the Waterloo (USHL) in 2018-19, with 60 points (30G, 30A) in 59 games... Played for the Czech Republic U18 Team at the 2018 World U18 Hockey Championship, finishing fourth overall... Played in the 2018 USHL/NHL Top Prospects Game, scoring one goal... Joined the USHL's Waterloo Black Hawks for the 2017-18 season... Won a silver medal with the Czech Republic at the 2017 Hlinka Memorial Tournament (now the Hlinka Gretzky Cup)... Played for the Czech Republic Under-17 team at the 2016 World Under-17 Challenge, losing in the quarter-finals... As a 16 year old, he scored 50 points (31G, 19A) in 25 games with HC Dynamo Pardubice U18 in the Czech U18 league... A childhood teammate of fellow Oilers prospect Tomas Mazura.





### **75 I EVAN BOUCHARD**

POSITION: D SHOOTS: R HEIGHT: 6'2" WEIGHT: 194 lbs

DOB: October 20, 1999 BIRTHPLACE: Oakville, ON HOMETOWN: Oakville, ON

OILERS STATUS: Signed through 2021-22

NHL DRAFT: Edmonton's first round selection, 10th overall, in the 2018 NHL Draft

				REG	iular se <i>i</i>				PLAY0	FFS				
SEASON	TEAM	LEAGUE	GP	G	Α	PTS	PIM	+/-	GP	G	Α	PTS	PIM	+/-
2015-16	London	OHL	43	2	15	17	24	15	10	0	2	2	2	3
2016-17	CAN U18	Hlinka	4	0	0	0	0	-	Fin	ished fi	fth over	all		
2016-17	London	OHL	68	11	33	44	24	30	14	3	4	7	6	4
2017-18	London	OHL	67	25	62	87	54	23	4	1	4	5	6	-5
2018-19	EDMONTON	NHL	7	1	0	1	2	-5	-	-	-	-	-	-
2018-19	London	OHL	45	16	37	53	40	28	11	4	17	21	6	4
2018-19	CAN U20	WJHC	5	0	3	3	0	6	Fin	ished s	ixth ove	rall		
2018-19	Bakersfield	AHL	-	-	-	-	-	-	8	3	5	8	6	3
2019-20	Bakersfield	AHL	54	7	29	36	42	-10	-	-	-	-	-	-
2020-21	Sodertalje	SWE-2	23	6	11	17	76	-3	-	-	-	-	-	-
	NHL TOTALS		7	1	0	1	2	-5	-	-	-	-	-	-
	AHL TOTALS		54	7	29	36	42	-10	8	3	5	8	6	3
	SWE-2 TOTALS		23	6	11	17	76	-3	-	-	-	-	-	-
	OHL TOTALS		223	54	147	201	142	96	39	8	27	35	20	6

Led all Bakersfield defencemen in scoring with 36 points, in his first full AHL season... Scored his first NHL goal on Oct. 25/18 vs. WSH... Played in his first NHL game on Oct. 6/18 @ NJD... Joined Bakersfield (AHL) during the Calder Cup Playoffs, leading the team's defencemen in scoring, with eight points (3G, 5A) in eight games... Played four years with the OHL's London Knights, serving as team captain for his final two seasons... Won the Max Kaminsky Award as the OHL's Top Defenceman in 2018-19... Played for Canada at the 2019 World Junior Hockey Championship... Signed a three-year entry level contract with the Oilers on July 17, 2018... Led London in scoring in 2017-18... A finalist for the Max Kaminsky Trophy as OHL Defenceman of the Year and the Red Tilson Trophy as Most Valuable Player in 2017-18... Played for Canada's National Under-18 Team at the 2016 Hlinka Cup (now the Hlinka Gretzky Cup), where Canada finished fifth.



### SKYLER BRIND'AMOUR

POSITION: C SHOOTS: L HEIGHT: 6'2" WEIGHT: 184 lbs

DOB: July 27, 1999 BIRTHPLACE: Raleigh, NC HOMETOWN: Raleigh, NC

REGILIAR SEASON

OILERS STATUS: Unsigned draft pick

NHL DRAFT: Edmonton's sixth round selection, 177th overall, in the 2017 NHL Draft

				ILLU	DEMIN SER	เงบห				ILAIU	113			
SEASON	TEAM	LEAGUE	GP	G	Α	PTS	PIM	+/-	GP	G	Α	PTS	PIM	+/-
2016-17	Selects Academy	USPHL 18U	J 6	3	6	9	2	n/a	1	0	1	1	2	n/a
2016-17	Team USA	USHL	8	1	0	1	0	-10	-	-	-	-	-	-
2016-17	USA U17	USDP	6	1	0	1	0	n/a	-	-	-	-	-	-
2016-17	USA U18	USDP	2	0	0	0	0	n/a	-	-	-	-	-	-
2017-18	Chilliwack	BCHL	52	10	14	24	34	n/a	7	0	3	3	2	n/a
2017-18	Chilliwack	RBC Cup	6	1	4	5	6	n/a	Wo	n RBC C	up			
2018-19	Chilliwack	BCHL	52	13	31	44	39	n/a	11	2	3	5	6	
2019-20	Quinnipiac	NCAA	34	4	9	13	16	0	-	-	-	-	-	-
	NCAA TOTALS		34	4	9	13	16	0	-	-	-	-	-	-
	BCHL TOTALS		104	23	45	68	73	n/a	18	2	6	8	8	n/a
	USHL TOTALS		8	1	0	1	0	-10	-	-	-	-	-	-
	USPHL U18 TOTALS	3	6	3	6	9	2	n/a	1	0	1	1	2	n/a

DI VAUEEC

Played his first season at Quinnipiac University in 2019-20... Completed his second season with the BCHL's Chilliwack Chiefs in 2019... Finished fourth in team scoring in Chilliwack, ranking third in assists and second in power play assists (14)... Named Chilliwack's captain on Jan. 24, 2019... Helped Chilliwack capture the 2018 RBC Cup, posting five points in six games... Attended the selection camp for the Canada Junior A West Team, prior to the World Junior A Challenge... Son of former NHL forward and current Head Coach of the NHL's Carolina Hurricanes, Rod Brind'amour.





### 86 | PHILIP BROBERG

POSITION: D SHOOTS: L HEIGHT: 6'4" WEIGHT: 197 lbs

DOB: June 25, 2001 BIRTHPLACE: Orebro, SWE HOMETOWN: Orebro, SWE

OILERS STATUS: Edmonton's first round selection, 8th overall, in the 2019 NHL Draft NHL DRAFT: Edmonton's first round selection, 8th overall, in the 2019 NHL Draft

				REGU	LAR SEA	SON					PLAY0	FFS		
SEASON	TEAM	LEAGUE	GP	G	Α	PTS	PIM	+/-	GP	G	Α	PTS	PIM	+/-
2017-18	Orebro HK J20	SWE JR SE	15	0	2	2	0	-1	-	-	-	-	-	-
2017-18	AIK J20	SWE JR SE	23	6	7	13	6	5	2	1	2	3	0	6
2018-19	SWE U18	HG Cup	5	3	1	4	4	n/a	Wo	n silver	medal			
2018-19	AIK J20	SWE JR SE	8	2	6	8	8	3	3	0	1	1	0	3
2018-19	AIK	SWE A	41	2	7	9	14	-1	3	0	0	0	0	-1
2018-19	SWE U20	WJHC	4	0	1	1	0	2	Fin	ished fit	fth over	all		
2018-19	SWE U18	WU18	7	2	4	6	6	2	Wo	n gold n	nedal			
2019-20	Skelleftea AIK	SHL	45	1	7	8	6	-1	-	-	-	-	-	-
	SHL TOTALS		45	1	7	8	6	-1	-	-	-	-	-	-
	SWE A TOTALS		41	2	7	9	14	-1	3	0	0	0	0	-1
	SWE JR SE TOTALS		46	8	15	23	14	7	5	1	3	4	0	9

Joined the Oilers as a part of the 2020 Stanley Cup Playoff roster in Hub City... Played his first season with Skelleftea AlK of the Swedish Hockey League 2019-20 season... Played for AlK in the Sweden Allsvenskan, the second top professional league in Sweden... Won a gold medal with Sweden at the 2019 World U18 Hockey Championship, where he was named Top Defenceman... Played for Sweden at the 2019 World Junior Hockey Championship in Vancouver, BC, losing in the quarterfinals... Helped Sweden reach the final game at the 2019 Hlinka Gretzky Cup in Edmonton, AB... Played for Sweden at the 2017 World Under-17 Challenge.



### **MATTHEW CAIRNS**

POSITION: D SHOOTS: L HEIGHT: 6'3" WEIGHT: 210 lbs

DOB: April 27, 1998 BIRTHPLACE: Mississauga, ON HOMETOWN: Mississauga, ON

**OILERS STATUS:** Unsigned draft pick

NHL DRAFT: Edmonton's third round selection, 84th overall, in the 2016 NHL Draft

				REG	ULAR SE <i>f</i>	ISUN					PLAYU	FF8		
SEASON	TEAM	LEAGUE	GP	G	Α	PTS	PIM	+/-	GP	G	Α	PTS	PIM	+/-
2014-15	Toronto	OJHL	53	1	9	10	54	n/a	22	1	3	4	18	n/a
2015-16	Georgetown	OJHL	46	9	24	33	42	n/a	22	3	16	19	30	n/a
2016-17	Fargo	USHL	17	0	4	4	12	7	-	-	-	-	-	-
2016-17	Powell River	BCHL	18	2	14	16	26	0	11	0	2	2	10	0
2017-18	Cornell	ECAC	10	1	0	1	0	1	0	0	0	0	0	0
2018-19	Cornell	ECAC	32	2	2	4	20	-2	-	-	-	-	-	-
2019-20	Cornell	ECAC	19	0	1	1	4	4	-	-	-	-	-	-
	NCAA TOTALS		61	3	3	6	24	3	-	-	-	-	-	-
	BCHL TOTALS		18	2	14	16	26	0	11	0	2	2	10	0
	USHL TOTALS		17	0	4	4	12	7	-	-	-	-	-	-
	OJHL TOTALS		99	10	33	43	96	0	44	4	19	23	48	0

DI AVOFFO

Cairns transfered to University of Minnesota-Duluth (NCHC) for his senior year... Played his junior year at Cornell University (ECAC) in 2019-20... Went from 10 games played to 32 games played in his sophomore season in 2018-19... Had a season-high three shots on net on Jan. 26 vs. Colgate... Played some games at forward, even taking two faceoffs on Jan. 19 vs. Dartmouth, going 1/2 (50%)... Scored his first collegiate goal on Feb. 24 vs. Union... Enrolled in the College of Agriculture and Life Sciences and the SC Johnson College of Business... Started the 2016-17 season with the USHL's Fargo Force, but moved to the BCHL's Powell River Kings in January... Named the recipient of the OJHL Top Prospect Award in 2015-16, as selected by NHL Central Scouting... Coached by former Oiler Paul Coffey in midget with the Toronto Marlboros AAA.





### MAXIM DENEZHKIN

POSITION: C SHOOTS: L HEIGHT: 5'10" WEIGHT: 165 lbs

DOB: December 10, 2000 BIRTHPLACE: Yaroslavl, RUS HOMETOWN: Yaroslavl, RUS

OILERS STATUS: Unsigned draft pick

NHL DRAFT: Edmonton's seventh round selection, 193rd overall, in the 2019 NHL Draft

				REG	ULAR SE <i>a</i>				PLAYO	FFS				
SEASON	TEAM	LEAGUE	GP	G	Α	PTS	PIM	+/-	GP	G	Α	PTS	PIM	+/-
2016-17	Yaroslavl-2	NMHL	19	4	8	12	18	9	7	3	2	5	10	2
2017-18	Loko Yaroslavl	MHL	41	4	11	15	20	12	0	0	0	0	0	0
2017-18	Loko Yaroslavl-2	NMHL	12	3	4	7	34	6	10	1	2	3	4	0
2018-19	Yaroslavl	KHL	1	0	0	0	0	-1	-	-	-	-	-	-
2018-19	Loko Yaroslavl	MHL	51	22	17	39	22	27	12	1	6	7	8	5
2018-19	Loko Yaroslavl-2	NMHL	3	0	1	1	4	-1	-	-	-	-	-	-
2019-20	Yaroslavl	KHL	1	0	0	0	2	-1						
2019-20	Buran Voro	VHL	2	0	1	1	0	-2						
2019-20	Loko Yaroslavl	MHL	52	19	25	44	36	28	3	2	3	5	2	3
	KHL TOTALS		2	0	0	0	2	-2	-	-	-	-	-	-
	VHL TOTALS		2	0	1	1	0	-2	-	-	-	-	-	-
	MHL TOTALS		144	45	53	98	78	67	12	1	6	7	8	5

Posted a career high in MHL points (44) and assists (25) in 2019-20... Led Loko Yaroslavl (MHL) in regular season goals and points in 2018-19... Helped Loko Yaroslavl capture a second consecutive Kharlamov Cup, as champions of the MHL (Russian Junior League) in 2018-19... Scored the game-winning goal in the final game of the MHL finals, clinching the Cup for his team... Helped Loko Yaroslavl capture the 2018 Junior Club World Cup in Sochi, Russia, an international tournament featuring eight club teams from around the world... Appeared in first KHL game with Lokomotiv Yaroslavl against Sibir Novosibirsk on Dec. 18, 2018... Also won the Kharlamov Cup with Loko Yaroslavl in 2017-18... Helped Russia win a bronze medal at the 2016 World Under-17 Challenge in Sault Ste. Marie, ON, posting three assists in six games... Played for Russia at the 2016 Youth Olympics in Lillehammer, Norway, winning a bronze medal... Posted two points (1G, 1A) for Russia at the 2016 Youth Olympics.



### **FILIP ENGARAS**

POSITION: C SHOOTS: R HEIGHT: 6'0" WEIGHT: 198 lbs

DOB: May 16, 1999 BIRTHPLACE: Stockholm, SWE HOMETOWN: Stockholm, SWE

**OILERS STATUS:** Unsigned draft pick

NHL DRAFT: Edmonton's sixth round selection, 169th overall, in the 2020 NHL Draft

				REG	ULAR SEA	NOON					<b>PLAYO</b>	FFS		
SEASON	TEAM	LEAGUE	GP	G	Α	PTS	PIM	+/-	GP	G	Α	PTS	PIM	+/-
2015-16	Skelleftea	SWE-20	10	0	1	1	0	-1	-	-	-	-	-	-
2015-16	Skelleftea	WU-17	6	1	1	2	6	0	-	-	-	-	-	-
2016-17	Skelleftea	SWE-20	38	10	9	19	14	-5	-	-	-	-	-	-
2016-17	Skelleftea	SHL	4	0	0	0	0	0	-	-	-	-	-	-
2017-18	Skelleftea	SWE-20	40	16	18	34	16	17	3	2	0	2	0	-1
2017-18	Skelleftea	SHL	2	0	0	0	0	0	-	-	-	-	-	-
2017-18	Sweden	WU-19	4	2	0	2	6	3	-	-	-	-	-	-
2018-19	Sweden	WU-20	3	0	0	0	2	-1	-	-	-	-	-	-
2019-20	New Hampshire	NCAA	25	8	7	15	6	-4						
	NCAA TOTALS		25	8	7	15	6	4	-	-	-	-	-	-
	SHL TOTALS		2	0	0	0	0	0	-	-	-	-	-	-
	SWE-20 TOTALS		88	26	28	54	30	11	5	2	0	2	0	-1

Currently playing at the University of New Hampshire in the NCAA... Drafted by Edmonton in the sixth round, 169th overall in the 2020 NHL Draft...Played on Team Sweden U20 team in 2019... Played in two games with Skelleftea in the Swedish Hockey League (SHL)... Served as captain for Skelleftea in the Swedish under-20 junior league in 2017-18.





## **33 I ANTON FORSBERG**

POSITION: G CATCHES: L HEIGHT: 6'3" WEIGHT: 192 lbs

DOB: November 27, 1992 BIRTHPLACE: Harnosand, SWE HOMETOWN: Harnosand, SWE

OILERS STATUS: Signed through the 2020-21 season

NHL DRAFT: Columbus' seventh round selection, 188th overall, in the 2011 NHL Draft

					REGUL	.AR SE/	ASON							PLAYOF	FS		
SEASON	TEAM	LEAGUE	GP	W	L	OT/T	MIN	GA	SO	GAA	GP	W	L	MIN	GA	SO	GAA
2011-12	MODO	SWE-20	14	11	3	0	609	32	0	2.12	-	-	-	-	-	-	-
2011-12	Sweden	WJHC	2	1	0	0				0.99	-	-	-	-	-	-	-
2012-13	Sodertalje	SWE-AS	33	24	9	0	1,972	67	3	2.04	-	-	-	-	-	-	-
2012-13	Kvalserien	SHL	-	-	-	-	-	-	-	-	8	2	5				2.99
2013-14	MODO	SHL	22	11	11	0	1,304	53	1	2.44	-	-	-	-	-	-	-
2013-14	Sprinfield	AHL	4	3	0	0	212	4	0	1.13	2	0	1				3.03
2014-15	COLUMBUS	NHL	5	0	4	0	255	20	0	4.69	-	-	-	-	-	-	-
2014-15	Springfield	AHL	30	20	8	1	1,764	59	3	2.01	-	-	-	-	-	-	-
2015-16	COLUMBUS	NHL	4	1	3	0	178	9	0	3.03							
2015-16	Erie	AHL	41	23	10	6	2,302	92	2	2.40	10	9	0				1.34
2016-17	COLUMBUS	NHL	1	0	1	0	58	4	0	4.10	-	-	-	-	-	-	-
2016-17	Cleveland	AHL	51	27	17	6	2,977	113	4	2.40	-	-	-	-	-	-	-
2017-18	CHICAGO	NHL	35	10	16	4	1,714	85	0	2.97	-	-	-	-	-	-	-
2018-19	Rockford	AHL	32	15	15	3	1,906	84	0	2.64	-	-	-	-	-	-	-
2019-20	CAROLINA	NHL	3	1	1	0	143	8	0	3.35	-	-	-	-	-	-	-
2019-20	Charlotte	AHL	27	15	9	2	1,568	77	0	2.95	-	-	-	-	-	-	-
	NHL TOTALS		48	12	25	4	2,350	126	0	3.22							
	AHL TOTALS		185	103	59	18	10,729	429	9	2.40	12	9	1	-	-	-	1.49
	SHL TOTALS		22	11	11	0	1,304	53	1	2.44	8	2	5				2.99
	SWE-AS TOTALS		33	24	9	0	1.972	67	3	2.04							

2019-20: Completed his second NHL/Hurricanes in his fifth NHL season and first with Carolina... Posted a 1-1-0 record with a 3.35 goals-against average and a .897 save percentage in three games with the Hurricanes... Spent the majority of the season with Charlotte (AHL), posting a 15-9-2 record with a 2.95 goalsagainst average and a .905 save percentage... Earned the win at Springfield (10/6) in his Checkers debut...Tallied 35 saves at Hershey (11/16)... Stopped 26 of 27 shots at Providence (1/5) to earn his fourth consecutive victory... Recorded a season-high 42 saves in a win against Rochester (2/12)... Recalled to Carolina (2/23)... Made 29 saves in his Hurricanes debut vs. COL (2/28)... Made 17 saves at MTL (2/29)... Stopped 24 of 26 shots and earned his first Hurricanes win at NYI (3/7). 2018-19: Completed his fifth AHL season... Appeared in 32 games with Rockford... Posted a 15-15-2 record with a 2.64 goals-against average and .919 save percentage... Stopped 41 of 43 shots faced in win vs. Grand Rapids (12/7)... Made 49 saves in overtime loss vs. Texas (12/15)... Made 45 saves on 46 shots in win vs. Wilkes-Barre/Scranton (2/6)... Stopped 46 of 48 shots in win at Grand Rapids (3/15)... 2017-18: Posted a 10-16-4 record, 2.97 goals-against average and .908 save percentage in 35 NHL games with Chicago... Made 40 saves in overtime loss vs. EDM (10/19)... Made 35 saves in win at CAR (11/11)... Stopped 33 of 35 shots faced in shootout loss at DAL (12/2)... Made 32 saves in win vs. EDM (1/7)... Stopped 42 of 43 shots faced in win at NSH (1/30)... Made 32 saves in win vs. OTT (2/21)... Stopped 31 of 32 shots faced in win vs. BOS (3/11)... Made 31 saves on 32 shots in win at NYI (3/24)... 2016-17: Posted a 27-17-4 record, 2.28 goals-against average, .926 save percentage and four shutouts in 51 AHL games with Cleveland... Finished third in the league in save percentage... Also appeared in one NHL game with Columbus... Made 42 saves at Grand Rapids (11/9)... Made 43 saves at Grand Rapids (11/25)... Made 42 saves in win at Grand Rapids (11/30)... Won six consecutive starts from 12/9-1/7... Posted a 28-save shutout vs. Grand Rapids (12/30)... Recalled by Columbus (1/9)... Made 23 saves at CAR (1/10)... Reassigned to Cleveland (1/12)... Named to 2017 AHL All-Star Game... Earned a 28-save shutout at lowa (2/19)... Won five consecutive starts from 3/18-3/28... Stopped 51 of 52 shots faced in win vs. lowa (3/24)... Posted a 37-save shutout vs. lowa (3/26)... Recorded a 27-save shutout at Milwaukee (4/7)... Traded to Chicago (6/23)... 2015-16: Made 41 AHL appearances with Lake Erie, tallying a 23-10-5 record, 2.40 goals-against average, .914 save percentage and two shutouts... Calder Cup Champion... Also played four NHL games with Columbus, posting a 1-3-0 record, 3.03 goals-against average and .907 save percentage... Began the season in the AHL... Recorded a point in eight straight decisions from 11/8-12/12 (7-0-1)... Recalled by Columbus (1/2)... Stopped all six shots faced in relief and earned first career NHL win vs. WSH (1/2)... Reassigned to Lake Erie (1/15)... Made 43 saves vs. Grand Rapids (1/20)... Posted a 36-save shutout vs. Milwaukee (3/1)... Earned a 19-save shutout vs. Manitoba (3/19)... Earned a 9-0 record, 1.34 goals-against average, .949 save percentage and two shutouts in 10 AHL playoff games... Led all AHL playoff goaltenders in goals-against average and save percentage... Posted a 26-save shutout vs. Ontario (5/24)... Stopped 41 of 42 shots faced in double-overtime win vs. Ontario (5/26)... Stopped all 23 shots faced for a shutout in Calder Cup-clinching win vs. Hershey (6/11)... 2014-15: Posted a 20-8-1 record, 2.01 goals-against average, .927 save percentage and three shutouts in 30 AHL games with Springfield... Finished third in the AHL in goals-against average and fourth in save percentage... Appeared in five NHL games with Columbus, registering an 0-4-0 record, 4.69 goals-against average and .866 save percentage... Began the season in the AHL... Recalled by Columbus (10/28)... Made 26 saves in NHL debut at NJ (11/1)... Reassigned to Springfield (11/14)... Won 10 consecutive starts from 11/15-12/6... Stopped all 33 shots faced for first career AHL shutout at Worcester (11/15)... Named AHL Goaltender of the Month for November... Posted a 30-save shutout at Hairford (12/6)... Named to 2015 AHL All-Star Game... Recalled by Columbus (1/26)... Made 40 saves at NYI (2/14)... Reassigned to Springfield (2/25)... Earned a 22-save shutout vs. Bridgeport (2/28)... 2013-14: Posted an 11-11-0 record with a 2.44 goals-against average, .920 save percentage and one shutout in 22 SHL games with MODO... Won five consecutive starts from 10/5-10/30... Made 26 saves for first career SHL shutout vs. Leksands IF (1/29)... Appeared in four AHL games with Springfield, tallying a 3-0-0 record, and 1.13 goals-against average... Made AHL debut and earned first career AHL win with 25 saves at Bridgeport (4/1)... Played two AHL playoff games, earning an 0-1 record, 3.03 goals-against average and .917 save percentage... Made AHL playoff debut with nine saves in relief at Providence (4/29)... 2012-13: Made 33 Allsvenskan appearances with Sodertalje, posting a 24-9-0 record, 2.04 goals-against average, .933 save percentage and three shutouts... Finished third in the league in save percentage and fourth in goals-against average..... 2011-12: Played 15 SHL games with MODO, registering a 4-5-0 record, 3.05 goals-against average and .901 save percentage... Made 33 saves in SHL debut vs. HV71 (9/29)... Stopped 36 of 37 shots faced for first career SHL win vs. Lulea HF (10/15)... Also appeared in 14 SuperElit games with MODO U20, recording a 2.12 goals-against average, .925 save percentage and two shutouts... Played four SuperElit playoff games, earning a 3.39 goals-against average and .891 save percentage.





### 45 I JOSEPH GAMBARDELLA

POSITION: C SHOOTS: L HEIGHT: 5'10" WEIGHT: 196 lbs

DOB: December 1, 1993 BIRTHPLACE: Staten Island, NY HOMETOWN: Staten Island, NY

OILERS STATUS: Signed through the 2018-19 season

NHL DRAFT: Signed as an undrafted free agent by the Oilers on March 28, 2017

				REG	<b>ULAR SEA</b>	NOON					<b>PLAYO</b>	FFS		
SEASON	TEAM	LEAGUE	GP	G	Α	PTS	PIM	+/-	GP	G	Α	PTS	PIM	+/-
2011-12	NJ Rockets	ATJHL	24	21	7	28	25	n/a	-	-	-	-	-	-
2011-12	Des Moines	USHL	31	4	5	9	2	n/a	-	-	-	-	-	-
2012-13	Des Moines	USHL	48	15	21	36	26	n/a	-	-	-	-	-	-
2013-14	UMass Lowell	H-East	41	5	5	10	8	8	-	-	-	-	-	-
2014-15	UMass Lowell	H-East	38	14	16	30	6	14	-	-	-	-	-	-
2015-16	UMass Lowell	H-East	40	10	27	37	2	17	-	-	-	-	-	-
2016-17	UMass Lowell	H-East	41	18	34	52	22	21	-	-	-	-	-	-
2016-17	Bakersfield	AHL	2	0	0	0	0	0	-	-	-	-	-	-
2017-18	Bakersfield	AHL	50	13	6	19	16	-1	-	-	-	-	-	-
2018-19	EDMONTON	NHL	15	0	3	3	2	2	-	-	-	-	-	-
2018-19	Bakersfield	AHL	50	29	19	48	19	19	10	6	4	10	0	2
2019-20	Bakersfield	AHL	50	14	14	28	11	-19	-	-	-	-	-	-
	NHL TOTALS		15	0	3	3	2	2	-	-	-	-	-	-
	AHL TOTALS		156	57	41	98	46	-3	10	6	4	10	0	2
	NCAA TOTALS		160	47	82	129	38	61	-	-	-	-	-	-
	USHL TOTALS		79	19	26	45	28	n/a	_	_	-	_	_	_

Entering his fourth full professional season... Ranked second on Bakersfield in goals (14) in 2019-20... Led Bakersfield (AHL) with 29 goals in 2018-19, in only 50 games, a team record... Ranked second in playoff scoring with Bakersfield, registering 10 points (6G, 4A) in 10 games... Scored the first post-season hat trick in AHL for Bakersfield... Name to the 2019 AHL AH-Star Classic... Made his NHL debut with Edmonton on New Year's Eve, Dec. 31, 2018 vs. WPG... Registered his first NHL point, an assist, on Mar. 21 vs. CBJ... Registered his first three NHL points in consecutive games, from Mar. 21-26, vs. CBJ. OTT and LAK... Registered his first professional point in his first AHL game of the 2017-18 season, an assist, on Oct. 12 vs. San Antonio... Scored his six that page of the 2017-18 season, an assist, on Oct. 12 vs. San Antonio... Scored his six that page of the 2017-18... Named to the Hockey East AH-Tournament Team for his six-point (1G, 5A) effort and plus four rating in five contests... Was the first UMass Lowell player ever to win the Walter Brown Award, given annually to the top American born player in New England.



### **DYLAN HOLLOWAY**

POSITION: LW SHOOTS: L HEIGHT: 6'1" WEIGHT: 203 lbs

DOB: 9/23/2001 BIRTHPLACE: Calgary, AB HOMETOWN: Calgary, AB

**OILERS STATUS:** Unsigned draft pick


NHL DRAFT: Edmonton's first round selection, 14th overall, in the 2020 NHL Draft

				KEU	OLAK SE	เอบเง					FLAIU	ггэ		
SEASON	TEAM	LEAGUE	GP	G	Α	PTS	PIM	+/-	GP	G	Α	PTS	PIM	+/-
2016-17	Okotoks	AJHL	2	0	0	0	0	-	-	-	-	-	-	-
2017-18	Okotoks	AJHL	28	11	16	27	16	-	15	5	2	7	10	-
2017-18	Can U17	WHC-17	6	1	0	1	0	-						
2018-19	Okotoks	AJHL	53	40	48	88	56	-						
2018-19	Can U18	WJC-18	7	2	2	4	10	3						
2019-20	Wisconsin	NCAA	35	8	9	17	49	-3						
2020-21	Canada	WJHC	6	1	1	2	2	7						
	AJHL TOTALS		83	51	64	115	72	-	26	14	6	29	36	-
	NCAA TOTALS		35	8	9	17	49	-3						

DI AVOEEC

Playing in his second NCAA season with University of Wisconsin... Represented Team Canada at the 2021 World Junior Hockey Championship, winning a silver medal... Named the 2019 RBC CJHL Player of the Year... Won gold at the 2019 Hlinka Gretzky Cup... Named the 2019 AJHL Most Valuable PLayer... Named to the 2019 AJHL South All-Star Team... Won the 2018 WJAC-19... Won a silver medal at the U17 WHC... Named to the 2018 AJHL South All-Rookie Team...Drafted by the Everett Silvertips in the sixth round, 121st overall in the 2016 WHL Bantam Draft.





### PHILIP KEMP

POSITION: D SHOOTS: R HEIGHT: 6'3" WEIGHT: 201 lbs

DOB: February 12, 1999 BIRTHPLACE: Greenwich, CT HOMETOWN: Greenwich, CT

OILERS STATUS: Signed through the 2022-23 season

NHL DRAFT: Edmonton's seventh round selection, 208th overall, in the 2017 NHL Draft

				REGI	JLAR SEA	SON					PLAY0	FFS		
SEASON	TEAM	LEAGUE	GP	G	Α	PTS	PIM	+/-	GP	G	Α	PTS	PIM	+/-
2015-16	USA U18	USHL	35	1	3	4	2	-16	-	-	-	-	-	-
2016-17	USA U18	USHL	25	2	2	4	8	7	-	-	-	-	-	-
2016-17	USA U18	USNTDP	39	3	6	9	14	-						
2016-17	USA U18	WU18	7	0	2	2	2	7	Wor	n gold n	nedal			
2017-18	Yale	ECAC	26	3	5	8	8	7	-	-	-	-	-	-
2018-19	Yale	ECAC	30	3	5	8	35	-9	-	-	-	-	-	-
2018-19	USA U20	WJHC	7	0	1	1	0	2	-	-	-	-	-	-
2019-20	Yale	ECAC	32	3	8	11	10	4	-	-	-	-	-	-
	NCAA TOTALS		88	9	18	27	53	2	-	-	-	-	-	-
	WJHC TOTALS		7	0	1	1	0	2	-	-	-	-	-	-
	USHL TOTALS		60	3	5	8	10	-9	-	-	-	-	-	-

Named team captain for his senior season at Yale University in 2020... Won a silver medal as captain with Team USA at the 2020 U20 World Junior Hockey Championship... Played for Team USA at the 2018 World Junior Hockey Showcase in August, 2018 in Kamloops, BC... Posted eight points (3G, 5A) in 26 games in his freshman season in 2017-18... Named to the ECAC 2017-18 All-Academic Team... Attended the US National Junior Team Selection Camp prior to the 2018 World Junior Hockey Championship... Completed two seasons with the U.S. National Team Development Program, serving as captain with both the under-17 and under-18 teams... Won a gold medal as an alternate captain with the U.S. at the 2017 U18 World Hockey Championship... His brother Larken played lacrosse for the NLL's Denver Outlaws in 2017-18... His grandfather Phil played football and baseball at Yale in the 1950's and was part of two College World Series teams... His great uncle, Frank Kemp, was a star on the Yale football team in the 1950's.



### MICHAEL KESSELRING

POSITION: D SHOOTS: R HEIGHT: 6'5" WEIGHT: 205 lbs

DOB: January 13, 2000 BIRTHPLACE: Florence, NC HOMETOWN: Manchester, NH

**OILERS STATUS:** Unsigned draft pick

NHL DRAFT: Edmonton's sixth round selection, 164th overall, in the 2018 NHL Draft

				KEG				PLAYU	112					
SEASON	TEAM	LEAGUE	GP	G	Α	PTS	PIM	+/-	GP	G	Α	PTS	PIM	+/-
2014-15	New Hampton	USHS CT	36	3	4	7	-	-	-	-	-	-	-	-
2015-16	New Hampton	USHS CT	40	5	11	16	-	-	-	-	-	-	-	-
2016-17	New Hampton	USHS CT	30	8	20	28	-	-	-	-	-	-	-	-
2017-18	New Hampton	USHS CT	38	11	23	34	23	-	-	-	-	-	-	-
2017-18	Des Moines	USHL	12	0	2	2	2	-3	-	-	-	-	-	-
2018-19	Des Moines	USHL	33	2	10	12	8	5	-	-	-	-	-	-
2018-19	Fargo	USHL	33	7	15	22	20	2	2	0	0	0	0	-4
2019-20	Northeastern	NCAA	34	2	3	5	35	-2	-	-	-	-	-	-
	NCAA TOTALS		34	2	3	5	35	-2	-	-	-	-	-	-
	USHS TOTALS		144	27	58	85	-	-	-	-	-	-	-	-
	USHL TOTALS		78	9	27	36	30	4	2	0	0	0	0	-4

DI AVOETO

Played his freshmen season at Northeastern University in 2019-20... Split his 2018-19 season between Des Moines and Fargo of the USHL... Posted 22 points (7G, 15A) in 33 games with Fargo... Acquired by Fargo from Des Moines in a trade on Jan. 8, along with forward in exchange for forward Michael Mancinelli... Played four seasons at New Hampton School in New Hampshire, serving as an alternate captain in 2017-18... Was selected by Des Moines in the 11th round, 173rd overall, in the 2017 USHL Draft... His father Casey played at Merrimack College, and appeared in 281 games in the ECHL... Played for Team Kelly in the 2017 USA Hockey Boys Select 17 Development Camp in June, 2017 in Amherst, NY, posting three points (2G, 1A) in five games.





### ILYA KONOVALOV

POSITION: G CATCHES: L HEIGHT: 6'0" WEIGHT: 194 lbs

DOB: July 13, 1998 BIRTHPLACE: Yaroslavl, RUS HOMETOWN: Yaroslavl, RUS

**OILERS STATUS:** Unsigned draft pick

NHL DRAFT: Edmonton's third round selection, 85th overall, in the 2019 NHL Draft

					REGUL	AR SEA	SON							PLAYOF	FS		
SEASON	TEAM	LEAGUE	GP	W	L	OT/T	MIN	GA	SO	GAA	GP	W	L	MIN	GA	SO	GAA
2014-15	Loko Yaroslavl U20	MHL-B	11	7	2	1	513	13	2	1.52	-	-	-	-	-	-	-
2015-16	Loko Yaroslavl U20	MHL-B	16	11	3	1	928	24	3	1.55	-	-	-	-	-	-	-
2015-16	Loko Yaroslavl U20	MHL	11	7	1	2	603	16	3	1.59	-	-	-	-	-	-	-
2016-17	Loko Yaroslavl U20	MHL-B	1	0	1	0	59	2	0	2.05	2	2	0	121	2	1	0.99
2016-17	Loko Yaroslavl U20	MHL	32	17	11	3	1,741	55	7	1.90	4	1	3	251	7	1	1.67
2017-18	Loko Yaroslavl U20	MHL	11	9	0	2	669	20	2	1.79	16	12	2	1020	21	4	1.23
2017-18	HK Ryazan	VHL	12	3	5	2	598	21	0	2.11	-	-	-	-	-	-	-
2017-18	Lokomotiv Yaroslavl	KHL	7	5	1	0	385	10	0	1.56	-	-	-	-	-	-	-
2018-19	Lokomotiv Yaroslavl	KHL	45	25	15	1	2,417	76	10	1.89	8	3	3	422	17	1	2.42
2019-20	Lokomotiv Yaroslavl	KHL	40	14	18	6			4	2.45	5	2	2			0	3.64
	KHL TOTALS		92	44	34	7	2,802	86	14	1.84	13	5	5	422	17	1	2.42
	VHL TOTALS		12	3	5	2	598	21	0	2.11	-	-	-	-	-	-	-
	MHL TOTALS		54	33	12	7	3,013	91	12	1.81							

Entering his third full season with Lokomotiv Yaroslavl of the KHL... Named KHL Rookie of the Year for 2018-19... Named top goaltender in KHL for the month of February, 2019... Tied for second in the KHL with 10 shutouts, one behind the leader... Had three shutouts with Yaroslavl in which he made 30+ saves (Dec. 22 vs. Avangard, 42 saves; Jan. 27 vs. HC Sochi, 38 saves; Oct. 10 vs. SKA, 38 saves; Jan. 8 vs. CSKA, 32 saves)... Tied for fourth in the KHL with 25 wins in 2018-19... Made his KHL debut with Yaroslavl in 2017-18 on Nov. 17, 2017 against Salavat Yulaev, earning a 3-2 overtime victory, making 26 saves.



## 84 I WILLIAM LAGESSON

POSITION: D SHOOTS: L HEIGHT: 6'2" WEIGHT: 207 lbs

DOB: February 22, 1996 BIRTHPLACE: Gothenburg, SWE HOMETOWN: Gothenburg, SWE

DI AVOEEC

OILERS STATUS: Signed through the 2021-22 season


NHL DRAFT: Edmonton's fourth round selection, 91st overall, in the 2014 NHL Draft

DECILIAD CEACON

				REG	ULAK SE <i>F</i>	42NN					PLAYU	FF3		
SEASON	TEAM	LEAGUE	GP	G	Α	PTS	PIM	+/-	GP	G	Α	PTS	PIM	+/-
2012-13	Frolunda HC J20	Swe JE	6	0	0	0	0	4	2	0	0	0	0	0
2013-14	SWE U18	HLINKA	4	1	1	2	2	3Finishe	ed seventh ov	erall				
2013-14	Frolunda HC J20	Swe JE	44	8	12	20	30	27	3	0	1	1	2	1
2013-14	SWE U18	WU18	7	3	0	2	6	5Finishe	ed fourth over	all				
2014-15	Dubuque	USHL	52	2	14	16	79	18	8	1	1	2	4	5
2014-15	SWE U20	WJC	7	0	1	1	8	1Finishe	ed fourth over	all				
2015-16	U Mass (Amherst)	H-East	27	2	5	7	26	-6	-	-	-	-	-	-
2016-17	U Mass (Amherst)	H-East	36	2	6	8	28	-6	-	-	-	-	-	-
2017-18	Djurgardens IF	SHL	49	1	12	13	30	13	11	0	1	1	31	0
2018-19	Bakersfield	AHL	67	8	19	27	45	25	10	2	2	4	4	0
2019-20	EDMONTON	NHL	8	0	0	0	0	-4	-	-	-	-	-	-
2019-20	Bakersfield	AHL	25	3	7	10	18	2	-	-	-	-	-	-
	NHL TOTALS		8	0	0	0	0	-4	-	-	-	-	-	-
	AHL TOTALS		92	11	26	37	63	27	10	2	2	4	4	0
	SHL TOTALS		49	1	12	13	30	13	11	0	1	1	31	0
	NCAA TOTALS		63	4	11	15	54	-12	-	-	-	-	-	-
	USHL TOTALS		52	2	14	16	79	18	8	1	1	2	4	5
	SWE JUNIOR ELIT 1	TOTALS	50	8	12	20	30	31	5	0	1	1	2	1

Entering his third professional season in North America... Played in his first career NHL game on Dec. 31 vs. NYR... Led all Bakersfield defencemen with eight goals and a +25 plus-minus rating in 2018-19... All eight of his goals in 2018-19 were scored at even strength and three were game-winning goals... Had a career-high three points (1G, 2A) vs. San Diego on Feb. 9... Scored the game-winning overtime goal for Bakersfield in game # 3 of their second round series against San Diego... Loaned to Djurgardens IF of the Swedish Hockey League (SHL) by the Oilers for the 2017-18 season... Signed a three-year entry level contract with Edmonton on April 7, 2017... Played with the University of Massachussetts Minutemen for two seasons (2015-17)... Played for Sweden at the World U18 Men's Championship (2014) and the World Junior Hockey Championship (2015).





### RAPHAEL LAVOIE

POSITION: C/RW SHOOTS: R HEIGHT: 6'4" WEIGHT: 202 lbs

DOB: September 25, 2000 BIRTHPLACE: Montreal, QC HOMETOWN: Chambly, QC

**OILERS STATUS:** Unsigned draft pick

NHL DRAFT: Edmonton's second round selection, 38th overall, in the 2019 NHL Draft

				REG	ULAR SE <i>i</i>	ASON					PLAY0	FFS		
SEASON	TEAM	LEAGUE	GP	G	Α	PTS	PIM	+/-	GP	G	Α	PTS	PIM	+/-
2016-17	Halifax	QMJHL	32	6	3	9	26	0	6	1	1	2	6	-2
2017-18	Halifax	QMJHL	68	30	33	63	43	10	9	3	2	5	5	-2
2017-18	CAN U18	WU18	5	5	0	5	2	6	Fir	nished fo	ourth ov	erall		
2018-19	Halifax	QMJHL	62	32	41	73	31	36	23	20	12	32	22	-3
2018-19	Halifax	MemCup	4	2	1	3	2	-	Fir	nished s	econd o	verall		
2019-20	Halifax	QMJHL	30	18	26	44	36	4	-	-	-	-	-	-
2019-20	Chicoutimi	QMJHL	25	20	18	38	12	3	-	-	-	-	-	-
2019-20	CAN U20	WJHC	7	0	2	2	0	2	-	-	-	-	-	-
	QMJHL TOTALS		162	68	77	145	100	46	38	24	15	39	33	-7
	WJHC TOTALS		7	0	2	2	0	2	-	-	-	-	-	-
	WU18 TOTALS		5	5	0	5	2	6	-	-	-	-	-	-

Finished his fourth season in the QMJHL in 2019-20, splitting time between Halifax and Chicoutimi... Played for Canada at the 2020 World Junior Hockey Championship, winning gold... Played for Canada twice at the World Junior Hockey Showcase, in 2019 in Plymouth, MI and in 2018 in Kamloops, B.C.... Has completed three seasons with the QMJHL's Halifax Mooseheads, tied for third in team scoring with 73 points (32G, 41A)... Won the QMJHL's Mike Bossy Trophy as the league's "best professional prospet"... Helped Halifax reach the Memorial Cup final in Halifax, before losing to Rouyn-Noranda... Played for Canada at the 2018 World Under-18 Hockey Championship, finishing fourth overall... He led Canada with five goals at the 2018 World Under-17 Challenge, finishing fourth overall.



## 81 I THEODOR LENNSTROM

POSITION: D SHOOTS: L HEIGHT: 6'1" WEIGHT: 190 lbs

DOB: August 8, 1994 BIRTHPLACE: Stockholm, SWE HOMETOWN: Stockholm, SWE

**OILERS STATUS:** Signed through the 2020-21 season

NHL DRAFT: Signed as an unrestricted free agent on April 29, 2020

DECILIAD CEACON

				REG				PLAYU	FF8					
SEASON	TEAM	LEAGUE	GP	G	Α	PTS	PIM	+/-	GP	G	Α	PTS	PIM	+/-
2012-13	AIK	SWE-20	18	2	7	9	41	12	3	0	0	0	10	0
2013-14	AIK	SWE-20	36	2	17	19	63	8	2	0	2	2	0	-2
2013-14	AIK	SHL	26	1	2	3	2	-3						
2014-15	AIK	SWE-20	8	2	5	7	4	1						
2014-15	AIK	SWE-AS	33	0	1	1	22	-2	9	0	1	1	2	-1
2015-16	BIK	SWE-AS	50	1	11	12	30	11						
2016-17	BIK	SWE-AS	48	11	15	26	36	14	-	-	-	-	-	-
2017-18	Farjestad	SHL	47	5	11	16	24	8	3	0	0	0	2	-2
2018-19	Farjestad	SHL	47	2	13	15	34	8	14	0	1	1	6	-3
2019-20	Frolunda	SHL	31	3	12	15	10	9						
	SHL TOTALS		169	15	42	57	78	24	17	0	1	1	8	-5
	SWE-AS TOTALS		131	12	27	39	88	23	24	4	8	12	20	7
	SWE-20		62	6	29	35	108	21	5	0	2	2	10	-2

Entering his fifth professional season and first in North America... Was signed by the Oilers on April 29, 2020 to a one-year contract... Spent 2019 with Forlunda in the Swedish Hockey League (SHL) after spending two years with Farjestad... Played a career high 47 games in two seasons (2017-18/2018-19)... posted a career high in points (16) and goals (5) in 2017-18... Played in 14 playoff games with Farjestad in 2018-19 and appeared in 26 career SHL playoff games.





### JEREMIAS LINDEWALL

POSITION: C SHOOTS: R HEIGHT: 6'2" WEIGHT: 183 lbs


DOB: January 2, 2002 BIRTHPLACE: Solleftea, SWE HOMETOWN: Solleftea, SWE

OILERS STATUS: Signed through 2021-22

NHL DRAFT: Edmonton's seventh round selection, 200th overall, in the 2020 NHL Draft

				REG	ULAR SEA	SON					PLAY0	FFS		
SEASON	TEAM	LEAGUE	GP	G	Α	PTS	PIM	+/-	GP	G	Α	PTS	PIM	+/-
2018-19	Modo	SWE-18	18	7	5	12	16	10	5	0	2	2	4	-2
2019-20	Modo	SWE-18	1	2	2	4	0	2	-	-	-	-	-	-
2019-20	Modo	SWE-20	39	11	17	28	10	4						
	SWE-20 TOTALS		39	11	17	28	10	4	-	-	-	-	-	-
	SWE-18 TOTALS		19	9	7	16	16	12	5	0	2	2	4	2

Currently playing for MODO in the Swedish Allsvenskan League... Drafted by Edmonton in the seventh round, 200th overall in the 2020 NHL Draft...Set a career high in points (28), goals (11) and assists (17) in 2019-20 in the Swedish under-20 league with MODO.



## 72 I KIRILL MAKSIMOV

POSITION: RW SHOOTS: R HEIGHT: 6'2" WEIGHT: 192 lbs

DOB: June 1, 1999 BIRTHPLACE: Moscow, RUS HOMETOWN: Moscow, RUS

OILERS STATUS: Signed through 2021-22

NHL DRAFT: Edmonton's fifth round selection, 146th overall, in the 2017 NHL Draft

				KEU	iULAK SE <i>f</i>	120N					PLAYU	tt2		
SEASON	TEAM	LEAGUE	GP	G	Α	PTS	PIM	+/-	GP	G	Α	PTS	PIM	+/-
2015-16	Saginaw	OHL	54	6	15	21	18	-8	4	1	2	3	2	2
2015-16	RUS U18	WU18	4	0	0	0	0	-1	Fini	shed siz	xth ove	rall		
2016-17	Saginaw	OHL	37	6	10	16	26	9	-	-	-	-	-	
2016-17	Niagara	OHL	29	15	7	22	15	-10	4	4	0	4	6	-3
2016-17	RUS U18	WU18	7	3	0	3	2	2	Wor	n bronze	medal			
2017-18	Niagara	OHL	62	34	46	80	72	23	10	4	6	10	16	-1
2018-19	Niagara	OHL	63	40	39	79	118	38	2	0	0	0	4	-1
2019-20	Bakersfield	AHL	53	5	8	13	34	-4	-	-	-	-	-	-
	AHL TOTALS		53	5	8	13	34	-4	-	-	-	-	-	-
	OHL TOTALS		245	101	117	218	249	52	20	9	8	17	28	-3

Played his first professional season in 2019-20 with Bakersfield (AHL)... Played four seasons in the OHL, with Saginaw and Niagara... Ranked third on Niagara for points (79) and second in goals (40) for Niagara... Also had the second best plus-minus with Niagara (+38)... Injured at the end of the season, and was only able to appear in two playoff games... Ranked second on his team with 34 goals in 2017-18... Registered 29 points (12G, 17A) on the power play... Was acquired by Niagara in a trade with Saginaw on Jan. 10, 2017 in exchange for defenceman Hayden Davis along with two draft picks... Helped Russia win a bronze medal at the 2017 U18 World Hockey Championship... Also played for Russia, as an underage player, at the 2016 World U18 Hockey Championship... Signed through the 2021-22 season... Signed a three year entry-level contract with the Oilers on Mar. 15, 2018.





### 65 I COOPER MARODY

POSITION: C SHOOTS: R HEIGHT: 6'0" WEIGHT: 184 lbs

DOB: December 20, 1996 BIRTHPLACE: Brighton, MI HOMETOWN: Brighton, MI

OILERS STATUS: Signed through 2020-21

NHL DRAFT: Philadelphia's sixth round selection, 158th overall, in the 2015 NHL Draft

		REGULAR SEASON									PLAYOFFS							
SEASON	TEAM	LEAGUE	GP	G	Α	PTS	PIM	+/-	GP	G	Α	PTS	PIM	+/-				
2013-14	Muskegon	USHL	58	9	21	30	36	-1	-	-	-	-	-	-				
2014-15	Muskegon	USHL	14	2	7	9	4	-3	-	-	-	-	-	-				
2014-15	Sioux Falls	USHL	38	20	29	49	28	4	12	1	11	12	10	6				
2015-16	Michigan	Big Ten	32	10	14	24	20	0	-	-	-	-	-	-				
2016-17	Michigan	Big Ten	18	5	10	15	8	-3	-	-	-	-	-	-				
2017-18	Michigan	Big Ten	40	16	35	51	24	20	10	6	9	15	8	6				
2017-18	Bakersfield	AHL	3	1	2	3	2	0	-	-	-	-	-	-				
2018-19	EDMONTON	NHL	6	0	0	0	0	-1	-	-	-	-	-	-				
2018-19	Bakersfield	AHL	58	29	45	64	40	31	4	0	0	0	0	-3				
2019-20	Bakersfield	AHL	30	5	12	17	22	-9	-	-	-	-	-	-				
	NHL TOTALS		6	0	0	0	0	-1	-	-	-	-	-	-				
	AHL TOTALS		91	25	59	84	64	22	4	0	0	0	2	-3				
	NCAA TOTALS		90	31	59	90	52	17	-	-	-	-	-	-				
	USHL TOTALS		110	31	57	88	68	0	12	1	11	12	10	6				

Entering his fourth professional season... Ranked second in scoring for Bakersfield (AHL) in his rookie AHL season, with 64 points (19G, 45A) in 58 games... Led Bakersfield with a +31 plus-minus rating, ranking fifth in the AHL... Named AHL Rookie of the Month in February... Named to the 2019 AHL AHI-Star Classic... An injury limited him to four games in the playoffs... Signed to a three-year entry level contract with the Oilers on Apr. 8, 2018... Acquired from Philadelphia in a trade on Mar. 21, 2018 in exchange for a third round draft pick... Played three seasons at the University of Michigan, winning a NCAA Championship in 2016... Named to the Big 10 Conference AHI-Star Team in 2017-18, leading his conference in scoring... Named to the 2017-18 NCAA West Second All-American Team... Won the 2015 USHL Championship, the Clark Cup, with Muskegon in 2014-15... Also an aspiring singer/ songwriter, he released his debut single, "Behind Me" on Spotify and iTunes on July 19, 2019.



## TOMAS MAZURA

POSITION: C SHOOTS: L HEIGHT: 6'4" WEIGHT: 190 lbs

DOB: September 23, 2000 BIRTHPLACE: Sezemice, CZE HOMETOWN: Pardubice, CZE

**OILERS STATUS:** Unsigned draft pick

NHL DRAFT: Edmonton's sixth round selection, 162nd overall, in the 201 NHL Draft

	REGU								PLAYOFFS						
SEASON	TEAM	LEAGUE	GP	G	Α	PTS	PIM	+/-	GP	G	Α	PTS	PIM	+/-	
2016-17	Kimball Union	USHS	0	0	0	0	0	-	-	-	-	-	-	-	
2017-18	Kimball Union	USHS	8	1	3	4	-	-	-	-	-	-	-	-	
2018-19	Kimball Union	USHS	37	14	30	54	-	-	-	-	-	-	-	-	
2019-20	Kimball Union	USHS	35	13	60	73	-	-	-	-	-	-	-	-	
2019-20	Omaha	USHL	4	1	2	3	2	4	-	-	-	-	-	-	
2019-20	CZECH U20	WJHC	2	0	0	0	0	0	-	-	-	-	-	-	
	USHL TOTALS		4	1	2	3	2	4	-	-	-	-	-	-	
	WJHC TOTALS		2	0	0	0	0	0	-	-	-	-	-	-	
	USHS TOTALS		80	28	103	131	_	_	_	_	_	_	_	_	

Committed to Providence College for the 2021-22 season... Has played at the Kimball Union Academy in New Hampshire for the past four seasons and served as team captain in 2019-20, leading the team in points (73) and assists (60)... Scored the game-winning goal in a come-from-behind victory with Kimball Union to win the New England Prep School Athletic Countil Elite 8 tournament in April, 2019... Also competes in tennis with Kimball Union... Missed most of the 2017-18 season due to an injury... A childhood teammate of fellow Oilers prospect Matej Blumel.





### **70 I RYAN MCLEOD**

POSITION: C SHOOTS: L HEIGHT: 6'3" WEIGHT: 201 lbs

DOB: September 21, 1999 BIRTHPLACE: Mississauga, ON HOMETOWN: Mississauga, ON

OILERS STATUS: Signed through 2021-22

NHL DRAFT: Edmonton's second round selection, 40th overall, in the 2018 NHL Draft

				REG	PLAYOFFS										
SEASON	TEAM	LEAGUE	GP	G	Α	PTS	PIM	+/-	GP	G	Α	PTS	PIM	+/-	
2015-16	Mississauga	OHL	62	7	13	20	16	-6	7	0	2	2	2	1	
2016-17	Canada U18	Hlinka	4	0	0	0	4	-		Finished fifth overall					
2016-17	Mississauga	OHL	68	9	33	42	36	12	20	5	15	20	2	13	
2017-18	Mississauga	OHL	68	26	44	70	26	-2	6	2	3	5	6	-4	
2018-19	Mississauga	OHL	32	12	16	28	17	-12	-	-	-	-	-	-	
2018-19	Saginaw	OHL	31	7	17	24	16	18	17	5	7	12	4	8	
2018-19	Bakersfield	AHL	0	0	0	0	0	0	5	0	3	3	0	2	
2019-20	Bakersfield	AHL	56	5	18	23	22	0	-	-	-	-	-	-	
	AHL TOTALS		56	5	18	23	22	0	5	0	3	3	0	2	
	OHL TOTALS		261	61	133	194	111	10	50	12	27	39	14	18	

Entering his second full professional season... Played four seasons in the OHL, with Saginaw and Mississauga... Signed a three year entry-level contract with the Oilers on Mar. 15, 2018... Split the 2018-19 season between Mississauga and Saginaw, after being acquired in a trade by Saginaw on Jan. 3, in exchange for defenceman Duncan Penman and five draft picks... An alternate captain with the OHL's Mississauga Steelheads for two seasons (2017-18, 2018-19)... Played for Canada at the 2018 World Junior Hockey Showcase in August, 2018 in Kamloops, BC... Ranked third in team scoring for Mississauga in 2017-18, with 70 points in 68 games... Played for Canada's National Under-18 Team at the 2016 Hlinka Cup (now the Hlinka Gretzky Cup), finishing fifth overall... His brother Michael was selected by the New Jersey Devils in the first round, 12th overall, at the 2016 NHL Draft... Was Flint's first round selection, third overall, in the 2015 OHL Priority Selection.



### MARKUS NIEMELAINEN

POSITION: D SHOOTS: L HEIGHT: 6'5" WEIGHT: 203 lbs

DOB: January 8, 1998 BIRTHPLACE: Kuopio, FIN HOMETOWN: Kuopio, FIN

OILERS STATUS: Signed through the 2021-22 season

NHL DRAFT: Edmonton's third round selection, 63rd overall, in the 2016 NHL Draft

	REGULAR SEASUN									PLAYUFFS							
SEASON	TEAM	LEAGUE	GP	G	Α	PTS	PIM	+/-	GP	G	Α	PTS	PIM	+/-			
2014-15	HPK U20	FIN Jr. A	39	2	14	16	28	24	12	0	5	5	4	8			
2014-15	FIN U18	WU18	7	0	0	0	0	-2	Wo	n silver	medal						
2015-16	FIN U18	HLINKA	5	0	2	2	6	3	Finished fourth overall								
2015-16	Saginaw	OHL	65	1	26	27	28	-23	4	0	0	0	0	0			
2015-16	FIN U18	WU18	7	0	1	1	6	1	Wo	n gold r	nedal						
2016-17	Saginaw	OHL	59	3	6	9	40	-5	-	-	-	-	-	-			
2017-18	HPK	SM-Liiga	42	1	2	3	24	-12	-	-	-	-	-	-			
2017-18	LeKi	Mestis	1	0	0	0	0	-1	-	-	-	-	-	-			
2017-18	HPK U20	FIN Jr. A	0	0	0	0	0	0	5	0	0	0	2	-1			
2018-19	HPK	SM-Liiga	50	1	4	5	8	5	18	0	2	2	4	-5			
2019-20	Assat	SM-Liiga	50	1	6	7	42	-6	-	-	-	-	-				
	SM-LIIGA TOTALS		161	3	15	18	109	-15	18	0	2	2	4	-5			
	MESTIS TOTALS		1	0	0	0	0	-1	-	-	-	-	-	-			
	OHL TOTALS		124	4	32	36	68	-28	4	0	0	0	0	-6			
	FIN JR A TOTALS		39	2	14	16	28	24	17	0	5	5	6	7			

DI AVOETO

Entering his fourth professional season, after spending the last three seasons in the SM-Liiga, Finland's top professional league... Also made appearances with LeKi of the Mestis League, Finland second level professional league and joined the HPK U20 team for their playoffs at the end of the SM-Liiga season... Played two seasons with the OHL's Saginaw Spirit... Won a gold medal with Finland's National Under-18 Team at the 2016 World U18 Men's Championship... Also played for Finland at the 2015 World U18 Men's Hockey Championship and the 2015 Hlinka Memorial (now the Hlinka Gretzky Cup).





## **AAPELI RASANEN**

POSITION: C SHOOTS: R HEIGHT: 6'0" WEIGHT: 207 lbs

DOB: June 1, 1998 BIRTHPLACE: Tampere, FIN HOMETOWN: Tampere, FIN

**OILERS STATUS:** Unsigned draft pick

NHL DRAFT: Edmonton's sixth round selection, 153rd overall, in the 2016 NHL Draft

				REG				<b>PLAYO</b>	FFS					
SEASON	TEAM	LEAGUE	GP	G	Α	PTS	PIM	+/-	GP	G	Α	PTS	PIM	+/-
2014-15	Tappara	FIN Jr. A	41	5	7	12	22	-5	-	-	-	-	-	-
2015-16	FIN U18	HLINKA	5	0	3	3	2	-2						
2015-16	Tappara	FIN Jr. A	50	19	19	38	26	17	3	1	0	1	0	-
2015-16	FIN U18	WU18	7	3	6	9	12	8	-	-	-	-	-	-
2016-17	Sioux City	USHL	38	7	18	25	30	21	13	2	2	4	12	3
2016-17	FIN U20	IN U20 WJHC			4	6	2	-1	-	-	-	-	-	-
2017-18	Boston College	H-EAST	32	4	12	16	45	7	3	0	2	2	2	0
2017-18	FIN U20	WJHC	5	4	0	4	4	1	-	-	-	-	-	-
2018-19	Boston College	H-EAST	33	5	2	7	20	-2	-	-	-	-	-	-
2019-20	Boston College	H-EAST	34	11	13	24	14	14	-	-	-	-	-	-
	NCAA TOTALS		99	20	27	47	79	19	-	-	-	-	-	-
	USHL TOTALS		38	7	18	25	30	21	13	2	2	4	12	3
	FINLAND Jr. A TO	3	1	0	1	0	-							

Played three seasons at Boston College... Named to the Hockey East 2017-18 All-Academic Team... Played for Finland at the 2018 World Junior Hockey Championship in Buffalo, NY ... Played for Finland at the 2017 World Junior Hockey Championship in Toronto/Montreal, leading his team with a 66.9 faceoff percentage, and named by the coaching staff as one of the team's top three players ... Won a gold medal with Finland at the 2016 U18 World Championship, where the coaching staff voted him as one of the top three players on the team ... His father Aimo is an actor in Finland, and has appeared in movies, television and theater, most recently in the Finnish Television Series Up-Veden vangit.



# 32 I OLIVIER RODRIGUE

POSITION: G CATCHES: L HEIGHT: 6'1" WEIGHT: 158 lbs

DOB: July 6, 2000 BIRTHPLACE: Chicoutimi, QC HOMETOWN: Chicoutimi, QC OILERS STATUS: Signed to a three-year entry level contract on May 22, 2019

NHL DRAFT: Edmonton's second round selection, 62nd overall, in the 2018 NHL Draft

					REGUL	AR SEA					<b>PLAYOF</b>	FS					
SEASON	TEAM	LEAGUE	GP	W	L	OT/T	MIN	GAA	GP	W	L	MIN	GA	SO	GAA		
2016-17	Drummondville	QMJHL	41	14	20	1	2,332	140	1	3.60	2	0	2	65	5	0	4.58
2017-18	Canada U18	Hlinka	4	4	0	0	240	4	0	0 1.00Won a gold medal							
2017-18	Drummondville	QMJHL	53	31	16	3	3,001	127	3	2.54	10	5	5	648	27	0	2.50
2017-18	Canada U18	WU18	3	2	1	0	181	4	1	1.33Finished fifth overall							
2018-19	Drummondville	QMJHL	48	35	9	3	2,796	113	3	2.43	3	0	1	106	42	0	2.27
2019-20	Moncton	QMJHL	39 31 7 1 2,353 91 6 2.32				2.32	-	-	-	-	-	-	-			
	QMJHL TOTALS		181	111	64	8	10,482	471	13	2.70	15	5	8	819	36	0	2.69

In his first professional season... Posted a career best goals against average in 2019-20 (2.32)... Played for Canada at the 2019 World Junior Hockey Showcase, with a 2.00 goals against average and a 0.939 save percentage... Will join the QMJHL's Moncton Wildcats for the 2019-20 season, after being acquired on June 8, in exchange for three draft picks... Has completed three seasons with the QMJHL's Drummondville Voltigeurs... After appearing in 48 games during the 2018-19 regular season, he missed most of the playoffs due to injury... Played for Canada at the 2018 World Junior Hockey Showcase in August, 2018 in Kamloops, BC... Played for Canada at the 2018 U18 World Hockey Championship, finishing fifth overall... Played for Canada's National Under-18 Team at the 2017 Hlinka Cup, winning a gold medal... Played for Canada White at the 2016 World Under-17 Challenge... Played for Canada at the 2016 Youth Olympics, capturing a silver medal... Drummondville's first round pick, third overall, at the 2016 QMJHL Entry Draft.





# 59 I OSTAP SAFIN

POSITION: RW SHOOTS: R HEIGHT: 6'5" WEIGHT: 210 lbs

DOB: February 11, 1999 BIRTHPLACE: Prague, CZE HOMETOWN: Prague, CZE

**OILERS STATUS:** Signed through 2021-22

NHL DRAFT: Edmonton's fourth round selection, 115th overall, in the 2017 NHL Draft

				REG	<b>ULAR SEA</b>	ASON					<b>PLAYO</b>	FFS		
SEASON	TEAM	LEAGUE	GP	G	Α	PTS	PIM	+/-	GP	G	Α	PTS	PIM	+/-
2015-16	Sparta U20	CZE U20	2	0	0	0	2	0	-	-	-	-	-	-
2015-16	Sparta Praha	CZE	1	0	0	0	0	0	-	-	-	-	-	-
2016-17	CZE U18	HLINKA	4	3	1	4	2	1	-	-	-	-	-	-
2016-17	Sparta U20	CZE U20	24	6	12	18	66	6	6	4	5	9	2	-3
2016-17	Sparta Praha	CZE	8	1	1	2	2	2	-	-	-	-	-	-
2016-17	Litomerice	CZE 2	3	0	0	0	0	-1	-	-	-	-	-	-
2016-17	CZE U18	WU18	5	1	3	4	2	-1	-	-	-	-	-	-
2017-18	Saint John	QMJHL	61	26	32	58	31	-29	-	-	-	-	-	-
2017-18	CZE U20	WJHC	7	1	2	3	6	1	-	-	-	-	-	-
2017-18	Bakersfield	AHL	9	1	0	1	2	-1	-	-	-	-	-	-
2018-19	Halifax	QMJHL	15	3	8	11	14	1	23	0	2	2	10	-5
2018-19	Halifax	MemCup	4	0	0	0	2	-2	Fin	ished se	econd o	verall		
2019-20	Wichita	ECHL	54	16	19	35	27	-8	-	-	-	-	-	-
	AHL TOTALS		9	1	0	1	2	-1	-	-	-	-	-	-
	ECHL TOTALS		54	16	19	35	27	-8	-	-	-	-	-	-
	QMJHL TOTALS		76	29	40	69	45	-28	23	0	2	2	10	-5
	CZE TOTALS		9	1	1	2	2	2	-	-	-	-	-	-
	CZE 2 TOTALS		3	0	0	0	0	-1	-	-	-	-	-	-
	CZE U20 TOTALS		26	6	12	18	68	6	6	4	5	9	2	-1

Entering his second professional season in North America... Ranked third on Wichita in points (35) in his first professional season in North America... Missed a large part of the 2018-19 regular season with injuries... Acquired by Halifax from Saint John during the 2019 off-season... Helped Halifax reach the Memorial Cup final, but his season ended when he was injured in the first period... Invited to selection camp for Czech Republic's National Junior Team before the World Junior Hockey Championship, but he had to leave camp due to an injury... Signed a three-year entry-level contract with the Oilers on Mar. 6, 2018... Led the QMJHL's Saint John Sea Dogs in scoring in 2017-18, his rookie season... Led team with 26 goals and 32 assists ... Played for the Czech Republic at the 2018 World Junior Hockey Championship in Buffalo, NY... Saint John's first round selection, 53rd overall, in the CHL Import Draft... Represented the Czech Republic at both the 2016 Ivan Hlinka Memorial tournament (now the Hlinka Gretzky Cup) and the 2017 U18 World Hockey Championship... Helped the Czech Republic's National Men's Under-18 Team win its first gold medal at the 2016 Ivan Hlinka Memorial tournament.





# **78 I DMITRI SAMORUKOV**

POSITION: D SHOOTS: L HEIGHT: 6'2" WEIGHT: 196 lbs

DOB: June 16, 1999 BIRTHPLACE: Volgograd, RUS HOMETOWN: Volgograd, RUS

**OILERS STATUS:** Signed through 2021-22

NHL DRAFT: Edmonton's third round selection, 84th overall, in the 2017 NHL Draft

				REGU	JLAR SE <i>A</i>			PLAY0	FFS					
SEASON	TEAM	LEAGUE	GP	G	Α	PTS	PIM	+/-	GP	G	Α	PTS	PIM	+/-
2015-16	CSKA Moscow U20	MHL	3	1	0	1	0	2	-	-	-	-	-	-
2015-16	RUS U18	WU18	5	1	4	5	2	0	Finis	shed si	xth ove	rall		
2016-17	RUS U18	HLINKA	5	0	2	2	16	1	Won	bronze	e medal			
2016-17	Guelph	OHL	67	4	16	20	41	-24	-	-	-	-	-	-
2016-17	RUS U18	WU18	7	1	4	5	6	2	Won	bronze	e medal			
2017-18	Guelph	0HL	62	11	23	34	29	-10	6	0	2	2	6	-7
2017-18	RUS U20	WJHC	5	0	1	1	4	-3	Finis	shed fif	fth over	all		
2017-18	Bakersfield	AHL	5	0	2	2	2	2	-	-	-	-	-	-
2018-19	Guelph	0HL	59	10	35	45	20	36	24	10	18	28	12	18
2018-19	RUS U20	WJHC	7	1	3	4	2	9	Won	silver	medal			
2018-19	Guelph	MemCup	4	0	1	1	2	1	Finis	shed th	ird ove	rall		
2019-20	Bakersfield	AHL	47	2	8	10	24	-5	-	-	-	-	-	-
	AHL TOTALS		52	2	10	12	26	-3	-	-	-	-	-	-
	OHL TOTALS		188	25	74	99	90	2	30	10	20	30	18	11
	MHL TOTALS		28	4	12	16	26	2	-	-	-	-	-	-

In his second professional season... Set new career highs in 2018-19, in his third season with the OHL's Guelph Storm, with 45 points and 35 assists... An alternate captain with Guelph... Helped Guelph capture the 2019 OHL Championship... Won a silver medal with Russia at the 2019 World Junior Hockey Championship in Vancouver/Victoria, BC, where he was an alternate captain... Signed a three-year entry level contract with Edmonton on Sept. 7, 2017... Also played for Russia at the 2018 World Junior Hockey Championship in Buffalo, NY, losing out in the quarter-finals and finishing fifth overall... Helped Russia win bronze at the 2011 U18 World Hockey Championship... Played for Russia's National Men's Under-18 Team as an underage player at the 2016 U18 World Hockey Championship... A first round pick, second overall, by Guelph in the 2016 CHL Import Draft... His father, Andrey, is a former professional soccer goalkeeper in Russia, who now coaches with the reserve team for PFC CSKA Moscow.



# **CARTER SAVOIE**

POSITION: LW SHOOTS: L HEIGHT: 5'10" WEIGHT: 192 lbs

DOB: January 23, 2002 BIRTHPLACE: St. Albert, AB HOMETOWN: St. Albert, AB


OILERS STATUS: Unsigned draft pick

NHL DRAFT: Edmonton's fourth round selection, 100th overall, in the 2020 NHL Draft

				REG	<b>ULAR SEA</b>	NOON					<b>PLAYO</b>	FFS		
SEASON	TEAM	LEAGUE	GP	G	Α	PTS	PIM	+/-	GP	G	Α	PTS	PIM	+/-
2018-19	Sherwood Park	AJHL	58	31	42	73	67	0	12	2	7	9	6	-
2019-20	Sherwood Park	AJHL	54	53	46	99	62	0	-	-	-	-	-	-
2019-20	AJHL Selects	JCWC	5	1	4	5	0	1						
2019-20	Can West U19	WJAC-19	4	2	0	2	4	0						
	AJHL TOTALS		112	84	88	172	129	0	12	2	7	9	6	

Playing in his first NCAA season with University of Denver... Finished first goals (53) in the AJHL in 2020...Named to the 2020 AJHL North All-Star Team...Named 2019 CJHL Top Rookie...Named 2019 AJHL Rookie of the Year...Named to the 2019 AJHL North All-Rookie Team and North All-Star Game... Drafted by the Regina Pats in the ninth tound, 198th overall in the 2017 WHL Bantam Draft.





## PATRIK SIIKANEN

POSITION: LW SHOOTS: L HEIGHT: 6'2" WEIGHT: 198 lbs


DOB: April 16, 2000 BIRTHPLACE: Espoo, FIN HOMETOWN: Espoo, FIN

**OILERS STATUS:** Unsigned draft pick

NHL DRAFT: Edmonton's seventh round selection, 195th overall, in the 2018 NHL Draft

				REG	ULAR SE <i>i</i>				PLAY0	FFS				
SEASON	TEAM	LEAGUE	GP	G	Α	PTS	PIM	+/-	GP	G	Α	PTS	PIM	+/-
2017-18	Blues U20	FIN Jr. A	24	10	7	17	4	6	3	1	0	1	0	0
2018-19	Blues U20	FIN Jr. A	41	17	22	39	16	5	11	5	3	8	6	-4
2019-20	JYP U20	FIN Jr. A	6	4	4	8	2	3	-	-	-	-	-	-
2019-20	Keupa	Mestis	16	7	3	10	2	-4	-	-	-	-	-	-
2019-20	JYP	SM-Liiga	28	0	2	2	2	-8	-	-	-	-	-	-
	SM-LIIGA TOTALS		35	0	2	2	2	-9	-	-	-	-	-	-
	MESTIS TOTALS		16	7	3	10	2	-4	-	-	-	-	-	-
	FIN JR. A TOTALS		14	6	3	9	6	-4						

Played his first season in the SM-Liiga in 2019-20 with JYP Hameenlinna... Spent two seasons with the Blues U20 team in the Finnish Jr. A SM-liiga... Helped Blues U20 reach the final of the Finnish Jr. A SM-Liiga in 2018-19... Appeared in five games with the Finnish National U20 Team, posting two points (1G, 1A)... Helped the Blues U18 finish second in the Finnish Jr. B SM-sarja... Played for Finland's U17 and U18 programs and participated in national junior camps during the summer of 2018.



# **50 | STUART SKINNER**

POSITION: G CATCHES: L HEIGHT: 6'4" WEIGHT: 206 lbs

DOB: November 1, 1998 BIRTHPLACE: Edmonton, AB HOMETOWN: Edmonton, AB

**OILERS STATUS:** Signed through the 2020-21 season

NHL DRAFT: Edmonton's third round selection, 78th overall, in the 2017 NHL Draft

									PLAYOR	FS							
SEASON	TEAM	LEAGUE	GP	W	L	OT/T	MIN	GA	SO	GAA	GP	W	L	MIN	GA	SO	GAA
2013-14	Lethbridge	WHL	4	0	3	0	197	17	0	5.17	-	-	-	-	-	-	-
2014-15	Lethbridge	WHL	43	13	20	5	2,327	143	1	3.69	-	-	-	-	-	-	-
2015-16	Lethbridge	WHL	44	27	10	1	2,238	102	3	2.73	4	1	3	191	12	0	3.76
2015-16	Canada U18	WU18	3	2	0	0	127	6	0	2.82	Fi	inishe	d fou	rth overa	II		
2016-17	Lethbridge	WHL	60	34	18	5	3,386	184	2	3.26	20	10	10	1,243	64	0	3.09
2017-18	Lethbridge	WHL	31	14	15	2	1,737	98	4	3.38	-	-	-	-	-	-	-
2017-18	Swift Current	WHL	25	16	6	2	1,433	64	2	2.68	26	16	10	1,609	59	6	2.20
2017-18	Swift Current	MemCup	3	0	2	1	179	12	0	4.02	Fi	inishe	d fou	th overa	II		
2018-19	Bakersfield	AHL	6	4	2	0	362	18	0	2.99	4	2	1	175	7	0	2.39
2018-19	Wichita	ECHL	41	15	14	4	1,230	119	4	3.16	-	-	-	-	-	-	-
2019-20	Bakersfield	AHL	41	16	17	8	2,267	125	1	3.31	-	-	-	-	-	-	-
2019-20	Wichita	ECHL	3	2	1	0	182	11	0	3.62	-	-	-	-	-	-	-
	AHL TOTALS		47	20	19	7	2,629	143	1	3.26	4	2	- 1	175	7	0	2.39
	ECHL TOTALS		41	15	14	4	1,230	119	4	3.16	-	-	-	-	-	-	-
	WHL TOTALS		207	104	72	15	11,318	608	12	3.22	50	27	23	3,043	135	6	2.66

Has just completed his first professional season, appearing in 41 games for the ECHL's Wichita Thunder and six more games with the AHL's Bakersfield Condors... Appeared in four playoff games for Bakersfield, posting a 2.39 GAA and a 2-1 record... Played four full seasons in the WHL with Lethbridge and Swift Current... Led Swift Current to a WHL Championship in 2017-18, recording six shutouts, a 2.20 GAA and a .932 SV% ... Played in the 2018 Memorial Cup, matching a tournament record with 54 saves in a 2-1 loss to Kingston on May 21, 2018... Acquired in a trade by Swift Current from Lethbridge on Jan. 9, 2018... Attended Canada's National Junior Team development camp in August, 2017... Played for Canada at the 2015 U18 World Hockey Championship in Grand Forks, ND, finishing fourth... Comes from a family of nine children, whose first names all start with the letter 'S' (Samantha, Shannon, Sharon, Sandra, Sarah, Sheldon, Scott, Stephen)... Signed to a three-year entry level contract by the Oilers on May 15, 2018.





## **ANTON SLEPYSHEV**

POSITION: RW/LW SHOOTS: R HEIGHT: 6'2" WEIGHT: 218 lbs DOB: May 13, 1994 BIRTHPLACE: Penza, RUS HOMETOWN: Penza, RUS

**OILERS STATUS:** Restricted free agent

NHL DRAFT: Edmonton's third round selection, 88th overall, in the 2013 NHL Draft

				REG	ULAR SEA	ISON					<b>PLAYO</b>	FFS		
SEASON	TEAM	LEAGUE	GP	G	Α	PTS	PIM	+/-	GP	G	Α	PTS	PIM	+/-
2010-11	RUS U18	WU18	7	3	1	4	0	-1	Wor	n bronze	medal			
2011-12	Novokuznetsk	KHL	39	4	3	7	2	-8	-	-	-	-	-	-
2011-12	Kuznetskie	MHL	13	7	2	9	6	11	-	-	-	-	-	-
2012-13	RUS U20	CRSS	4	2	1	3	0	n/a	Los	t series	2-2 (ti	e-break	er)	
2012-13	Novokuznetsk	KHL	15	3	0	3	2	-5	-	-	-	-	-	-
2012-13	Ufa	KHL	11	4	2	6	2	3	14	0	0	0	0	-2
2012-13	Ufa	MHL	-	-	-	-	-	-	3	0	1	1	12	0
2012-13	RUS U20	WJC	7	0	1	1	4	4	Wor	n bronze	medal			
2013-14	Ufa	KHL	36	3	5	8	4	5	-	-	-	-	-	-
2013-14	Ufa	MHL	2	2	2	4	0	3	-	-	-	-	-	-
2013-14	RUS U20	WJC	7	2	5	7	0	6	Wor	n bronze	medal			
2014-15	Ufa	KHL	58	15	10	25	12	1	5	0	2	2	0	0
2015-16	EDMONTON	NHL	11	0	1	1	2	-5	-	-	-	-	-	-
2015-16	Bakersfield	AHL	49	13	8	21	28	-11	-	-	-	-	-	-
2016-17	EDMONTON	NHL	41	4	6	10	4	5	12	3	0	3	4	1
2016-17	Bakersfield	AHL	9	3	7	10	4	5	-	-	-	-	-	-
2017-18	EDMONTON	NHL	50	6	6	12	8	-4	-	-	-	-	-	-
2017-18	Bakersfield	AHL	1	0	0	0	2	1	-	-	-	-	-	-
2018-19	CSKA Moscow	KHL	56	15	10	25	20	19	17	3	2	5	29	6
2019-20	CSKA Moscow	KHL	54	18	27	45	43	28	4	2	3	5	0	2
	NHL TOTALS		102	10	13	23	14	-4	12	3	0	3	4	1
	KHL TOTALS		295	73	69	142	87	54	54	5	5	10	35	6
	AHL TOTALS		59	16	15	31	36	-7	-	-	-	-	-	-

Played for the KHL's CSKA Moscow in 2019-20... Appeared in 102 NHL games for Edmonton over three seasons (2015-18)... Made his NHL debut with the Oilers on Oct. 8, 2015 at STL... Played in the KHL from 2011-15, with Novokuznetsk, then Ufa... Novokuznetsk' first selection, first overall in the 2011 KHL Junior Draft... Won three bronze medals with Russian National Teams, at the 2011 World Hockey U18 Championship, the 2013 and 2014 World Junior Hockey Championship... Served as team captain for Russia at the 2014 World Junior Hockey Championship.



## TYLER TULLIO

POSITION: LW SHOOTS: L HEIGHT: 5'11" WEIGHT: 181 lbs

DOB: April 5, 2002 BIRTHPLACE: Lakeshore, ON HOMETOWN: Lakeshore, ON

**OILERS STATUS:** Unsigned draft pick

NHL DRAFT: Edmonton's fifth round selection, 126th overall, in the 2020 NHL Draft

				REG	ULAR SE <i>i</i>	ISON					PLAY0	FFS		
SEASON	TEAM	LEAGUE	GP	G	Α	PTS	PIM	GP	G	Α	PTS	PIM	+/-	
2017-18	Missisauga	OJHL	3	2	1	3	4	-	-	-	-	-	-	-
2018-19	0shawa	OHL	60	15	27	42	23	8	14	3	3	6	4	4
2018-19	Canada	WHC-17	5	0	1	1	0	-						
2019-20	0shawa	OHL	62	27	39	66	49	-6						
	OHL TOTALS		122	42	66	108	72	2	14	3	3	6	4	4

Playing in Slovakia for the begining of the 2020-21 season... Ranked third on Oshawa in points (66) in 2019-20... Named to the 2019 OHL Second All-Rookie Team... Drafted in the first round, 11th overall in 2018 OHL Priority Selection.





# **30 | DYLAN WELLS**

POSITION: G CATCHES: L HEIGHT: 6'2" WEIGHT: 186 lbs

DOB: July 5, 1997 BIRTHPLACE: St. Catharines, ON HOMETOWN: St. Catharines, ON

OILERS STATUS: Signed through the 2020-21 season

NHL DRAFT: Edmonton's fifth round selection, 123rd overall, in the 2016 NHL Draft

									<b>PLAYOF</b>	FS							
SEASON	TEAM	LEAGUE	GP	W	L	OT/T	MIN	GA	SO	GAA	GP	W	L	MIN	GA	SO	GAA
2014-15	Peterborough	OHL	27	7	15	4	1,471	97	0	3.96	-	-	-	-	-	-	-
2015-16	Peterborough	OHL	27	9	13	3	1,516	116	0	4.59	-	-	-	-	-	-	-
2016-17	Peterborough	OHL	52	33	15	4	3,026	155	1	3.07	12	8	4	764	32	0	2.51
2017-18	Peterborough	OHL	56	20	30	6	3,230	195	1	3.62	-	-	-	-	-	-	-
2017-18	Wichita	ECHL	1	0	1	0	11	3	0	16.39	-	-	-	-	-	-	-
2018-19	Bakersfield	AHL	12	6	6	0	718	34	1	2.84	1	0	1	59	38	0	3.03
2018-19	Wichita	ECHL	22	12	5	2	692	61	1	3.04	-	-	-	-	-	-	-
2019-20	Bakersfield	AHL	7	0	4	2	366	23	0	3.77	-	-	-	-	-	-	-
2019-20	Wichita	ECHL	10	3	6	1	579	48	0	4.98	-	-	-	-	-	-	-
	AHL TOTALS		19	6	10	2	1,084	57	1	3.16	1	0	- 1	59	38	0	3.03
	ECHL TOTALS					3	1,283	112	1	5.24	-	-	-	-	-	-	-
	OHL TOTALS		162	69	73	17	9,243	563	2	3.65	12	8	4	764	32	0	2.51

Entering his third professional season... Appeared in 22 games for the AHL's Bakersfield Condors and 12 games for the ECHL's Wichita Thunder in his rookie season, 2018-19... Appeared in one game for Bakersfield during the AHL Calder Cup playoffs, saving 35 of the 38 shots directed at him... Played four seasons with the OHL's Peterborough Petes... Tied for third in the OHL with 33 wins in 2016-17 and also shared the fourth best save percentage in the OHL at .916, among goaltenders with 30 games or more... Became the first goaltender in Petes history to score a goal, and ninth OHL goaltender all-time, when he scored a goal into an empty net to clinch a 6-2 victory and series win in Game 4 in Kingston... His father, Robert, is the drummer for Canadian country music singer Tim Hicks... Signed to a three-year entry level contract by the Oilers on May 17, 2017.





# **BOGDAN YAKIMOV**

POSITION: C SHOOTS: L HEIGHT: 6'5" WEIGHT: 232 lbs

DOB: October 4, 1994 BIRTHPLACE: Nizhnekamsk, RUS HOMETOWN: Nizhnekamsk, RUS

OILERS STATUS: Unsigned restricted free agent

NHL DRAFT: Edmonton's third round selection, 83rd overall, in the 2013 NHL Draft

				REG	ULAR SEA	SON					<b>PLAYOF</b>	FS		
SEASON	TEAM	LEAGUE	GP	G	Α	PTS	PIM	+/-	GP	G	Α	PTS	PIM	+/-
2010-11	RUS U18	WU18	7	1	1	2	2	1	Wor	n a bron	ze meda	al		
2011-12	RUS U18	HLINKA	5	0	0	0	0	-3	Wor	n a bron	ze meda	al		
2011-12	Nizhnekamsk	MHL	46	15	10	25	10	-4	2	2	1	3	0	2
2011-12	RUS U18	WJAC	4	2	1	3	0	n/a		ished fif				
2011-12	RUS U18	WU18	6	3	4	7	0	4	Fini	ished fif	th overa	all		
2012-13	Penza/ Izhevsk	VHL	37	8	14	22	16	12	-	-	-	-	-	-
2012-13	Nizhnekamsk	MHL	11	6	7	13	2	8	-	-	-	-	-	-
2013-14	Nizhnekamsk	KHL	33	7	5	12	2	1	-	-	-	-	-	-
2013-14	Nizhnekamsk	MHL	5	4	2	6	0	2	2	0	1	1	0	-1
2013-14	RUS U20	WJHC	7	1	1	2	4	2	Wor	n a bron	ze meda	al		
2014-15	EDMONTON	NHL	1	0	0	0	0	-1	-	-	-	-	-	-
2014-15	Oklahoma City	AHL	57	12	16	28	18	7	-	-	-	-	-	-
2015-16	Bakersfield	AHL	36	5	10	15	10	-4	-	-	-	-	-	-
2015-16	Nizhnekamsk	KHL	11	3	1	4	2	0	4	1	1	2	0	0
2016-17	Nizhnekamsk	KHL	50	3	8	11	4	6	-	-	-	-	-	-
2016-17	Volzhsk	VHL	1	0	0	0	0	-1	-	-	-	-	-	-
2016-17	Nizhnekamsk	KHL	58	8	3	11	12	1	5	0	0	0	10	0
2017-18	Nizhnekamsk	KHL	27	1	2	3	16	2	-	-	-	-	-	-
2018-19	Omsk	KHL	5	0	0	0	0	-2	-	-	-	-	-	-
2018-19	RUS UNIV	UNIV	7	0	4	4	0	8	Wor	n a gold	medal			
2018-19	Cherepovets	KHL	18	4	8	12	6	7	-	-	-	-	-	-
2019-20	Cherepovets	KHL	59	9	10	19	14	-7	-	-	-	-	-	-
	NHL TOTALS		1	0	0	0	0	-1	-	-	-	-	-	-
	AHL TOTALS		83	17	26	43	28	3	-	-	-	-	-	-
	KHL TOTALS		265	35	37	72	58	9	9	1	1	2	10	0
	VHL TOTALS		38	8	14	22	16	11	-	-	-	-	-	-
	MHL TOTALS		62	25	19	44	12	6	4	2	2	4	0	1

Entering his sixth season in the KHL, first with Severstal Chrepovets... Won a gold medal with Russia at the 2019 Winter Universiade in Krasnoyarsk, Russia... Appeared in his first NHL game for Edmonton on Oct. 14 @ LAK, with 11:19 TOI... Won a bronze medal with Russia at the 2014 World Junior Hockey Championship... Played for Russia at the 2011 and 2012 World U18 Hockey Championships, winning bronze medals... Named one of Russia's top three players at the 2012 World U18 Hockey Championship.





EDMONTON OILERS VS OPPONENTS





## **ANAHEIM DUCKS**

Honda Center

2695 E. Katella Ave. Anaheim, CA 92806

0: 714-940-2900, F: 714-940-2953 Website: www.nhl.com/ducks

Twitter: @AnaheimDucks Arena Capacity: 17,174

## **EDMONTON OILERS VS ANAHEIM DUCKS**

#### YEARLY RECORD 1993-94 TO 2019-20

TEARLE IN	.00110	1000		0 20	10 20							AT EDI	монто	N				AT AN	IAHEIN	ı	
SEASON	GP	W	L	T	OTL	GF	GA	PTS	PCT.	W	L	T	OTL	GF	GA	W	L	T	OTL	GF	GA
1993-94	6	1	5	0	0	13	23	2	0.167	0	3	0	0	6	13	1	2	0	0	7	10
1994-95	4	2	2	0	0	11	10	4	0.500	2	0	0	0	4	1	0	2	0	0	7	9
1995-96	5	4	1	0	0	11	5	8	0.800	3	0	0	0	8	3	1	1	0	0	3	2
1996-97	5	0	4	1	0	8	18	1	0.100	0	2	0	0	2	6	0	2	1	0	6	12
1997-98	6	2	4	0	0	14	17	4	0.333	1	2	0	0	6	10	1	2	0	0	8	7
1998-99	5	3	2	0	0	15	12	6	0.600	1	1	0	0	2	2	2	1	0	0	13	10
1999-00	4	2	2	0	0	9	8	4	0.500	2	0	0	0	6	2	0	2	0	0	3	6
2000-01	4	2	1	1	0	13	11	5	0.625	2	0	0	0	8	5	0	1	1	0	5	6
2001-02	4	3	1	0	0	8	5	6	0.750	2	0	0	0	6	3	1	1	0	0	2	2
2002-03	4	4	0	0	0	11	5	8	1.000	2	0	0	0	6	4	2	0	0	0	5	1
2003-04	4	3	1	0	0	8	7	6	0.750	2	0	0	0	3	1	1	1	0	0	5	6
2004-05									DII	NOT PI	_AY										
2005-06	4	4	0	0	0	18	11	8	1.000	2	0	0	0	8	6	2	0	0	0	10	5
2006-07	4	1	2	0	1	9	15	3	0.375	1	0	0	1	6	4	0	2	0	0	3	11
2007-08	4	3	1	0	0	13	5	6	0.750	1	1	0	0	6	3	2	0	0	0	7	2
2008-09	4	2	1	0	1	13	13	5	0.625	0	1	0	1	5	8	2	0	0	0	8	5
2009-10	4	0	4	0	0	9	20	0	0.000	0	2	0	0	5	10	0	2	0	0	4	10
2010-11	4	1	2	0	1	8	12	3	0.375	0	1	0	1	2	7	1	1	0	0	6	5
2011-12	4	1	2	0	1	6	13	3	0.375	0	1	0	1	2	8	1	1	0	0	4	5
2012-13	3	0	3	0	0	2	8	0	0.000	0	2	0	0	1	6	0	1	0	0	1_	2
2013-14	5	2	3	0	0	14	16	4	0.400	2	0	0	0	8	5	0	3	0	0	6	11
2014-15	4	0	4	0	0	5	13	0	0.000	0	2	0	0	3	6	0	2	0	0	2	7
2015-16	5	1	3	0	1	9	13	3	0.300	0	3	0	0	4	8	1	0	0	1	5	5
2016-17	5	3	2	0	0	14	12	6	0.600	2	0	0	0	6	4	1	2	0	0	8	8
2017-18	4	2	1	0	1	14	14	5	0.625	1	0	0	1	6	6	1	1	0	0	8	8
2018-19	4	2	1	0	1	8	8	5	0.625	1	1	0	0	3	6	1	0	0	1	5	2
2019-20	2	1	0	0	1	9	6	3	0.750	0	0	0	0	0	0	1	0	0	1	9	6
1993-2020	111	49	52	2	8	272	300	108	0.486	27	22	0	5	122	137	22	30	2	3	150	163



AT ANAHEIM

25 Feb '20 \*

10 Nov '19

#### **EDMONTON OILERS VS ANAHEIM DUCKS**

#### 2019-20 RESULTS & STATISTICS

AT EDMONTON

**OILERS GOALTENDERS** 

Mikko Koskinen

SCORE WINNING GOAL \* Overtime \*\* Shootout

WINNING GOAL Sonny Milano Ryan Nugent-Hopkins

OILERS	GP	G	Α	P	+/-	PIM	PP	SH
Connor McDavid	2	3	3	6	3	6	1	0
Leon Draisaitl	2	1	4	5	-1	0	1	0
Ryan Nugent-Hopkins	2	2	1	3	-1	0	1	0
Zack Kassian	1	1	2	3	2	2	0	0
Andreas Athanasiou	1	1	1	2	2	0	0	0
Tyler Ennis	1	1	1	2	2	0	0	0
Oscar Klefbom	1	0	2	2	-1	0	0	0
Ethan Bear	2	0	1	1	1	0	0	0
Patrick Russell	2	0	1	1	-2	0	0	0
Josh Archibald	2	0	0	0	0	0	0	0
Alex Chiasson	2	0	0	0	0	2	0	0
Markus Granlund	2	0	0	0	0	0	0	0
Gaetan Haas	2	0	0	0	-1	0	0	0
Jujhar Khaira	2	0	0	0	-1	0	0	0
Darnell Nurse	2	0	0	0	1	0	0	0
Riley Sheahan	2	0	0	0	-1	0	0	0
Matt Benning	1	0	0	0	1	0	0	0
Mike Green	1	0	0	0	-1	0	0	0
Caleb Jones	1	0	0	0	1	2	0	0
William Lagesson	1	0	0	0	-1	0	0	0
Adam Larsson	1	0	0	0	1	2	0	0
James Neal	1	0	0	0	1	0	0	0
Joel Persson	1	0	0	0	-1	0	0	0
Kris Russell	1	0	0	0	1	2	0	0

DUCKS	GP	G	Α	P	+/-	PIM	PP	SH
Adam Henrique	2	1	2	3	-2	2	0	0
Sonny Milano	1	2	0	2	1	0	1	0
Max Jones	2	1	0	1	0	0	0	0
Rickard Rakell	2	1	0	1	-1	2	0	0
Nicolas Deslauriers	1	1	0	1	1	0	0	0
Michael Del Zotto	2	0	1	1	2	0	0	0
Ryan Getzlaf	2	0	1	1	0	6	0	0
Jacob Larsson	2	0	1	1	0	0	0	0
Jakob Silfverberg	2	0	1	1	-2	0	0	0
Sam Steel	2	0	1	1	0	0	0	0
Danton Heinen	1	0	1	1	0	2	0	0
Josh Manson	1	0	1	1	0	0	0	0
Carter Rowney	2	0	0	0	0	0	0	0
Andrew Agozzino	1	0	0	0	1	0	0	0
Max Comtois	1	0	0	0	0	0	0	0
Christian Djoos	1	0	0	0	0	0	0	0
Cam Fowler	1	0	0	0	0	0	0	0
Derek Grant	1	0	0	0	-1	0	0	0
Erik Gudbranson	1	0	0	0	0	0	0	0
Korbinian Holzer	1	0	0	0	-3	2	0	0
Matt Irwin	1	0	0	0	-1	0	0	0
Ondrej Kase	1	0	0	0	-1	0	0	0
Hampus Lindholm	1	0	0	0	0	0	0	0
Josh Mahura	1	0	0	0	0	0	0	0
Nick Ritchie	1	0	0	0	0	0	0	0
Kiefer Sherwood	1	0	0	0	0	0	0	0
Troy Terry	1	0	0	0	1	0	0	0

SCORE

EDM 3 @ ANA 4

EDM 6 @ ANA 2

Mike Smith		1	62		0-0-1
<b>DUCKS GOALTENDERS</b> John Gibson		<b>GP</b> 2	MIN 122		<b>W-L-0T</b> 1-1-0
GOALS BY PERIOD Oilers	1 2	<b>2</b> 3	<b>3</b> 4	<b>OT</b> 0	TOTAL 9
Ducks	3	0	2	1	6
POWERPLAY			PPG	ATT	PCT.
Oilers			3	7	42.9
Ducks			1	8	12.5

GP

MIN

60

W-L-OT

1-0-0

GA

2

4

GA

9

SA

33

21

SA

63

SHOTS BY PERIOD Oilers	<b>1</b> 16	<b>2</b> 22	<b>3</b> 22	<b>OT</b> 3	TOTAL 63
Ducks	19	18	15	2	54
PENALTY KILLING			PK	TSH	PCT.
Oilers			7	8	87.5
Ducks			4	7	57.1

SV

31

17

SV

54

GAA

2.00

3.87

GAA

4.42

SV%

.939

.810 SV%

.857





#### **ARIZONA COYOTES**

Gila River Arena

9400 W. Maryland Ave. Glendale, AZ 85305

0: 623-772-3200, F: 623-872-2000 Website: www.nhl.com/coyotes

Twitter: @ArizonaCoyotes Arena Capacity: 17,125

#### **EDMONTON OILERS VS ARIZONA COYOTES**

<b>VEARIV</b>	RECORD	1979_80 T	0 2019-20
IEARLI	KEGOKD	13/3-00 1	U 2UIJ-2U

											AT	<b>EDMO</b>	NTON						IZON		
SEASON	GP	W	L	T	OTL	GF	GA	PTS	PCT.	W	L	T	OTL	GF	GA	W	L	T	OTL	GF	GA
1979-80	4	1	2	1	0	17	16	3	0.375	1	1	0	0	12	6	0	1	1	0	5	10
1980-81	4	4	0	0	0	26	9	8	1.000	2	0	0	0	17	6	2	0	0	0	9	3
1981-82	3	2	1	0	0	14	7	4	0.667	1	1	0	0	4	5	1	0	0	0	10	2
1982-83	8	6	2	0	0	45	31	12	0.750	4	Ō	0	Ō	22	7	2	2	0	0	23	24
1983-84	8	8	0	Ö	0	53	37	16	1.000	4	Õ	Ö	Ö	24	16	4	0	Ö	Õ	29	21
1984-85	8	5	3	0	Ö	40	34	10	0.625	2	2	0	0	22	21	3	1	0	0	18	13
1985-86	8	6	2	Ŏ	Ŏ	47	34	12	0.750	3	1	Õ	ŏ	22	15	3	î	Ŏ	Ŏ	25	19
1986-87	8	5	3	0	0	33	27	10	0.625	3	1	0	0	16	10	2	2	0	0	17	17
1987-88	8	4	1	3	0	32	21	11	0.688	2	0	2	0	15	10	2	1	1	0	17	11
1988-89	8	4	3	1	0	40	35	9	0.563	2	2	0	0	17	17	2	1	1	0	23	18
1989-90	8	5	3	0	0	38	28	10	0.625	4	0	0	0	23	11	1	3	0	0	15	17
1990-91	8	3	4	1	0	21	23	7	0.023	1	2	1	0	9	10	2	2	0	0	12	13
1991-92	7	3	3	1	0	25	27	- /	0.436	2	2	0	0	15	16	1	1	1	0	10	11
1992-93	9	1	8	0	0	29	44	2	0.300	0	4	0	0	13	22	1	4	0	0	16	22
1993-94		1	0	-		18			0.750	2				11		1	- 4	0			
	4	3		0	0	15	11 16	6	0.730		0	0	0		2	1	1		0		9
1994-95 1995-96	4		1	1	0	13		5		0	1	1	0	4	8	2	0	0	0		8 13
	4	2	2	0	0		20	4	0.500		0	0	0	10	/	0	2	0	0	4	
1996-97	4	3	1	0	0	15	11	6	0.750	1	1	0	0	6	/	2	0	0	0	9	4
1997-98	4	3	I	0	0	17	12	6	0.750	2	0	0	0	9	4	<u> </u>	1	0	0	8	8
1998-99	4	2	2	0	0	17	14	4	0.500	I	I	0	0	8	10	i_	Ī	0	0	9	4
1999-00	4	3	0	0	Ţ	16	13	/	0.875	2	0	0	0	7_	4	Ī	0	0	Ţ	9	9
2000-01	4	0	2	2	0	- 8	13	2	0.250	0	0	2	0	4	4	0	2	0	0	4	9
2001-02	4	4	0	0	0	18	9	8	1.000	2	0	0	0	9	2	2	0	0	0	9	
2002-03	4	1_	1	0	2	10	15	4	0.500	1_	1	0	0	5	8	0	0	0	2	5	7
2003-04	4	3	0	1	0	19	11	7	0.875	2	0	0	0	9	6	1	0	1	0	10	5
2004-05										) NOT PI	LAY										
2005-06	4	2	0	0	2	17	12	6	0.750	1	0	0	1	10	5	1	0	0	1	7	7
2006-07	4	2	2	0	0	10	13	4	0.500	1	1	0	0	5	5	1	1	0	0	5	8
2007-08	4	4	0	0	0	22	10	8	1.000	2	0	0	0	13	6	2	0	0	0	9	4
2008-09	4	3	1	0	0	15	9	6	0.750	2	0	0	0	10	5	1	1	0	0	5	4
2009-10	4	1	1	0	2	11	14	4	0.500	1	0	0	1	8	5	0	1	0	1	3	9
2010-11	4	1	2	0	1	8	15	3	0.375	0	1	0	1	4	7	1	1	0	0	4	8
2011-12	4	0	3	0	1	7	14	1	0.125	0	1	0	1	3	6	0	2	0	0	4	8
2012-13	3	2	1	0	0	6	6	4	0.667	1	1	0	0	4	5	1	0	0	0	2	1
2013-14	5	1	3	0	1	15	21	3	0.300	0	2	0	0	5	10	1	1	0	1	10	11
2014-15	5	0	4	0	1	9	21	1	0.100	0	3	0	0	4	12	0	1	0	1	5	9
2015-16	5	ĭ	3	Ŏ	1	10	19	3	0.300	ĭ	1	ő	ŏ	4	7	Ö	2	Ŏ	1	6	12
2016-17	5	3	ĭ	0	î	14	10	7	0.700	2	1	0	0	9	5	1	0	0	1	5	5
2017-18	4	3	1	0	0	11	8	24	3.000	2	0	0	0	7	5	1	1	0	0	4	3
2018-19	4	2	1	0	1	10	9	5	0.625	0	1	0	ĭ	4	6	2	Ō	0	0	6	3
2019-20	4	2	1	0	1	12	12	5	0.625	1	0	0	î	9	6	1	1	0	0	4	6
1979-2020	206	110	70	11	15	804	711	246	0.523	60	32	6	6	412	329	50	38	5	9	393	382
ARI 1996-2020		46	31	3	15	297	291	110	0.579	25	15	2	6	156	140	21	16	1	9	142	151
		64	39	J	'n	507	420	136	0.613	35	17	4	ň	256	189	29	22	4	ŭ	251	231

<sup>\*</sup> Franchise located in Winnipeg from 1979-80 to 1995-96. Moved to Phoenix for 1996-97 season \*\* Changed name from Phoenix to Arizona Coyotes in 2014



## **EDMONTON OILERS VS ARIZONA COYOTES**

EDIMONION OILE	K2 A2	AKIZ	UNF	l GU	IUI	E9												
2019-20 RESULTS 8	& STATI	STICS													* 0v	ertime	** Sh	ootout
AT EDMONTON		SCO	RE			WINI	NING (	GOAL	AT ARIZON	Α		SCO	RE			WINN	IING I	GOAL
18 Jan '20	ARI 3	@ EDN	17			Conno			04 Feb '20		EDM 0						or Gai	
04 Nov '19 *		@ EDN					rek St		24 Nov '19		EDM 4					Conno		
	71111 0	e LDII	12			DC	ick ot	Срип	271107 10		LDIII 4	e nii				Oomio	I WICE	
OILERS	GP	G	Α	Р	+/-	PIM	PP	SH	COYOTES		GP	G	Α	Р	+/-	PIM	PP	SH
Connor McDavid	4	3	1	4	-3	4	1	0	Carl Soder	berg	4	2	1	3	-1	4	1	0
Riley Sheahan	3	1	3	4	2	0	0	0	Conor Garl		4	1	2	3	-2	0	0	0
Leon Draisaitl	4	0	4	4	-3	0	0	0	Alex Goligo	ski	4	0	3	3	2	0	0	0
Josh Archibald	3	1	2	3	1	0	0	1	Christian I		4	2	0	2	-1	0	1	0
Sam Gagner	4	1	1	2	2	2	0	0	Lawson Cr		3	1	1	2	3	0	0	1
James Neal	3	1	1	2	2	2	1	0	Michael Gr		3	1	1	2	2	0	0	0
Ryan Nugent-Hopkins	3	0	2	2	-2	0	0	0	Taylor Hall	шыны	2	1	1	2	-4	0	0	0
Kris Russell	3	0	2	2	1	0	0	0	Jakob Chyo	hrun	4	0	2	2	1	2	0	0
Alex Chiasson	4	1	0	1	1	4	0	0	Nick Schm		4	0	2	2	0	0	0	0
Gaetan Haas	4	1	0	1	1	0	0	0	Vinnie Hin		4	1	0	1	1	0	0	0
Markus Granlund	2	1	0	1	1	0	0	0	Derek Step		4	1	0	1	2	2	0	0
Joakim Nygard	2	1	0	1	-1	2	0	0		an-Larsson	3	1	0	1	-5	2	1	0
	2	1	0	1	1	0	0	0			3	1	0	1	-5 1	0	0	0
Kailer Yamamoto									Christian I									
Oscar Klefbom	4	0	1	1	-1	0	0	0	Clayton Ke		4	0	1	1	-2	0	0	0
Patrick Russell	4	0	1	1	1	2	0	0	Phil Kesse		4	0	1	1	-4	4	0	0
Matt Benning	2	0	1	1	2	0	0	0	Niklas Hja		2	0	1	1	2	2	0	0
Ethan Bear	4	0	0	0	1	0	0	0	Jason Dem		3	0	0	0	-3	0	0	0
Darnell Nurse	4	0	0	0	2	0	0	0	Jordan Oes		3	0	0	0	1	2	0	0
Caleb Jones	3	0	0	0	0	0	0	0	Barrett Ha		2	0	0	0	-2	0	0	0
Zack Kassian	3	0	0	0	-3	2	0	0	Ilya Lyubus		2	0	0	0	-1	0	0	0
Adam Larsson	3	0	0	0	0	6	0	0	Aaron Ness		2	0	0	0	0	0	0	0
Jujhar Khaira	2	0	0	0	1	2	0	0	Brad Richa		2	0	0	0	1	0	0	0
Colby Cave	1	0	0	0	0	0	0	0	Kyle Capob	ianco	1	0	0	0	1	0	0	0
Joel Persson	1	0	0	0	-1	0	0	0	Michael Cl	naput	1	0	0	0	-1	0	0	0
OILERS GOALTENDERS	;	GP		М	IN		W-	L-OT	GA	SA		sv			GAA		9	SV%
Mikko Koskinen		3			86			-1-1	8	80		72			2.59			.900
Mike Smith		1			60			-0-0	3	30		27			3.00			.900
		_					_											
COYOTES GOALTENDER	RS	GP			IN			L-OT	GA	SA		SV			GAA			SV%
Darcy Kuemper		2		1	27		1	-0-1	5	65		60			2.36		0	.923
Antti Raanta		2		1	00		1-	-1-0	6	48		42		:	3.60		0	.875
Adin Hill		1			19		0	-0-0	0	8		8			0.00			.000
GOALS BY PERIOD	1		2	3	,	OT	-	TOTAL	SHOTS BY I	DEDIOD	1		2		3	OT	т,	OTAL
	-									EKIUD	-		_					
Oilers	5		4	3		0		12	Oilers		34	4		4		3		122
Coyotes	2		7	2	_	1		12	Coyotes		43	3	4	3	1	3		111
POWERPLAY				PPG	ì	ATT		PCT.	PENALTY K	LLING				P	K	TSH		PCT.
Oilers				2	)	10		20.0	Oilers						9	12		75.0
Coyotes				3		12		25.0	Coyotes						8	10		80.08
00,000					•	14		_0.0	00,000					,	~	10		50.0





#### **BOSTON BRUINS**

TD Garden 100 Legends Way Boston, MA 02114

0: 617-624-1900, F: 617-523-7184

Website: www.nhl.com/bruins

PR Website: www.nhl.com/bruins/media

Twitter: @NHLBruins Arena Capacity: 17,565

#### **EDMONTON OILERS VS BOSTON BRUINS**

VENDIV	RECORD	1070	ON TO	2010	าก

											AT	EDMO	ONTON					AT B	DSTON		
SEASON	GP	W	L	T	OTL	GF	GA	PTS	PCT.	W	L	T	OTL	GF	GA	W	L	T	OTL	GF	GA
1979-80	4	0	4	0	0	6	17	0	0.000	0	2	0	0	3	6	0	2	0	0	3	11
1980-81	4	1	3	0	0	13	23	2	0.250	1	1	0	0	8	10	0	2	0	0	5	13
1981-82	3	0	1	2	0	8	11	2	0.333	0	0	2	0	6	6	0	1		0	2	5
1982-83	3	0	2	1	0	11	16	1	0.167	0	1	0	0	3	5	0	1	1	0	8	11
1983-84	3	2	1	0	0	8	6	4	0.667	2	0	0	0	7	2	0	1	0	0	1	4
1984-85	3	2	1	0	0	14	10	4	0.667	1	0	0	0	7	2	1	1	0	0	7	8
1985-86	3	2	1	0	0	13	11	4	0.667	1	1	0	0	8	8	1	0	0	0	5	3
1986-87	3	1	2	0	0	10	10	2	0.333	1	0	0	0	6	2	0	2	0	0	4	8
1987-88	3	1	1	1	0	10	12	3	0.500	1	1	0	0	8	10	0	0	1	0	2	2
1988-89	3	0	3	0	0	7	13	0	0.000	0	1	0	0	2	4	0	2	0	0	5	9
1989-90	3	Ö	2	1	Ö	5	12	ĭ	0.167	Ö	î	1	Ö	3	6	Ö	ī	Ö	Ö	2	6
1990-91	3	ĭ	2	Ô	Ö	15	11	2	0.333	Ĭ	Ō	Ô	Ö	8	ĭ	Ö	2	Õ	Ö	7	10
1991-92	3	- Î	2	0	0	10	14	2	0.333	0	1	0	0	3	5	1	1	0	0	7	9
1992-93	2	1	1	Ŏ	Õ	7	9	2	0.500	Ö	1	Ŏ	Ŏ	3	6	1	Ô	Ŏ	Õ	4	3
1993-94	2	0	2	0	0	2	8	0	0.000	0	1	0	0	1	3	Ō	1	0	0	1	5
1994-95		- 0		- 0	- 0		- 0	- 0		NOT PL	ΔΥ	- 0				- 0	-	0	- 0		
1995-96	2	1	1	0	0	8	10	2	0.500	0	1	0	0	4	7	1	0	0	0	4	3
1996-97	2	2	0	0	Ö	10	3	4	1.000	1	0	0	0	4	3	1	0	0	0	6	0
1997-98	2	0	2	0	0	2	5	0	0.000	0	1	0	0	1	2	0	1	0	0	1	3
1998-99	1	0	1	0	0	0	2	0	0.000	0	1	0	0	0	2	0	0	0	0	0	0
1999-00	2	1	0	1	0	6	4	3	0.750	1	0	0	0	4	2	0	0	1	0	2	2
2000-01	1	1	0	0	0	6	1	2	1.000	1	0	0	0	6	1	0	0	0	0	0	0
2000-01	1	0	0	0	1	0	1	1	0.500	0	0	0	0	0	0	0	0	0	1	0	1
2001-02	2	0	2	0	0	4	10	0	0.000	0	1	0	0	3	4	0	1	0	0	1	6
2002-03	1	0	1	0	0	3	4	0	0.000	0	0	0	0	0	0	0	1	0	0	3	4
2003-04		U		U	U	3	4	U		NOT PL		U	U	U	U	U	1	U	U	J	- 4
2004-05	1	0	0	0	1	4	5	1	0.500	0	.A1	0	1	4	5	0	0	0	0	0	0
2005-06	<u>1</u>		1	0	1	0		1	0.000			_	1				1	0			3
	1	0	1		0		3	0		0	0	0	0	0	0	0	-		0	0	
2007-08 2008-09	0	0	0	0	0 1	0	0 1	0	n/a 0.500	0	0	0	<u>0</u> 1	0	0	0	0	0	0	0	0
	I	0	0	0		0		1		0	0	0		0	1	0	1	0	0	0	0
2009-10	<u>I</u>	0	<u>I</u>	0	0	0	2	0	0.000	0	0	0	0	0	0	0	1	0	0	0	2
2010-11	<u>l</u>	0	<u> </u>	0	0	2	3	0	0.000	0	1	0	0	2	3	0	0	0	0	0	0
2011-12	I	0	I	0	0	3	6	0	0.000	0	0	0	0	0	0	0	Ţ	0	0	3	6
2012-13	0	0	0	0	0	0	0	0	n/a	0	0	0	0	0	0	0	0	0	0	0	0
2013-14	2	0	2	0	0	2	8	0	0.000	0	Ţ	0	0	2	4	0	1	0	0	0	4
2014-15	2	1		0	0	6	8	2	0.500	1	0	0	0	4	3	0	I	0	0	2	5
2015-16	2	2	0	0	0	6	4	4	1.000	1_	0	0	0	3	2	1	0	0	0	3	2
2016-17	2	2	0	0	0	11		4	1.000	1	0	0	0	7_	4	1	0	0	0	4	3
2017-18	2	1	1	0	0	6	5	2	0.500	0	1	0	0	2	3	1_	0	0	0	4	2
2018-19	2	1	_1_	0	0	4	6	2	0.500	1_	0	0	0	3	2	0	_1_	0	0	_ 1_	4
2019-20	2	1_	0	0	1	5	3	3	0.750	0	0	0	1_	1	2	1	0	0	0	4	1
1979-2020	79	25	44	6	4	227	284	60	0.380	15	18	3	3	126	126	10	26	3	1	101	158



## **EDMONTON OILERS VS BOSTON BRUINS**

#### 2019-20 RESULTS & STATISTICS

\* Overtime \*\* Shootout

ΑT	EDMONTON
19	Feb '20 *

SCORE BOS 2 @ EDM 1

WINNING GOAL David Pastrnak AT BOSTON 04 Jan '20

**SCORE** EDM 4 @ BOS 1 WINNING GOAL Darnell Nurse

OILERS	GP	G	Α	P	+/-	PIM	PP	SH
Leon Draisaitl	2	1	1	2	0	2	0	0
Ethan Bear	2	0	2	2	0	4	0	0
Gaetan Haas	2	1	0	1	1	2	0	0
Darnell Nurse	2	1	0	1	1	2	0	0
Sam Gagner	1	1	0	1	0	0	1	0
Connor McDavid	1	1	0	1	1	0	0	0
Ryan Nugent-Hopkins	2	0	1	1	0	2	0	0
Zack Kassian	1	0	1	1	1	0	0	0
Josh Archibald	2	0	0	0	0	0	0	0
Alex Chiasson	2	0	0	0	1	0	0	0
Caleb Jones	2	0	0	0	1	0	0	0
Jujhar Khaira	2	0	0	0	0	0	0	0
Adam Larsson	2	0	0	0	1	2	0	0
Riley Sheahan	2	0	0	0	0	0	0	0
Kailer Yamamoto	2	0	0	0	1	4	0	0
Matt Benning	1	0	0	0	0	0	0	0
Tyler Benson	1	0	0	0	0	0	0	0
Colby Cave	1	0	0	0	0	0	0	0
Oscar Klefbom	1	0	0	0	2	0	0	0
William Lagesson	1	0	0	0	0	0	0	0
James Neal	1	0	0	0	1	0	0	0
Joakim Nygard	1	0	0	0	1	0	0	0
Patrick Russell	1	0	0	0	0	0	0	0
Kris Russell	1	0	0	0	0	0	0	0

BRUINS	GP	G	Α	P	+/-	PIM	PP	SH
David Pastrnak	2	2	1	3	1	2	1	0
Torey Krug	2	0	2	2	-1	2	0	0
Brad Marchand	2	0	2	2	-1	0	0	0
Patrice Bergeron	2	1	0	1	0	2	0	0
David Krejci	2	0	1	1	0	0	0	0
Anders Bjork	2	0	0	0	-1	0	0	0
Brandon Carlo	2	0	0	0	0	0	0	0
Zdeno Chara	2	0	0	0	-1	2	0	0
Charlie Coyle	2	0	0	0	-1	0	0	0
Jake DeBrusk	2	0	0	0	-1	0	0	0
Danton Heinen	2	0	0	0	-1	0	0	0
Sean Kuraly	2	0	0	0	-2	2	0	0
Charlie McAvoy	2	0	0	0	-1	0	0	0
Joakim Nordstrom	2	0	0	0	-1	4	0	0
Chris Wagner	2	0	0	0	-1	0	0	0
Matt Grzelcyk	1	0	0	0	0	0	0	0
Steven Kampfer	1	0	0	0	-1	0	0	0
Karson Kuhlman	1	0	0	0	0	2	0	0
Jeremy Lauzon	1	0	0	0	0	0	0	0
Par Lindholm	1	0	0	0	-1	0	0	0
John Moore	1	0	0	0	0	0	0	0

OILERS GOALTENDERS Mike Smith	<b>GP</b> 2	MIN 121	<b>W-L-0T</b> 1-0-1	<b>GA</b> 3	<b>SA</b> 70	<b>SV</b> 67	<b>GAA</b> 1.49	<b>SV%</b> .957
BRUINS GOALTENDERS Tuukka Rask	<b>GP</b>	MIN 61	<b>W-L-0T</b> 1-0-0	<b>GA</b>	<b>SA</b> 29	<b>SV</b> 28	<b>GAA</b> 0.98	<b>SV%</b> .966
Jaroslav Halak	1	57	0-1-0	3	25	22	3.15	.880

- 1	2	3	UI	IUIAL	2HO12 RA LEKION	- 1	2	
0	2	3	0	5	Oilers	11	28	
2	0	0	1	3	Bruins	16	18	
		PPG	ATT	PCT.	PENALTY KILLING			
		1	0	10 5	0:1			
		1	δ	12.5	Oilers			
	0 2	0 2 2 0	0 2 3 2 2 0 0	0 2 3 0 2 0 0 1	0 2 3 0 5 2 0 0 1 3 PPG ATT PCT.	0         2         3         0         5         Oilers           2         0         0         1         3         Bruins    PPG ATT PCT. PENALTY KILLING	0         2         3         0         5         Oilers         11           2         0         0         1         3         Bruins         16   PPG ATT PCT. PENALTY KILLING	2 0 0 1 3 Bruins 16 18  PPG ATT PCT. PENALTY KILLING

PENALTY KILLING	PK	TSH	PCT.
Oilers	9	10	90.0
Bruins	7	8	87.5

3

16

35

OT.

0

TOTAL

55

70





#### **BUFFALO SABRES**

KeyBank Center

1 Seymour H. Knox III Plaza Buffalo, NY 14203

0: 716-855-4100, F: 716-855-4122

Website: www.nhl.com/sabres

 $PR\ Website: www.sabresdigitalpressbox.com$ 

Twitter: @BuffaloSabres PR Twitter: @SabresPR Arena

Capacity: 19,070

#### **EDMONTON OILERS VS BUFFALO SABRES**

YEARLY REC	ו עאט וי	1/9-8	UIU	2019	1-20						AT	EDMO	NTON				,	T BUI	FFALO		
SEASON	GP	W	L	Т	OTL	GF	GA	PTS	PCT.	W	L	T	OTL	GF	GA	W	L	T	OTL	GF	GA
1979-80	4	ï	2	i	0.0	19	22	3	0.375	ï	ī	Ö	0	8	9	0	ī	i	0	11	13
1980-81	4	î	1	2	Ö	13	12	4	0.500	- Î	Ō	1	Õ	8	5	Ö	î	î	Ö	5	7
1981-82	3	2	1	0	0	11	7	4	0.667	- Î	1	0	0	5	4	1	0	0	0	6	3
1982-83	3	2	1	Ŏ	Õ	15	12	4	0.667	î	Ô	Ŏ	Õ	6	2	i	ĭ	Õ	Ŏ	9	10
1983-84	3	2	i	Ö	Ö	12	6	4	0.667	2	Ö	Ö	Ö	11	3	Ô	î	Ö	Ö	1	3
1984-85	3	2	0	1	0	15	12	5	0.833	0	0	1	0	4	4	2	0	0	0	11	8
1985-86	3	1	2	Ō	Õ	9	11	2	0.333	ĭ	ĭ	Ô	Õ	7	7	0	ĭ	Ŏ	Õ	2	4
1986-87	3	2	1	Õ	Ö	13	11	4	0.667	- Î	Ō	Õ	Õ	5	3	ĭ	-Î	Õ	Ö	8	8
1987-88	3	3	0	0	0	16	6	6	1.000	2	0	0	0	11	4	1	0	0	0	5	2
1988-89	3	2	Ŏ	1	Õ	17	12	5	0.833	1	Õ	Ŏ	Õ	7	3	i	Õ	ĭ	Ŏ	10	9
1989-90	3	2	ĭ	0	Ö	15	9	4	0.667	2	Ö	Ö	Ö	10	3	Ô	ĭ	0	Ö	5	6
1990-91	3	2	1	0	0	9	7	4	0.667	1	0	0	0	4	2	1	1	Õ	0	5	5
1991-92	3	1	1	1	Õ	11	14	3	0.500	î	Õ	Õ	Õ	5	2	Ô	î	ĭ	Õ	6	12
1992-93	2	2	0	0	Ö	8	6	4	1.000	î	Õ	Ö	Ö	3	2	ĭ	0	0	Ö	5	4
1993-94	2	0	1	1	0	4	7	i	0.250	0	1	0	0	3	6	0	0	1	0	1	1
1994-95		- 0			- 0			- 1		NOT PL	AY	- 0	- 0	- 0	- 0		- 0		- 0		
1995-96	2	1	1	0	0	6	8	2	0.500	1	0	0	0	5	4	0	1	0	0	1	4
1996-97	2	2	0	0	0	7	4	4	1.000	1	0	0	0	4	3	1	0	0	0	3	1
1997-98	2	0	1	1	0	4	5	1	0.250	Ō	1	Õ	0	0	1	0	Õ	1	0	4	4
1998-99	2	2	0	0	0	11	6	4	1.000	1	0	0	0	6	3	1	Ö	0	0	5	3
1999-00	1	0	0	1	0	2	2	1	0.500	0	0	0	0	0	0	0	0	1	0	2	2
2000-01	2	2	0	0	0	7	2	4	1.000	1	Õ	0	0	3	2	1	Õ	0	0	4	0
2001-02	1	1	0	0	0	3	0	2	1.000	Ō	Õ	0	0	0	0	1	Õ	0	0	3	0
2002-03	1	0	0	1	0	1	1	1	0.500	0	0	1	0	1	1	0	0	0	0	0	0
2003-04	1	1	0	0	0	4	1	2	1.000	1	Õ	0	0	4	1	0	Ö	0	0	0	0
2004-05			- 0	- 0	- 0					NOT PL		- 0	- 0			- 0	- 0	- 0	0	- 0	
2005-06	1	0	1	0	0	1	3	0	0.000	0	1	0	0	1	3	0	0	0	0	0	0
2006-07	1	0	0	0	1	1	2	1	0.500	0	0	0	0	0	0	0	0	0	1	1	2
2007-08									DID	NOT PL	AY										
2008-09	1	0	1	0	0	2	10	0	0.000	0	1	0	0	2	10	0	0	0	0	0	0
2009-10	1	0	1	0	0	1	3	0	0.000	0	0	0	0	0	0	0	1	0	0	1	3
2010-11	1	0	1	0	0	2	4	0	0.000	0	1	0	0	2	4	0	0	0	0	0	0
2011-12	1	0	1	0	0	3	4	0	0.000	0	0	0	0	0	0	0	1	0	0	3	4
2012-13										NOT PL	AY										
2013-14	2	1	1	0	0	4	5	2	0.500	0	1	0	0	1	3	1	0	0	0	3	2
2014-15	2	2	0	0	0	6	4	4	1.000	1	0	0	0	3	2	1	0	0	0	3	2
2015-16	2	2	0	0	0	6	3	4	1.000	1	0	0	0	4	2	1	0	0	0	2	1
2016-17	2	0	1	0	1	5	10	1	0.250	0	1	0	0	2	6	0	0	0	1	3	4
2017-18	2	0	2	0	0	1	8	0	0.000	0	1	0	0	0	5	0	1	0	0	1	3
2018-19	2	2	0	0	0	11	5	4	1.000	1	0	0	0	7	2	1	0	0	0	4	3
2019-20	2	0	0	0	2	4	6	2	0.500	0	0	0	1	2	3	0	0	0	1	2	3
1979-2020	79	41	24	10	4	279	250	96	0.608	24	11	3	1	144	114	17	13	7	3	135	136



## **EDMONTON OILERS VS BUFFALO SABRES**

#### 2019-20 RESULTS & STATISTICS

\* Overtime \*\* Shootout

AT EDMONTON	SCORE	WINNING GOAL	AT BUFFALO	SCORE	WINNING GOAL
08 Dec '19 *	BUF 3 @ EDM 2	Colin Miller	02 Jan '20 *	EDM 2 @ BUF 3	Jack Eichel

OILERS	GP	G	Α	Р	+/-	PIM	PP	SH	SABRES		GP	G	Α	Р	+/-	PIM	PP	Sł
Riley Sheahan	2	2	0	2	-1	0	0	0	Jack Eiche	1	2	1	1	2	0	0	0	(
Joakim Nygard	2	1	1	2	1	0	1	0	Marcus Jo	hansson	2	0	2	2	2	2	0	(
Darnell Nurse	2	0	2	2	0	0	0	0	Johan Lars	sson	2	1	0	1	3	0	0	(
Ryan Nugent-Hopkins	2	1	0	1	1	2	0	0	Colin Mille	er	2	1	0	1	1	0	0	(
Josh Archibald	2	0	1	1	-2	0	0	0	Kyle Okpos	0	2	1	0	1	1	0	0	(
Leon Draisaitl	2	0	1	1	-1	0	0	0	Sam Reinh	nart	2	1	0	1	-1	0	0	(
Gaetan Haas	2	0	1	1	0	0	0	0	Curtis Laz	ar	1	1	0	1	0	0	0	(
Adam Larsson	2	0	1	1	0	0	0	0	Rasmus A	splund	2	0	1	1	1	0	0	(
Kailer Yamamoto	1	0	1	1	1	0	0	0	Zach Bogo	sian	2	0	1	1	2	4	0	(
Ethan Bear	2	0	0	0	1	0	0	0	Victor Olof	sson	2	0	1	1	-1	0	0	(
Alex Chiasson	2	0	0	0	1	0	0	0	Jimmy Ves	ey	2	0	1	1	1	0	0	(
Zack Kassian	2	0	0	0	-1	2	0	0	Marco Sca	ndella	1	0	1	1	2	0	0	(
Jujhar Khaira	2	0	0	0	-1	0	0	0	Zemgus G	irgensons	2	0	0	0	1	0	0	(
Oscar Klefbom	2	0	0	0	-1	0	0	0	Henri Jokil	narju	2	0	0	0	-1	0	0	(
Connor McDavid	2	0	0	0	-2	2	0	0	Brandon N	lontour	2	0	0	0	0	2	0	(
James Neal	2	0	0	0	0	0	0	0	Rasmus R	istolainen	2	0	0	0	-1	0	0	(
Kris Russell	2	0	0	0	-2	0	0	0	Conor She	ary	2	0	0	0	-1	0	0	(
Markus Granlund	1	0	0	0	-1	2	0	0	Rasmus D	ahlin	1	0	0	0	0	0	0	(
William Lagesson	1	0	0	0	0	0	0	0	Jake McCa	be	1	0	0	0	0	0	0	(
Joel Persson	1	0	0	0	-1	2	0	0	Evan Rodr	igues	1	0	0	0	0	0	0	(
									Jeff Skinne	er	1	0	0	0	0	0	0	(
OILERS GOALTENDERS		GP		M	IM		W-I	ОТ	GA	SA		SV			GAA			sv%
Mike Smith		2		12				·0-2	6	48		42			2.94			.875
SABRES GOALTENDERS		GP		М	IN		W-L	-OT	GA	SA		SV			GAA		9	sv%
Linus Ullmark		2		12	22		2-	-0-0	4	55		51			1.96			.927
GOALS BY PERIOD	1		2	3		ОТ	T	OTAL	SHOTS BY	PERIOD	1	2	2		3	ОТ	TO	DTAL
Oilers	2		2	0		0		4	Oilers		24	20	)	1	1	0		55
Sabres	3		0	1		2		6	Sabres		16	14		1	4	4		48
POWERPLAY				PPG		ATT		PCT.	PENALTY K	ILLING				P	K	TSH	ı	PCT
Oilers				1		4		25.0	Oilers						5	5	10	00.0
Sabres				0		5		0.0	Sabres						3	4		75.0





#### **CALGARY FLAMES**

Scotiabank Saddledome 555 Saddledome Rise SE Calgary, AB T2P 3B9

0: 403-777-4636, F: 403-777-2171 Website: www.nhl.com/flames PR Website: www.flamesmedia.ca

Twitter: @NHLFlames PR Twitter: @CgyFlamesPR Arena Capacity: 19,289

#### **EDMONTON OILERS VS CALGARY FLAMES**

YEARLY RECO	IRD 1	979-	80 TO	2019	9-20						ΛТ	EDMON	ITNN					AT CA	I CVD.	v	
SEASON	GP	W	L	т	OTL	GF	GA	PTS	PCT.	W	I AI		DTL	GF	GA	W	L		OTL	GF	GA
1979-80	4	1	2	1	011	15	20	3	0.375	0	1	i '	0	7	9	1	1	0	0	8	11
1980-81	4	1	2	1	0	15	21	3	0.375	1	1	0	0	9	13	0	1	1	0	6	8
1981-82	8	5	2	1	0	41	31	11	0.573	2	1	1	0	23	16	3	1	0	0	18	15
1982-83	- 8	4	2	2	0	37	37	10	0.625	3	0	1	0	22	17	1	2	1	0	15	20
1983-84	8	7	0	1	0	53	28	15	0.023	3	0	1	0	25	14	4	0	0	0	28	14
1984-85	8	6	1	1	0	39	29	13	0.813	3	0	1	0	22	13	3	1	0	0	17	16
1985-86	8	6	1	1	0	40	33	13	0.813	4	0	0	0	23	13	2	1	1	0	17	20
1986-87	8	1	6	1	0	29	39	3	0.813	1	2	1	0	13	16	0	4	0	0	16	23
1987-88	8	3	4	1	0	33	33	7	0.100	1	3	0	0	15	16	2	1	1	0	18	17
1988-89	- 8	2	5	1	0	27	35	5	0.436	2	1	1	0	19	13	0	4	0	0	8	22
1989-90	- 8	3	4	1	0	21	32	7	0.313	2	1	1	0	11	9	1	3	0	0	10	23
1990-91	8	3	4	1	0	27	25	7	0.438	2	2	0	0	13	11	1	2	1	0	14	14
1991-92	7	3	3	1	0	21	27	7	0.438	2	1	0	0	10	7	1	2	1	0	11	20
1991-92	7	J 1	6	0	0	15	32	2	0.300		3	0	0	8	16	0	3	0	0		16
1992-93	6	1	5	0	0	16	29	2	0.143	1	2	0	0	11	14	0	3	0	0	5	15
1993-94	5	1	4	0		14	22	2	0.107	1	2		-	9	12	0	2	0	0	5	10
1994-95		2	4	0	0	17	22	4		<u>l</u>	2	0	0	8	13	1	2	0	0	9	9
1995-96	<u>6</u> 5	3	2	0	0	23	14	6	0.333	2	0	0	0	8		<u>1</u>	2	0	0	15	10
1996-97	5	3		1		17		7				1	-	10	4	<u>1</u>					
			<u>I</u>	1	0		13		0.700	2	0		0		5	1		0	0	/_	8
1998-99	6	4	1	1	0	17	11	9	0.750	2	0	1	0	9	6	2	1	0	0	8	5
1999-00	6	2	3	0	1	20	15 7	5	0.417	1	1	0	1	11	6	1	2	0	0	9	9
2000-01	5	4	0	1	0	14		9	0.900	2	0	0	0	5	2	2	0	1	0	9	5
2001-02	5	2	2	1	0	8	8	5	0.500	2	1	0	0	6	5	0	1	1	0	2	3
2002-03	5	2	3	0	0	15	15	4	0.400	0	2	0	0	4	- 8 7	2	1	0	0	11	7
2003-04	6	1	4	1	0	7	11	3	0.250	I NOT D	2	0	0	5	/	0	2	1	0	2	4
2004-05	0	2		0	0	10	0.0	_		NOT P		0	0	1.0	10	- 1	2	0	0	- 0	10
2005-06	8	3	5	0	0	18	26	6	0.375	2	2	0	0	10	13	I	3	0	0	8	13
2006-07	8	3	5	0	0	14	21	6	0.375	2	2	0	0	7	10	1	3	0	0	7	11
2007-08	8	4	4	0	0	18	18	8	0.500	2	2	0	0	10	7	2	2	0	0	8	11
2008-09	6	3	2	0	I	19	19	/_	0.583	2	0	0	1	10	6	1	2	0	0	9	13
2009-10	6	0	5	0	I	11	25	i_	0.083	0	2	0	1	7	12	0	3	0	0	4	13
2010-11	6	I	3	0	2	17	23	4	0.333	I	_ I	0	Ţ	9	7	0	2	0	Ţ	8	16
2011-12	6	2	4	0	0	15	18	4	0.333	<u>l</u>	2	0	0	8	12	<u>l</u>	2	0	0	/_	6
2012-13	4	2	2	0	0	16	11	4	0.500	I	1	0	0	5	5	I	1	0	0	11	6
2013-14	5_	2	1	0	2	9	14	6	0.600	0	Ī	0	2	3	12	2	0	0	0	6	2
2014-15	5	0	4	0	I	8	21	i	0.100	0	2	0	0	2	9	0	2	0	Ī	6	12
2015-16	5	2	3	0	0	14	18	4	0.400	1	2	0	0	6	11	Ţ	I	0	0	8	7
2016-17	4	4	0	0	0	21	11	8	1.000	2	0	0	0	9	5	2	0	0	0	12	6
2017-18	5	3	2	0	0	16	12	6	0.600	3	0	0	0	14	8	0	2	0	0	2	4_
2018-19	4	2	2	0	0	8	10	4	0.500	1	1	0	0	3	5	1	1	0	0	. 5	5
2019-20	4	100	2	0	Ī	15	15	3	0.375	0	1	0	Ţ	4	9	1	1	0	0	11	401
1979-2020	246	103	115	19	9	800	851	234	0.476	59	47	10		406	391	44	68	9	2	394	461
CGY 1980-2020	242	102	113	18	9	785	831	231	0.477	59	46	9	1	399	382	43	67	9	2	386	450
ATL 1979-1980	4	1	2	1	0	15	20	3	0.375	0	1	1	0	7	9	1	1	0	0	8	11

<sup>\*</sup> Franchise located in Atlanta during 1979-80 season. Moved to Calgary for 1980-81 season



## **EDMONTON OILERS VS CALGARY FLAMES**

2019-20 RESULT	S & STATISTICS				* Overtime ** Shootout
AT EDMONTON	SCORE	WINNING GOAL	AT CALGARY	SCORE	WINNING GOAL
29 Jan '20 **	CGY 4 @ EDM 3	Sean Monahan	01 Feb '20	EDM 8 @ CGY 3	Connor McDavid
27 Dec '19	CGY 5 @ EDM 1	Matthew Tkachuk	11 Jan '20	EDM 3 @ CGY 4	Elias Lindholm

OILERS	GP	G	A	Р	+/-	PIM	PP	SH	FLAMES	GP	G	A	Р	+/-	PIM	PP	SH
Leon Draisaitl	4	0	7	7	2	2	0	0	Elias Lindholm	4	5	1	6	7	2	1	0
Connor McDavid	4	4	1	5	-2	0	1	0	Andrew Mangiapane	4	3	3	6	6	0	0	0
Kailer Yamamoto	3	2	3	5	4	2	0	0	Johnny Gaudreau	4	1	3	4	-2	0	0	0
Ryan Nugent-Hopkins	4	3	1	4	1	7	0	0	Mark Giordano	4	0	4	4	8	2	0	0
Alex Chiasson	4	1	1	2	0	12	1	0	Matthew Tkachuk	4	2	1	3	7	22	0	0
Gaetan Haas	3	1	1	2	0	0	0	0	Sean Monahan	4	1	1	2	-2	7	0	0
Ethan Bear	4	0	2	2	-2	5	0	0	TJ Brodie	4	0	2	2	5	0	0	0
Oscar Klefbom	4	0	2	2	1	0	0	0	Mikael Backlund	4	1	0	1	-1	0	0	1
Darnell Nurse	4	0	2	2	-2	2	0	0	Dillon Dube	3	1	0	1	-1	0	0	0
Zack Kassian	4	1	0	1	-2	19	0	0	Buddy Robinson	2	1	0	1	0	7	0	0
Sam Gagner	3	1	0	1	1	2	0	0	Rasmus Andersson	4	0	1	1	-3	10	0	0
Caleb Jones	3	1	0	1	0	0	0	0	Sam Bennett	4	0	1	1	-3	2	0	0
Matt Benning	2	1	0	1	1	0	0	0	Travis Hamonic	4	0	1	1	-1	2	0	0
Josh Archibald	4	0	1	1	-4	0	0	0	Noah Hanifin	4	0	1	1	-1	2	0	0
Riley Sheahan	4	0	1	1	0	0	0	0	Milan Lucic	4	0	1	1	-2	0	0	0
James Neal	3	0	1	1	-4	0	0	0	Derek Ryan	4	0	1	1	-2	0	0	0
Kris Russell	3	0	1	1	-2	0	0	0	Michael Frolik	1	0	1	1	1	0	0	0
Adam Larsson	4	0	0	0	1	0	0	0	Oliver Kylington	4	0	0	0	-4	2	0	0
Juihar Khaira	3	0	0	0	-2	5	0	0	Tobias Rieder	4	0	0	0	-2	0	0	0
Joakim Nygard	3	0	0	0	0	0	0	0	Zac Rinaldo	2	0	0	0	0	2	0	0
Patrick Russell	2	0	0	0	-1	2	0	0									

OILERS GOALTENDERS Mike Smith	<b>GP</b> 3	MIN 128	<b>W-L-0T</b> 1-0-1	<b>GA</b> 7	<b>SA</b> 53	<b>SV</b> 46	<b>GAA</b> 3.29	<b>SV</b> %
Mikko Koskinen	3	116	0-2-0	8	65	57	4.16	.877
FLAMES GOALTENDERS	GP	MIN	W-L-OT	GA	SA	SV	GAA	SV%
David Rittich	3	169	2-1-0	10	91	81	3.56	.890
Cam Talbot	2	76	1-0-0	5	53	48	3.93	.906

GOALS BY PERIOD	1	2	3	OT	TOTAL	SHOTS BY PERIOD	1	2	3	OT	TOTAL
Oilers	6	6	3	0	15	Oilers	52	51	39	2	144
Flames	6	7	0	2	15	Flames	46	42	28	2	118
POWERPLAY			PPG	ATT	PCT.	PENALTY KILLING			PK	TSH	PCT.
Oilers			2	10	20.0	Oilers			5	6	16.7
Flames			1	6	16.7	Flames			8	10	80.0





#### **CAROLINA HURRICANES**

PNC Arena 1400 Edwards Mill Road Raleigh, NC 27607

0: 919-467-7825, F: 919-462-0123 Website: www.nhl.com/hurricanes PR Website: www.canespr.com

Twitter: @CanesNHL PR Twitter: @CanesPR Arena

Capacity: 18,680

#### **EDMONTON OILERS VS CAROLINA HURRICANES**

YEARLY RECO	RD 19	979-8	0 TO	2019	<b>1-20</b>						AT	EDMON	NTON				A.	T CAR	OLINA	4	
SEASON	GP	W	L	Т	OTL	GF	GA	PTS	PCT.	W	Ĺ		OTL	GF	GA	W	L		OTL	GF	GA
1979-80	4	ï	2	i	0	8	13	3	0.375	ï	ō	i	0	6	3	0	2	Ö	0	2	10
1980-81	4	2	1	1	0	23	18	5	0.625	1	0	1	0	12	10	1	1	0	0	11	8
1981-82	3	2	Ō	1	Ō	16	10	5	0.833	2	Ō	Ō	0	12	6	Ō	0	1	Ō	4	4
1982-83	3	2	0	1	0	17	10	5	0.833	1	Ō	Ö	0	4	2	1	0	Ī	0	13	8
1983-84	3	2	1	0	0	10	17	4	0.667	2	0	0	0	10	6	0	1	0	0	0	11
1984-85	3	2	1	0	0	17	13	4	0.667	1	0	0	0	6	3	1	1	0	0	11	10
1985-86	3	3	0	0	0	16	9	6	1.000	2	0	0	0	12	8	1	0	0	0	4	1
1986-87	3	2	1	0	0	11	10	4	0.667	1	0	0	0	4	1	1	1	0	0	7	9
1987-88	3	2	1	0	0	13	7	4	0.667	1	1	0	0	8	6	1	0	0	0	5	1
1988-89	3	2	1	0	0	14	13	4	0.667	1	0	0	0	7	4	1	1	0	0	7	9
1989-90	3	0	1	2	0	9	11	2	0.333	0	1	1	0	5	7	0	0	1	0	4	4
1990-91	3	2	1	0	0	9	10	4	0.667	1	0	0	0	4	3	1	1	0	0	5	7
1991-92	3	3	0	0	0	10	3	6	1.000	2	0	0	0	7	2	1	0	0	0	3	1
1992-93	2	1	1	0	0	6	8	2	0.500	1	0	0	0	3	1	0	1	0	0	3	7
1993-94	2	0	1	1	0	6	9	1	0.250	0	1	0	0	2	5	0	0	1	0	4	4
1994-95										NOT PL	_AY										
1995-96	2	0	1	1	0	5	9	1	0.250	0	1	0	0	1	5	0	0	1	0	4	4
1996-97	2	2	0	0	0	6	3	4	1.000	1	0	0	0	2	1	1	0	0	0	4	2
1997-98	2	0	2	0	0	5	10	0	0.000	0	1	0	0	4	6	0	1	0	0	1	4
1998-99	2	0	1	1	0	2	5	1	0.250	0	0	1	0	2	2	0	1	0	0	0	3
1999-00	2	0	0	2	0	5	5	2	0.500	0	0	1	0	3	3	0	0	1	0	2	2
2000-01	1	1	0	0	0	3	2	2	1.000	0	0	0	0	0	0	1	0	0	0	3	2
2001-02	2	0	1	1	0	2	5	1	0.250	0	1	0	0	1	4	0	0	1	0	1	1
2002-03	1	1	0	0	0	4	1	2	1.000	1	0	0	0	4	1	0	0	0	0	0	0
2003-04	1	0	1	0	0	2	3	0	0.000	0	1	0	0	2	3	0	0	0	0	0	0
2004-05	0	0	0	0	0	0	0	0	n/a	0	0	0	0	0	0	0	0	0	0	0	0
2005-06	0	0	0	0	0	0	0	0	n/a	0	0	0	0	0	0	0	0	0	0	0	0
2006-07	1	1	0	0	0	3	1	2	1.000	1	0	0	0	3	1	0	0	0	0	0	0
2007-08	1	0	1	0	0	2	7	0	0.000	0	0	0	0	0	0	0	1	0	0	2	7
2008-09	1	1_	0	0	0	3	1	2	1.000	0	0	0	0	0	0	1	0	0	0	3	1_
2009-10	1	1	0	0	0	4	2	2	1.000	1	0	0	0	4	2	0	0	0	0	0	0
2010-11	1	0	1	0	0	1	7	0	0.000	0	0	0	0	0	0	0	_1_	0	0	1	7
2011-12	1	0	1	0	0	3	5	0	0.000	0	1	0	0	3	5	0	0	0	0	0	0
2012-13										NOT PI											
2013-14	2	2	0	0	0	. 7	5	4	1.000	1	0	0	0	5	4	1	0	0	0	2	1_
2014-15	2	1_	1	0	0	10	10	2	0.500	1	0	0	0	6	3	0	1_	0	0	4	7
2015-16	2	1	1	0	0	2	4	2	0.500	1_	0	0	0	1	0	0	1	0	0	1	4
2016-17	2	1_	1	0	0	4	4	2	0.500	1	0	0	0	3	2	0	1	0	0	1_	2
2017-18	2	1	1	0	0	10	8	2	0.500	0	1	0	0	3	5	1	0	0	0	7	3
2018-19	2	0	2	0	0	5_	10	0	0.000	0	1	0	0	4	/	0	1	0	0	1	3
2019-20	2	1	1	0	0	7	9	2	0.500	0	1	0	0	3	6	1	0	0	0	4	3
1979-2020	80	40	28	12	0	280	277	92	0.575	25	11_	5	0	156	127	15	17	7	0	124	150
CAR 1997-2020	31	12	15	4	0	84	104	28	0.452		7	2	0	51	54	5	8	2	0	33	50
HAR 1979-1997	49	28	13	8	0	196	173	64	0.653	18	4	3	0	105	73	10	9	5	0	91	100

<sup>\*</sup> Franchise located in Hartford from 1979-80 to 1996-97. Moved to Carolina for 1997-98 season



## **EDMONTON OILERS VS CAROLINA HURRICANES**

2019-20 RESULTS	& STATI	STICS												* 0v	ertime	** Sho	ootou
AT EDMONTON 10 Dec '19	CAR 6	SCOI @ EDN				NING ( n Marti		<b>AT CAROL</b> 16 Feb '20		EDM 4	SCO @ CAR					IING ( Archi	
OILERS	GP	G	Α	P +	/- PIM	PP	SH	HURRICAN	NES	GP	G	Α	Р	+/-	PIM	PP	SH
Leon Draisaitl	2	1	3	4	-2 0	0	0	Sebastian	Aho	2	4	1	5	0	0	1	0
Connor McDavid	1	0	3	3	2 0	0	0	Andrei Sve	echnikov	2	0	3	3	2	2	0	0
Josh Archibald	2	2	0	2	0 2	0	0	Teuvo Tera	avainen	2	0	3	3	2	2	0	0
Zack Kassian	1	2	0	2	2 14	0	0	Nino Nied	erreiter	2	1	1	2	0	4	1	0
Ryan Nugent-Hopkins	s 2	1	0	1 -	-5 2	1	0	Dougie Ha	milton	1	1	1	2	1	2	0	0
Kailer Yamamoto	1	1	0	1 -	-3 0	1	0	Jaccob Sla	avin	2	0	2	2	0	2	0	0
Caleb Jones	2	0	1	1	0 0	0	0	Rvan Dzin	gel	2	1	0	1	0	0	1	0
Jujhar Khaira	2	0	1	1	-2 2	0	0	Trevor van	Riemsdyk	2	1	0	1	0	0	0	0
Oscar Klefbom	2	0	1	1	-5 0	0	0	Jordan Ma		1	1	0	1	1	0	0	0
Darnell Nurse	2	0	1	1	4 2	0	0	Warren Fo	egele	2	0	1	1	-1	0	0	0
Tyler Benson	1	0	1	1	2 0		0	Jake Gard		2	0	1	1	0	0	0	0
Joakim Nygard	1	0	1	1	2 0	0	0	Jordan Sta		2	0	1	1	0	0	0	0
Ethan Bear	2	0	0	0	2 0	0	0	Lucas Wal		2	0	1	1	0	0	0	0
Markus Granlund	2	0	0	0	0 0	0	0	Joel Edmu		2	0	0	0	2	0	0	0
Gaetan Haas	2	0	0		-1 0	0	0	Brock McC		2	0	0	0	1	0	0	0
Adam Larsson	2	0	0		-3 2	0	0	Martin Ne		2	0	0	0	-1	0	0	0
Patrick Russell	2	0	0	0	0 0	0	0	Brett Peso		2	0	0	0	0	0	0	Ö
Riley Sheahan	2	0	0	0	1 0	0	0	Haydn Fle		1	0	0	0	0	0	0	0
Matt Benning	1	0	0	0	0 0	0	0	Julien Gau		1	0	0	0	0	2	0	0
Colby Cave	1	0	0	0	0 2	0	0	Erik Haula		1	0	0	0	0	4	0	Ö
Alex Chiasson	1	0	0	0	0 0	0	0	Justin Will		1	0	0	0	0	0	0	0
James Neal	1	0	0		-1 0	0	0	3400111 11111	iiuiiio	-	•	•	•	·	Ū	•	
Kris Russell	1	0	0	0	0 0	0	0										
OILERS GOALTENDER	ıs	GP		MIN		W-	L-OT	GA	SA		SV			GAA		9	SV%
Mike Smith		1		63			-0-0	3	31		28			2.84			.903
Mikko Koskinen		1		60			-1-0	6	32		26			5.00			.812
HURRICANES GOALTE	ENDERS	GP		MIN		W_	L-OT	GA	SA		SV			GAA			SV%
James Reimer		2		122			-0-1	7	60		53			3.43			.883
GOALS BY PERIOD	1		2	3	OT		TOTAL	SHOTS BY	PERIOD	1		2		3	OT	TO	OTAL
Oilers	1		3	2	1		7	Oilers		21	24	1	1	4	1		60
Hurricanes	4		1	4	0		9	Hurricanes	3	21	2	1	1	6	5		63
POWERPLAY				PPG	ATT		PCT.	PENALTY K	(ILLING				PI	K	TSH		PCT.
Oilers				2	8		25.0	Oilers					1	4	7		57.1
				3	7		42.9	Hurricanes						ŝ	8		75.0





#### CHICAGO BLACKHAWKS

United Center 1901 W. Madison St. Chicago, IL 60612

0: 312-455-7000, F: 312-455-7042 Website: www.nhl.com/blackhawks

PR Website: www.chicagoblackhawks.com/media

Twitter: @NHLBlackhawks Arena Capacity: 19,717

#### **EDMONTON OILERS VS CHICAGO BLACKHAWKS**

YEARLY REC	ORD 19	979-8	0 TO	2019	-20						ΔΤ	EDMON1	TNN				Δ	T CH	ICAGO		
SEASON	GP	W	L	Т	OTL	GF	GA	PTS	PCT.	w	ı.			GF	GA	W	L		OTL	GF	GA
1979-80	4	3	ī	Ö	0	17	12	6	0.750	2	Ō	0	0	10	6	ï	ī	Ö	0	7	6
1980-81	4	3	1	0	0	22	15	6	0.750	2	0	0	0	14	5	1	1	0	0	8	10
1981-82	3	1	1	1	0	16	11	3	0.500	1	0	0	0	8	1	0	1	1	0	8	10
1982-83	3	1	1	1	0	20	16	3	0.500	0	1	1	0	10	12	1	0	0	0	10	4
1983-84	3	2	1	Ō	0	15	12	4	0.667	1	Ō	0	0	7	4	1	1	0	0	8	8
1984-85	3	3	0	0	0	17	9	6	1.000	2	Õ	0	0	10	6	1	0	0	0	7	3
1985-86	3	3	0	0	0	20	15	6	1.000	1	0	0	0	4	3	2	0	0	0	16	12
1986-87	3	1	2	0	0	18	13	2	0.333	1	1	Ö	0	14	7	0	1	Õ	0	4	6
1987-88	3	î	2	Ö	Ö	12	14	2	0.333	î	Ō	Ö	Ö	4	3	ő	2	Ö	Ö	8	11
1988-89	3	0	2	1	0	7	13	1	0.167	0	2	0	0	5	11	0	0	1	0	2	2
1989-90	3	1	2	0	0	12	13	2	0.333	1	0	Ö	0	5	4	0	2	Ō	0	7	9
1990-91	3	î	2	Ö	Ö	8	11	2	0.333	î	1	Ö	Ö	5	6	ő	1	Ö	Ö	3	5
1991-92	3	1	2	0	0	11	10	2	0.333	1	1	0	0	9	6	0	1	0	0	2	4
1992-93	4	î	2	ĭ	Ŏ	12	19	3	0.375	0	2	Ö	Ŏ	5	13	1	Ō	1	Ö	7	6
1993-94	4	î	3	Ō	ŏ	6	11	2	0.250	Ö	2	Ŏ	Ö	2	6	î	ĭ	Ô	Ö	4	5
1994-95	4	0	4	0	0	4	21	0	0.000	0	2	0	0	2	12	Ō	2	0	0	2	9
1995-96	4	Õ	3	ĭ	Õ	8	17	ĭ	0.125	Õ	2	Ö	Õ	3	9	Õ	1	ĭ	Õ	5	8
1996-97	4	ĭ	2	ī	Ö	11	14	3	0.375	ĭ	0	ĭ	Õ	8	6	Ö	2	Ō	Õ	3	8
1997-98	4	1	0	3	0	9	8	5	0.625	0	0	2	0	2	2	1	0	1	0	7	6
1998-99	4	- Î	3	Õ	Ö	9	12	2	0.250	Õ	2	0	0	5	7	- Î	1	0	Õ	4	5
1999-00	4	2	2	Õ	Ö	13	12	4	0.500	ĭ	1	Ö	Õ	6	4	- Î	Î.	Õ	Õ	7	8
2000-01	4	2	0	2	0	11	9	6	0.750	1	0	1	0	6	5	1	0	1	0	5	4
2001-02	4	2	2	0	Ö	10	8	4	0.500	2	0	Ō	0	8	1	Ō	2	0	Õ	2	7
2002-03	4	2	1	1	Ō	11	9	5	0.625	1	1	0	0	3	4	1	0	1	0	8	5
2003-04	4	4	0	0	0	18	10	8	1.000	2	0	0	0	10	4	2	0	0	0	8	6
2004-05			-						DID	NOT PL	AY	-	-				-				
2005-06	4	2	2	0	0	13	10	4	0.500	1	1	0	0	8	4	1	1	0	0	5	6
2006-07	4	2	2	0	0	9	8	4	0.500	2	0	0	0	7	2	0	2	0	0	2	6
2007-08	4	3	1	Ō	Ö	15	11	6	0.750	2	Ō	0	0	7	3	ĺ	1	Ō	Ō	8	8
2008-09	4	1	3	0	0	8	19	2	0.250	0	2	0	0	3	12	1	1	0	0	5	7
2009-10	4	0	4	0	0	9	18	0	0.000	0	2	0	0	4	9	0	2	0	0	5	9
2010-11	4	2	2	0	Ō	10	14	4	0.500	0	2	0	0	1	9	2	0	0	Ō	9	5
2011-12	4	3	1	0	0	24	15	6	0.750	2	0	0	0	17	6	1	1	0	0	7	9
2012-13	3	1	1	0	1	9	12	3	0.500	0	1	0	0	1	4	1	0	0	1	8	8
2013-14	3	Ō	3	0	Ō	8	15	0	0.000	0	1	0	0	Ī	5	0	2	0	Ō	7	10
2014-15	3	1	1	0	1	7	11	3	0.500	1	1	0	0	6	9	0	0	0	1	1	2
2015-16	3	0	2	0	1	5	12	1	0.167	0	0	0	1	3	4	0	2	0	0	2	8
2016-17	3	2	1	0	0	9	6	4	0.667	1	1	0	0	6	5	1	0	0	0	3	1
2017-18	3	1	1	0	1	6	9	3	0.500	0	0	0	1	3	4	1	1	0	0	3	5
2018-19	3	2	1	0	0	8	7	4	0.667	1	1	0	0	6	6	1	0	0	0	2	1
2019-20	3	1	2	0	0	9	10	2	0.333	1	0	0	0	5	3	0	2	0	0	4	7
1979-2020	141	59	66	12	4	466	491	134	0.475	33	30	5	2 2	243	232	26	36	7	2	223	259



## **EDMONTON OILERS VS CHICAGO BLACKHAWKS**

		2.01T2ITAT2 &

\* Overtime \*\* Shootout

AT EDMONTON 11 Feb '20	CHI 3	SC(		Duo		NING (		AT CHICAG 05 Mar '20		EDM 3	SCO				WINN	IING ( DeBr	
II ren zu	опі з	₩ EDI	VI D	пуа	n Nugei	ιιι-πυμ	IKIII5	14 Oct '19		EDM 1						x Nyla	
OILERS	GP	G		P +/-	PIM	PP	SH	BLACKHAV	uve	GP	G	Α.	P	+/-	PIM	PP	SH
Leon Draisaitl	<b>6P</b>	ն 1	<b>A</b> 6	7 1	PIWI O	0	9 <b>u</b>	Patrick Ka		3	2	<b>A</b> 2	4	<b>+/-</b>	PIWI 0	0	<b>S</b> II
Ryan Nugent-Hopkins	3	2	2	4 0		1	0	Brandon S		3	2	1	3	0	0	0	0
Kailer Yamamoto	2	3	0	3 1		1	0	Jonathan 1		3	2	1	3	0	2	0	1
Josh Archibald	3	1	1	2 0		0	0	Adam Bog		2	1	2	3	1	0	0	0
Zack Kassian	3	0	2	2 -1		0	0	Alex DeBri		3	2	0	2	0	0	0	(
Darnell Nurse	3	0	2	2 0		0	0	Alex Nylan		3	1	1	2	1	0	0	0
Rilev Sheahan	3	1	0	1 -1		0	0	Ryan Carp		3	0	2	2	2	2	0	0
James Neal	2	1	0	1 -1		1	0	Olli Maatta		3	0	2	2	1	0	0	0
Alex Chiasson	3	0	1	1 -3		0	0	Dylan Stro	-	2	0	2	2	2	0	0	(
Ethan Bear	3	0	0	0 -1		0	0	David Kam		3	0	1	1	-1	0	0	0
Matt Benning	3	0	0	0 -1		0	0	David Kali Duncan Ke		3	0	1	1	-1	0	0	0
Jujhar Khaira	3	0	0	0 -2		0	0	Duncan Ke Dominik K		3	0	1	1	-2	4	0	0
Caleb Jones	2	0	0	0 -1		0	0	Connor Mu		3	0	1	1	- <u>-</u> 2	0	0	(
Oscar Klefbom	2	0	0	0 -2		0	0	Kirby Dach		2	0	1	1	4	0	0	(
Adam Larsson	2	0	0	0 -2		0	0	Drake Cag		3	0	0	0	1	0	0	0
Connor McDavid	2	0	0	0 -4		0	0			2	0	0	0	1	0	0	(
		0	0	0 -4		0	0	Erik Gusta		2	0	0	0	-1	0	0	(
Kris Russell	2	0	0	0 0		0	0	Matthew H		2	0	0	0	-1	0	0	
Andreas Athanasiou		0	0	0 0		0	0	Slater Koe		2				1	2	0	0
Colby Cave	1							Zack Smit			0	0	0				0
Tyler Ennis	1	0	0	0 -2		0	0	Lucas Car		1	0	0	0	-1 2	2	0	0
Sam Gagner		0	0	0 -1			0	Calvin de Brent Seal			0	0	0	0			
Markus Granlund	1	0	0	0 -1		0	0	Andrew Sh		1	0	0	0	1	0	0	0
Gaetan Haas Tomas Jurco	1	0	0	0 -1		0	0	Allufew Sil	iaw	1	U	U	U	1	2	U	U
	1	0	0	0 0		0	0										
Joakim Nygard Joel Persson	1	0	0	0 0		0	0										
Patrick Russell	1	0	0	0 0		0	0										
OU FDC COALTENDEDC		CD.		МІМ		wı	ОТ	0.4	CA		CV			CAA			CVO/
OILERS GOALTENDERS		GP		MIN			L-OT	GA	SA		SV			GAA		•	SV%
Mike Smith Mikko Koskinen		3		152 25			-2-0 -0-0	9	96 10		87 10			3.56 0.00		1	.906
								-	-								
BLACKHAWKS GOALTEN	NUERS	GP		MIN			L-OT	GA	SA		SV			GAA			SV%
Corey Crawford		2		120		2-	-0-0	4	52		48			2.01			.923
Robin Lehner		1		58		0-	-1-0	4	30		26			4.15			.867
GOALS BY PERIOD	1		2	3	ОТ	1	TOTAL	SHOTS BY I	PERION	1		2		3	ОТ	TI	OTAL
Oilers	2		3	4	0		9	Oilers		33	2		2	27	0		83
Blackhawks	3		5	2	0		10	Oilers Blackhawks		33	4:			2	0		107
POWERPLAY				PPG	ATT		PCT.	PENALTY K	ILLING				P	K	TSH		PCT.
Oilers				3	7		42.9	Oilers						8	8		00.0
									c								57.1
Blackhawks				0	8		0.0	Blackhawk	S					4	7		57





#### **COLORADO AVALANCHE**

Pepsi Center 1000 Chopper Circle Denver, CO 80204

0: 303-405-1100, F: 303-893-0614 Website: www.nhl.com/avalanche

PR Website: www.coloradoavalanche.com/pressbox

Twitter: @Avalanche PR Twitter: @AvsPR Arena Capacity: 17,809

#### **EDMONTON OILERS VS COLORADO AVALANCHE**

VEADLY DECORD 1979-80 TO 2019-20

SEASON	YEARLY RECO	ו עאו	9/9-8	יטו טו	2019	1-20						AT	EDMON	ITON				A	T COL	ORAD	0	
1980-8																		Ļ				
1981-92 3 1 1 2 0 0 2 3 19 2 0.333 1 0 0 0 0 11 4 4 0 2 0 0 12 15 1982-83 3 1 1 1 1 0 0 19 17 3 0.500 1 1 0 0 0 14 12 0 0 0 1 0 5 5 1983-84 3 3 3 0 0 0 0 21 10 6 1.000 1 0 0 0 8 1 1 2 0 0 0 0 13 3 9 1984-85 3 3 0 0 0 0 19 5 6 1.000 2 0 0 0 15 5 1 0 0 0 0 4 0 1988-86 3 2 1 0 0 16 11 4 0.667 1 0 0 0 8 2 1 1 0 0 0 4 1 1 0 1 1 0 4 9 1988-86 3 2 1 1 0 0 16 11 4 0.667 1 0 0 0 8 2 1 1 0 0 0 4 4 1 0 1 1 0 4 9 1988-89 3 3 0 0 0 0 14 6 6 1.000 2 0 0 0 10 5 5 1 0 0 0 0 4 4 1 1 0 1 1 0 4 9 1988-89 3 3 0 0 0 0 15 5 6 1.000 1 0 0 0 12 5 5 1 0 0 0 0 7 7 4 1989-91 3 3 0 0 0 0 15 5 6 1.000 1 0 0 0 0 12 5 5 1 0 0 0 0 7 7 4 1999-91 3 3 0 0 0 0 16 11 6 1 1 6 1.000 2 0 0 0 0 12 5 5 1 0 0 0 0 7 7 4 1999-92 3 2 0 0 0 0 14 4 4 1.000 1 0 0 0 8 2 1 1 0 0 0 0 6 2 1 1 1 0 1 0 1 1 0 1 1 0 1 1 1 0 1			2														1	1				
1982-83 3 1 1 1 0 19 17 3 0.500 1 1 0 0 0 14 12 0 0 0 1 0 0 5 5 5 1 1983-84 8 3 3 0 0 0 0 12 10 6 1.000 1 0 0 0 0 8 1 2 0 0 0 13 99 1984-85 3 3 3 0 0 0 0 14 6 6 1.000 2 0 0 0 0 15 5 1 0 0 0 0 4 0 1988-86 3 2 1 0 0 0 14 6 6 1.000 2 0 0 0 10 5 5 1 0 0 0 0 4 0 1988-86 3 3 2 1 0 0 0 14 6 6 1.000 2 0 0 0 10 5 5 1 0 0 0 0 4 1 1987-88 3 3 1 1 1 0 8 10 3 0.500 1 0 0 0 0 4 1 0 0 10 5 1 0 0 0 4 1 1987-88 3 3 1 0 0 0 19 9 6 1.000 2 0 0 0 10 5 1 0 0 0 4 1 1 0 1 1 0 0 4 9 1988-89 3 3 0 0 0 0 15 5 5 6 1.000 2 0 0 0 12 5 1 0 0 0 0 7 4 4 1989-90 3 3 3 0 0 0 0 15 5 5 6 1.000 2 0 0 0 0 12 5 1 0 0 0 0 7 4 4 1989-90 3 3 3 0 0 0 0 16 11 6 1.000 2 0 0 0 0 5 1 2 5 1 0 0 0 0 7 6 1991-92 2 2 2 0 0 0 0 14 4 4 4 1.000 1 0 0 0 8 2 1 1 0 0 0 0 7 6 1991-93 2 2 2 0 0 0 0 11 7 4 4 1.000 1 0 0 0 8 2 1 1 0 0 0 0 7 6 1991-93 2 2 2 0 0 0 0 11 7 4 4 1.000 1 1 0 0 0 8 2 1 1 0 0 0 0 7 6 1991-93 2 2 0 0 0 0 11 7 4 1.000 1 0 0 0 8 2 1 1 0 0 0 0 7 6 1991-93 2 2 0 0 0 0 1 1 7 4 1.000 1 0 0 0 0 8 2 1 1 0 0 0 0 6 6 2 1 1 0 0 0 0 6 6 2 1 1 0 0 0 0 0 1 1 1 1 0 0 1 1 1 1 0 0 1 1 1 0 0 1 1 1 1 0 0 1 1 1 1 0 0 1 1 1 1 0 1			1		_						0		-	-			1	1		_		
1983-84 3 3 0 0 0 0 21 10 6 1.000 1 0 0 0 8 1 2 2 0 0 0 0 13 9 1984-85 3 3 0 0 0 0 19 5 6 1.000 2 0 0 0 15 5 1 0 0 0 0 4 0 1985-86 3 2 1 1 0 0 0 16 11 4 6 6 1.000 2 0 0 0 10 5 5 1 0 0 0 0 4 1 1985-86 3 3 2 1 1 1 0 0 0 16 11 4 6 6 1.000 2 0 0 0 10 5 5 1 0 0 0 0 4 1 1985-86 3 3 2 1 1 1 0 0 0 16 11 4 6 6 1.000 2 0 0 0 10 5 5 1 0 0 0 0 4 1 1985-86 3 3 3 0 0 0 0 14 6 6 1.000 2 0 0 0 10 5 5 1 0 0 0 0 4 1 1987-88 3 1 1 1 0 0 1 1 0 8 10 3 0.500 1 0 0 0 0 12 5 1 0 0 0 0 7 4 1988-89 3 3 0 0 0 0 15 5 6 1.000 1 0 0 0 0 12 5 1 0 0 0 0 7 4 1998-99 3 3 0 0 0 0 15 5 6 1.000 1 0 0 0 0 5 1 2 0 0 0 10 7 6 1991-92 2 2 0 0 0 0 15 5 6 1.000 1 0 0 0 0 8 2 1 0 0 0 0 7 6 1991-92 3 2 0 0 0 0 16 11 6 1.000 2 0 0 0 0 9 5 1 0 0 0 0 7 6 1991-92 3 2 0 0 0 0 14 4 4 1 100 1 1 0 0 0 8 2 1 10 0 0 0 6 2 1992-93 2 0 0 0 0 0 14 4 4 1 100 1 1 0 0 0 6 2 1 1993-94 5 0 0 0 0 0 0 1 1 7 7 4 1.000 1 1 0 0 0 0 6 4 1 1 0 0 0 0 5 3 1 1994-95 6 5 1 3 1 0 15 25 3 0.300 0 1 1 0 0 0 0 6 4 1 1 0 0 0 0 5 3 1 1994-95 6 5 1 3 1 0 15 25 3 0.300 0 1 1 0 0 0 0 6 4 1 1 0 0 0 0 5 3 1 1998-96 5 1 1 3 1 0 15 25 3 0.300 0 1 1 0 0 0 0 6 4 1 1 0 0 0 0 5 3 1 1998-96 5 1 1 3 1 0 15 25 3 0.300 0 1 1 0 0 0 0 6 4 1 1 0 0 0 0 5 3 1 1998-96 5 1 1 3 1 0 15 25 3 0.300 0 1 1 0 0 0 0 6 4 1 1 0 0 0 0 5 3 1 1998-96 6 5 1 3 1 0 15 25 3 0.300 0 1 1 0 0 0 0 6 4 1 1 0 0 0 0 0 0 0 0 0 0 0 0 0 0 0 0 0			1	2	0						1	0							0			
1984-85 3 3 0 0 0 19 5 6 1,000 2 0 0 0 15 5 1 0 0 0 4 0 1985-86 3 2 1 1 0 0 0 14 0 667 1 0 0 0 8 2 1 1 1 0 0 0 8 9 1986-87 3 3 3 0 0 0 14 6 6 1,000 2 0 0 0 0 10 5 1 0 0 0 4 1 1 1987-88 3 1 1 1 0 8 10 3 0.500 1 0 0 0 4 1 1 0 1 1 0 4 9 1988-89 3 3 0 0 0 15 5 5 6 1,000 2 0 0 0 12 5 1 0 0 0 7 4 1989-90 3 3 0 0 0 15 5 5 6 1,000 1 0 0 0 5 1 2 5 1 0 0 0 0 7 4 1989-90 3 3 0 0 0 15 5 5 6 1,000 1 0 0 0 5 5 1 2 0 0 0 10 4 1989-90 3 3 0 0 0 15 5 5 6 1,000 1 0 0 0 0 5 1 2 5 1 0 0 0 0 10 4 1989-91 3 3 0 0 0 0 16 11 6 1,000 2 0 0 0 0 5 1 2 5 1 0 0 0 0 10 4 1989-92 2 2 2 0 0 0 14 4 4 4 1,000 1 0 0 0 5 5 1 2 0 0 0 0 10 4 1990-91 2 2 2 2 0 0 0 0 14 4 4 4 1,000 1 0 0 0 8 8 2 1 0 0 0 0 6 2 1992-93 2 2 0 2 0 0 0 5 9 9 0 0,000 0 1 0 0 0 2 3 0 1 1 0 0 0 6 6 2 1992-93 4 2 2 2 0 0 0 0 11 7 4 4 1,000 1 0 0 0 6 4 1 1 0 0 0 0 5 3 1994-95 0 0 0 0 0 0 0 0 0 0 0 0 0 0 0 0 0 0 0				1	1						1	1				12			1	- 0		
1985-86 3 2 1 0 0 0 14 6 6 1.000 2 0 0 0 10 5 1 0 0 0 4 4 1 0 0 0 4 4 1 990-91 3 3 0 0 0 0 14 6 16 11 4 0 1000 2 0 0 0 0 12 5 1 0 0 0 0 4 4 1 990-91 3 3 0 0 0 0 15 5 6 1.000 1 0 0 0 0 5 1 2 0 0 0 10 4 1 999-96 1 10 0 0 0 12 5 1 0 0 0 0 10 4 1 1 1 0 4 1 1 1 1 1 1 1					_						I	-	-	-		Ī	2		-			
1986-87 3 3 3 0 0 0 14 4 6 6 1000 2 0 0 0 10 5 1 0 0 0 4 1 1987-88 3 1 1 1 1 0 8 10 3 0.500 1 0 0 0 4 1 1 0 1 1 0 4 9 1988-89 3 3 3 0 0 0 15 5 6 1.000 2 0 0 0 0 12 5 1 0 0 0 0 4 1 1989-90 3 3 0 0 0 15 5 6 1.000 1 0 0 0 5 1 2 0 0 0 10 4 1989-90 3 3 0 0 0 15 5 6 1.000 1 0 0 0 5 1 2 0 0 0 10 4 1990-91 3 3 0 0 0 16 11 6 1.000 2 0 0 0 0 5 1 2 0 0 0 10 4 1990-91 3 3 0 0 0 16 11 6 1.000 2 0 0 0 0 5 1 2 0 0 0 10 4 1990-92 2 2 2 0 0 0 14 4 4 1.000 1 0 0 0 8 2 1 0 0 0 0 6 2 1991-92 2 2 2 0 0 0 11 7 4 4 1.000 1 0 0 0 8 2 1 0 0 0 0 6 2 1992-93 2 0 0 2 0 0 5 9 0 0.000 0 1 0 0 0 2 3 0 1 0 0 0 6 2 1993-94 2 2 2 0 0 0 11 7 4 4 1.000 1 0 0 0 6 4 4 1 0 0 0 0 5 3 1994-95 0 0 0 0 0 0 0 0 0 0 0 0 0 0 0 0 0 0 0				0							2						<u> </u>	0				
1987-88 3 1 1 1 0 8 10 3 0.500 1 0 0 0 4 1 0 1 1 0 4 9 1988-89 3 3 3 0 0 0 19 9 6 1.000 2 0 0 0 0 12 5 1 1 0 0 0 7 4 1998-99 3 3 3 0 0 0 0 15 5 6 1.000 1 0 0 0 5 1 2 0 0 0 10 4 1999-91 3 3 3 0 0 0 0 16 11 6 11 6 1.000 2 0 0 0 0 9 5 1 0 0 0 0 7 6 1991-92 2 2 0 0 0 14 4 4 4 1.000 1 0 0 0 8 2 1 0 0 0 0 7 6 6 1991-92 2 2 0 0 0 0 14 4 4 4 1.000 1 0 0 0 8 2 1 0 0 0 0 3 6 6 1993-94 2 2 0 0 0 0 11 7 4 1.000 1 0 0 0 0 8 2 1 0 0 0 0 3 6 6 1993-94 2 2 0 0 0 0 11 7 4 4 1.000 1 0 0 0 0 8 2 1 0 0 0 0 3 6 6 1993-94 2 2 0 0 0 0 11 7 4 4 1.000 1 0 0 0 0 6 4 1 1 0 0 0 5 3 1994-95 0 0 0 0 0 0 0 0 0 0 0 0 0 0 0 0 0 0 0				I							I						<u> </u>	Ī				
1988-89 3 3 0 0 0 19 9 6 1.000 2 0 0 0 12 5 1 0 0 0 7 4 4 1989-90 3 3 3 0 0 0 15 5 6 6 1.000 1 0 0 0 0 5 1 2 2 0 0 0 0 10 4 1990-91 3 3 3 0 0 0 16 11 6 1.000 2 0 0 0 9 5 5 1 0 0 0 0 7 6 1991-92 2 2 2 0 0 0 14 4 4 4 1.000 1 0 0 0 8 2 1 0 0 0 0 6 2 1 0 0 0 3 6 1993-94 2 2 0 0 0 0 11 7 4 4 1.000 1 0 0 0 0 8 2 1 1 0 0 0 0 6 2 3 1 1 0 15 5 5 3 0 3 8 0 0 1 1 1 0 0 0 0 0 6 4 1 1 0 0 0 0 5 3 3 1994-95 0 0 0 0 0 0 0 0 0 0 0 0 0 0 0 0 0 0 0				0	0						2					5	I		0			
1889-90 3 3 0 0 0 0 15 5 6 1.000 1 0 0 0 5 1 2 0 0 0 0 10 4 1990-91 3 3 0 0 0 0 16 11 6 1.000 2 0 0 0 0 9 5 1 0 0 0 0 0 7 6 1991-92 2 2 0 0 0 0 14 4 4 4 1.000 1 0 0 0 0 8 2 1 0 0 0 0 0 6 2 1992-93 2 0 2 0 0 0 5 9 0 0.000 0 1 0 0 0 2 3 0 1 0 0 0 0 3 6 1993-94 2 2 2 0 0 0 0 11 7 4 1.000 1 0 0 0 0 6 4 1 0 0 0 0 5 3 1994-95 0 0 0 0 0 0 1 1 7 4 1.000 1 0 0 0 0 0 0 0 0 0 0 0 0 0 0 0 0		3		Ţ	Ţ						Ī					Ī	0		Ţ		4	
1990-91   3   3   0   0   0   16   11   6   1,000   2   0   0   0   9   5   1   0   0   0   0   7   6   1991-92   2   2   2   0   0   0   14   4   4   1,000   1   0   0   0   8   2   1   0   0   0   0   6   2   1992-93   2   0   2   0   0   5   9   0   0,000   0   1   0   0   0   2   3   0   1   0   0   3   6   6   1993-94   2   2   0   0   0   11   7   4   1,000   1   0   0   0   6   4   1   0   0   0   0   5   3   3   3   94   95   0   0   0   0   0   0   0   0   0		3									2					5	Ī				/_	
1991-92					_						1	-		-		I_	2			_		
1993-94 2 2 0 0 0 10 5 9 0 0.0000 0 1 0 0 0 2 3 0 1 1 0 0 3 6 1993-94 2 2 0 0 0 0 11 7 4 1.0000 1 0 0 0 6 4 1 0 0 0 0 5 3 1994-95 0 0 0 0 0 0 0 0 0 0 0 0 0 0 0 0 0 0 0											2						1					
1993-94											1						1	0				2
$\begin{array}{c ccccccccccccccccccccccccccccccccccc$								9			0			-			0	_1_			3_	
1995-96								7			1						1				5_	
$\begin{array}{c ccccccccccccccccccccccccccccccccccc$			0		0							0	0				0					
1997-98 6 1 5 0 0 11 24 2 0.167 0 3 0 0 3 14 1 2 0 0 0 8 10 1998-99 6 3 3 0 0 20 20 6 0.500 2 1 0 0 10 6 1 2 0 0 0 10 14 1999-00 6 2 3 1 0 14 14 4 5 0.417 1 2 0 0 7 8 1 1 1 0 7 6 2000-01 5 1 3 1 0 12 14 3 0.300 1 0 1 0 5 2 0 3 0 0 7 12 2010-02 5 2 2 1 0 13 12 5 0.500 1 1 1 0 0 9 9 1 1 0 0 4 3 2002-03 5 2 2 1 0 11 12 5 0.500 2 0 0 0 5 3 0 2 1 0 6 9 2003-04 6 2 3 0 1 16 20 5 0.417 1 1 0 1 9 10 1 2 0 0 7 7 10 2004-05			1		1				3			1	1	-			1		-	_		
1998-99 6 3 3 3 0 0 20 20 6 0.500 2 1 0 0 10 6 1 2 0 0 10 14 1999-00 6 2 3 1 0 14 14 5 0.417 1 2 0 0 7 8 1 1 1 1 0 7 6 6 2000-01 5 1 3 1 0 14 14 5 0.417 1 2 0 0 0 7 8 1 1 1 1 0 7 6 6 2000-01 5 1 3 1 0 12 14 3 0.300 1 0 1 0 1 0 5 2 0 3 0 0 7 12 2001-02 5 2 2 1 0 13 12 5 0.500 1 1 1 1 0 9 9 9 1 1 0 0 4 3 2002-03 5 2 2 1 0 11 12 5 0.500 2 0 0 0 5 3 0 2 1 0 6 9 2003-04 6 2 3 0 1 16 20 5 0.417 1 1 0 1 9 10 1 2 0 0 7 10 2004-05		5	0		1				1				11				0					
$\begin{array}{c ccccccccccccccccccccccccccccccccccc$		6	1									3					1					
$\begin{array}{c ccccccccccccccccccccccccccccccccccc$		6			0	0					2	1		0	10		1	2	0	0	10	
$\begin{array}{c ccccccccccccccccccccccccccccccccccc$		6	2		1	0					1	2	0	0	7		1	1	1	0	7	
$\begin{array}{c ccccccccccccccccccccccccccccccccccc$		5	1	3	1	0			3		1	0	1	0	5	2	0	3	0	0	7	
2003-04 6 2 3 0 1 16 20 5 0.417 1 1 0 1 9 10 1 2 0 0 7 10 2004-05	2001-02	5	2	2	1	0			5		1	1	1	0	9	9	1	1	0	0	4	3
2004-05	2002-03	5	2	2	1	0	11	12	5	0.500	2	0	0	0	5	3	0	2	1	0	6	
$\begin{array}{cccccccccccccccccccccccccccccccccccc$	2003-04	6	2	3	0	1	16	20	5		1	1	0	1	9	10	1	2	0	0	7	10
$\begin{array}{cccccccccccccccccccccccccccccccccccc$	2004-05									DID	NOT PI	LAY										
2007-08         8         2         4         0         2         24         32         6         0.375         2         2         0         0         14         14         0         2         0         2         10         18           2008-09         6         3         1         0         2         19         15         8         0.667         1         0         0         2         7         8         2         1         0         0         12         7           2010-11         6         3         0         0         3         21         15         9         0.750         1         0         0         2         8         9         2         0         0         1         13         6           2011-12         6         3         2         0         1         15         5         7         0.583         2         1         0         0         8         6         1         1         0         1         7         9           2012-13         5         4         1         0         0         19         9         8         0.800         2         0<	2005-06	8	4	4	0	0	25	30	8	0.500	2	2	0	0	11		2	2	0	0	14	15
$\begin{array}{cccccccccccccccccccccccccccccccccccc$	2006-07	8	4	4	0	0	24	32	8	0.500	1	3	0	0	14	22	3	1	0	0	10	10
$\begin{array}{cccccccccccccccccccccccccccccccccccc$	2007-08	8	2	4	0	2	24	32	6	0.375	2	2	0	0	14	14	0	2	0	2	10	18
$\begin{array}{cccccccccccccccccccccccccccccccccccc$	2008-09	6	3	1	0	2	19	15	8	0.667	1	0	0	2	7	8	2	1	0	0	12	7
$\begin{array}{cccccccccccccccccccccccccccccccccccc$	2009-10	6	3	3	0	0	16	23	6	0.500	2	1	0	0	11	11	1	2	0	0	5	12
$\begin{array}{cccccccccccccccccccccccccccccccccccc$	2010-11	6	3	0	0	3	21	15	9	0.750	1	0	0	2	8	9	2	0	0	1	13	6
2013-14 3 1 2 0 0 11 10 2 0.333 1 1 0 0 0 9 6 0 1 0 0 2 4 2014-15 3 2 0 0 0 1 9 6 5 0.833 1 0 0 0 0 4 3 1 0 0 1 5 3 2015-16 3 0 3 0 0 5 11 0 0.000 0 2 0 0 4 6 0 1 0 0 1 5 3 2015-16 3 3 0 0 0 17 8 6 1.000 1 0 0 0 4 1 2 0 0 0 0 13 7 2017-18 3 2 0 0 1 10 8 5 0.833 1 0 0 0 0 4 1 2 0 0 0 13 7 2017-18 3 2 0 0 0 1 10 8 5 0.833 1 0 0 0 0 4 2 1 0 0 1 6 6 2018-19 3 1 2 0 0 9 14 2 0.333 0 1 0 0 0 1 4 1 1 0 0 8 10 2019-20 2 1 1 1 0 0 7 6 2 0.500 1 0 0 1 4 1 1 1 0 0 8 10 2019-20 1 166 80 67 8 11 586 550 179 0.539 43 29 4 6 303 255 37 38 4 5 283 295 1 1995-2020 122 50 55 6 11 354 396 117 0.480 26 24 4 6 178 189 24 31 2 5 176 207	2011-12	6	3	2	0	1	15	15	7	0.583	2	1	0	0	8	6	1	1	0	1	7	9
$\begin{array}{cccccccccccccccccccccccccccccccccccc$	2012-13	5	4	1	0	0	19	9	8	0.800	2	0	0	0	10	5	2	1	0	0	9	4
$\begin{array}{cccccccccccccccccccccccccccccccccccc$		3	1	2	0	0	11	10	2	0.333	1	1	0	0	9	6	0	1	0	0	2	4
$\begin{array}{cccccccccccccccccccccccccccccccccccc$	2014-15	3	2	0	0	1	9	6	5	0.833	1	0	0	0	4	3	1	0	0	1	5	
$\begin{array}{cccccccccccccccccccccccccccccccccccc$		3		3	0	0					0	2	0	0	4		0	1	0	0	1	
$\begin{array}{cccccccccccccccccccccccccccccccccccc$		3									1					Ĩ		Ō			13	
$\begin{array}{cccccccccccccccccccccccccccccccccccc$		3				1					ī	-				2	1			1		
$\begin{array}{cccccccccccccccccccccccccccccccccccc$		3				Ō					Ô				i		ĵ			Õ		
1979-2020 166 80 67 8 11 586 550 179 0.539 43 29 4 6 303 255 37 38 4 5 283 295 col.1995-2020 122 50 55 6 11 354 396 117 0.480 26 24 4 6 178 189 24 31 2 5 176 207			_								ĭ				6		Ô				1	
col 1995-2020 122 50 55 6 11 354 396 117 0.480 26 24 4 6 178 189 24 31 2 5 176 207							586				43		-						-		283	
QUE 1979-1995 44 30 12 2 0 232 154 62 0.705 17 5 0 0 125 66 13 7 2 0 107 88	QUE 1979-1995	44	30	12	2	Ö	232	154	62	0.705	17	- 5	Ó	ŏ	125	66	13	7	2	ŏ	107	88

<sup>\*</sup> Franchise located in Quebec City from 1979-80 to 1994-95. Moved to Denver for 1995-96 season



## **EDMONTON OILERS VS COLORADO AVALANCHE**

				STICS	

\* Overtime \*\* Shootout

<b>at Edmonton</b> 14 Nov '19	COL 2	SCO EDN			1		IING G k Kas		<b>AT COLOR</b> 27 Nov '19	DO	EDM 1	SCOR @ COL	-				IING ( Matt I	
OILERS	GP	G	Α	P +	/- F	PIM	PP	SH	AVALANCH	:	GP	G	Α	Р	+/-	PIM	PP	SI
Connor McDavid	2	3	3	6	0	0	3	0	Andre Bura		2	2	0	2	1	0	0	(
Leon Draisaitl	2	0	5	5	0	2	0	0	Nazem Kad		2	1	1	2	3	4	0	i
Oscar Klefbom	2	0	3		-2	0	0	0	Nathan Ma		2	- Î	1	2	0	0	0	
Ryan Nugent-Hopkins	1	2	0	2	0	2	1	0	Joonas Dor		2	0	2	2	0	0	0	
Zack Kassian	2	1	0		-1	9	0	0	Matt Nieto		2	1	0	1	0	0	0	(
Jujhar Khaira	2	1	0		-1	0	0	0	Logan O'Co	nnor	1	1	0	1	1	0	0	
James Neal	2	0	1	1	-3	0	0	0	Ian Cole		2	0	1	1	1	2	0	
Darnell Nurse	2	0	1		-1	8	0	0	Ryan Grave	25	2	0	1	1	2	6	0	
Josh Archibald	2	0	0	0	0	4	0	0	Valeri Nich		2	0	1	1	1	0	0	
Ethan Bear	2	0	0	0	0	2	0	0	Erik Johnso		1	0	1	1	0	0	0	
Alex Chiasson	2	0	0	0	0	0	0	0	Calle Rose		1	0	1	1	0	0	0	
Gaetan Haas	2	0	0	0	-1	0	0	0	Pierre-Edo			0	0	0	0	0	0	
Caleb Jones	2	0	0	0	-3	0	0	0	J.T. Comph		2	0	0	0	3	2	0	
Patrick Russell	2	0	0		-1	0	0	0	Samuel Gir		2	0	0	0	1	0	0	
Kris Russell	2	0	0	0	0	2	0	0	Tyson Jost	u.u	2	0	0	0	1	2	0	
Riley Sheahan	2	0	0	0	1	0	0	0	Vladislav k	amenev	2	0	0	0	0	0	0	
Matt Benning	1	0	0	0	0	0	0	0	Cale Maka		2	0	0	0	1	0	0	(
Sam Gagner	1	0	0		-2	0	0	0	T.J. Tynan		2	0	0	0	-1	0	0	
Markus Granlund	1	0	0	0	-1	0	0	0	Matt Calve	rt	1	0	0	0	0	5	0	
Adam Larsson	1	0	0	0	0	15	0	0	Kevin Conr		1	0	0	0	0	0	0	(
Joakim Nygard	1	0	0	0	0	0	0	0	Nikita Zad	orov	1	0	0	0	1	2	0	(
OILERS GOALTENDERS	5	GP		MIN				OT	GA	SA		SV			GAA			SV%
Mike Smith		1		59			1-	0-0	2	33		31		2	2.02			.939
Mikko Koskinen		1		60			0-	1-0	4	50		46		4	4.00			.920
AVALANCHE GOALTENI	DERS	GP		MIN			W-L	-OT	GA	SA		SV			GAA		,	SV%
Philipp Grubauer		1		60			1-	0-0	1	20		19		1	1.00		0.	.950
Antoine Bibeau		1		31			0-	0-0	1	10		9		1	1.91		0	.900
Adam Werner		1		28				1-0	5	18		13			0.58			.722
GOALS BY PERIOD	1		2	3		ОТ	Т	OTAL	SHOTS BY F	ERIOD	1	2			3	OT	Tſ	OTAL
Oilers	5		2	0		0	•	7	Oilers		23	18			7	0		48
Avalanche	1		2	3		0		6	Avalanche		25	33		2		0		83
				PPG		ATT		PCT.	PENALTY K	LLING				PI	ĸ	TSH		PCT
POWERPLAY				I I U					ILIMALIIIN	LLINU					11			
<b>POWERPLAY</b> Oilers				4		7		57.1	Oilers	LLING				10		10		0.00





#### **COLUMBUS BLUE JACKETS**

Nationwide Arena 200 W. Nationwide Blvd. Columbus, OH 43215 0: 614-246-4625

Website: www.nhl.com/bluejackets

Twitter: @BlueJacketsNHL PR Twitter: @BlueJacketsPR Arena Capacity: 18,144

### **EDMONTON OILERS VS COLUMBUS BLUE JACKETS**

YEARLY RE	CORD	2000	-01 T	0 20	19-20	1						AT FNI	монто	N			Δ	r cni	LUMBL	ıs	
SEASON	GP	W	L	T	OTL	GF	GA	PTS	PCT.	W	L	'' ED.	OTL	"GF	GA	W	L	T	OTL	GF	GA
2000-01	4	3	1	0	0	14	11	6	0.750	2	0	0	0	8	4	1	1	0	0	6	7
2001-02	4	3	1	0	0	12	5	6	0.750	1	1	0	0	4	3	2	0	0	0	8	2
2002-03	4	3	0	1	0	18	9	7	0.875	2	0	0	0	12	5	1	0	1	0	6	4
2003-04	4	2	0	2	0	14	12	6	0.750	2	0	0	0	7	5	0	0	2	0	7	7
2004-05									DII	D NOT PL	AY.										
2005-06	4	2	0	0	2	12	8	6	0.750	1	0	0	1	6	3	1	0	0	1	6	5
2006-07	4	3	1	0	0	13	7	6	0.750	1	1	0	0	5	6	2	0	0	0	8	1
2007-08	4	3	1	0	0	11	9	6	0.750	2	0	0	0	7	4	1	1	0	0	4	5
2008-09	4	2	2	0	0	15	11	4	0.500	1	1	0	0	4	4	1	1	0	0	11	7
2009-10	4	1	2	0	1	13	16	3	0.375	1	1	0	0	8	8	0	1	0	1	5	8
2010-11	4	2	1	0	1	15	12	5	0.625	2	0	0	0	10	5	0	1	0	1	5	7
2011-12	4	3	1	0	0	17	10	6	0.750	2	0	0	0	9	3	1	1	0	0	8	7
2012 -13	3	2	0	0	1	12	9	5	0.833	1	0	0	0	6	4	1	0	0	1	6	5
2013-14	2	1	1	0	0	9	4	2	0.500	1	0	0	0	7	0	0	1	0	0	2	4
2014-15	2	0	0	0	2	7	9	2	0.500	0	0	0	1	3	4	0	0	0	1	4	5
2015-16	2	1	1	0	0	8	7	2	0.500	1	0	0	0	5	1	0	1	0	0	3	6
2016-17	2	0	2	0	0	2	6	0	0.000	0	1	0	0	1	3	0	1	0	0	1	3
2017-18	2	1	1	0	0	10	9	2	0.500	0	1	0	0	3	7	1	0	0	0	7	2
2018-19	2	2	0	0	0	8	1	4	1.000	1	0	0	0	4	1	1	0	0	0	4	0
2019-20	2	2	0	0	0	8	2	4	1.000	1	0	0	0	4	1	1	0	0	0	4	1
2000-2020	61	36	15	3	7	218	157	82	N 672	22	6	Π	2	113	71	14	9	3	5	105	86



#### **EDMONTON OILERS VS COLUMBUS BLUE JACKETS**

#### 2019-20 RESULTS & STATISTICS

\* Overtime \*\* Shootout

<b>AT EDMONTON</b> 07 Mar '20	CBJ 1	SCO @ EDN					VINNING GOAL AT COLUMBUS Caleb Jones 30 Oct '19					<b>SCO</b> I @ CB.					<b>IING I</b> n Drai	
OILERS	GP	G	A	Р	+/-	PIM	PP	SH	BLUE JACKI	TS	GP	G	A	Р	+/-	PIM	PP	SH
Leon Draisaitl	2	2	1	3	1	0	0	0	Zach Weren	ski	2	1	1	2	-1	0	1	0
Alex Chiasson	2	1	2	3	3	0	0	0	Gustav Nyg	uist	2	1	0	1	-2	0	0	0
Ryan Nugent-Hopkins	2	0	3	3	3	2	0	0	Pierre-Luc	Dubois	2	0	1	1	-3	4	0	0
Jujhar Khaira	2	1	1	2	3	2	0	0	Alex Wennb	erg	2	0	1	1	-3	0	0	0
Connor McDavid	2	1	1	2	3	0	0	0	Cam Atkins		1	0	1	1	-1	0	0	0
James Neal	2	1	1	2	2	2	1	0	Emil Bemst	rom	2	0	0	0	-2	0	0	0
Zack Kassian	2	0	2	2	2	2	0	0	Nick Folign	0	2	0	0	0	-2	0	0	0
Riley Sheahan	2	1	0	1	1	0	0	0	Vladislav G	avrikov	2	0	0	0	-5	0	0	0
Caleb Jones	1	1	0	1	1	0	0	0	Boone Jenn	er	2	0	0	0	-3	0	0	0
Kris Russell	2	0	1	1	2	0	0	0	Jakob Lilja		2	0	0	0	0	0	0	0
Josh Archibald	1	0	1	1	1	0	0	0	Riley Nash		2	0	0	0	0	0	0	0
Sam Gagner	1	0	1	1	1	0	0	0	Markus Nut	ivaara	2	0	0	0	-1	0	0	0
Ethan Bear	2	0	0	0	-1	2	0	0	David Sava	rd	2	0	0	0	-4	0	0	0
Oscar Klefbom	2	0	0	0	5	0	0	0	Josh Anders	son	1	0	0	0	0	0	0	0
Darnell Nurse	2	0	0	0	-1	2	0	0	Oliver Bjork	strand	1	0	0	0	-2	2	0	0
Andreas Athanasiou	1	0	0	0	0	0	0	0	Scott Harrin	ngton	1	0	0	0	0	0	0	0
Matt Benning	1	0	0	0	1	0	0	0	Seth Jones		1	0	0	0	-1	0	0	0
Tyler Ennis	1	0	0	0	0	0	0	0	Dean Kukar	1	1	0	0	0	0	0	0	0
Markus Granlund	1	0	0	0	0	0	0	0	Stefan Mat	teau	1	0	0	0	0	0	0	0
Gaetan Haas	1	0	0	0	0	0	0	0	Sonny Mila	10	1	0	0	0	-1	2	0	0
Adam Larsson	1	0	0	0	3	0	0	0	Andrew Pee	ke	1	0	0	0	0	0	0	0
Joel Persson	1	0	0	0	1	0	0	0	Eric Robins	on	1	0	0	0	0	0	0	0
Patrick Russell	1	0	0	0	0	0	0	0	Devin Shore	)	1	0	0	0	0	0	0	0
Kailer Yamamoto	1	0	0	0	-1	0	0	0	Kevin Stenl	und	1	0	0	0	0	2	0	0
OILERS GOALTENDERS	;	GP		М	IN		W-I	-OT	GA	SA		SV			GAA		,	SV%
Mikko Koskinen		1		f	0		1-	-0-0	1	46		45			1.00			.978
Mike Smith		1			60			0-0	1	24		23			1.00			.958
BLUE JACKETS GOALTI	ENDERS	GP		M	IN		W-I	OT	GA	SA		SV			GAA		,	SV%
Elvis Merzlikins		1		3	35		0-	0-0	0	19		19			0.00		1	.000
Joonas Korpisalo		2		8	34		0-	-2-0	7	35		28			5.00			.800
GOALS BY PERIOD	1		2	3		ОТ	1	OTAL	SHOTS BY P	FRINN	1		2		3	ОТ	TI	OTAL
Oilers	i		4	3		0		8	Oilers	05	11	18	_	1	-	0		46
Blue Jackets	0		1	0		0		1	Blue Jackets	5	15	19		1	•	0		50
POWERPLAY				PPG		ATT		PCT.	PENALTY KI	LLING				P	K	TSH		PCT.
Oilers				1		6		16.7	Oilers						5	6		83.3
				1		6		16.7	Blue Jackets						5	6		83.3





#### **DALLAS STARS**

American Airlines Center 2500 Victory Ave. Dallas, TX 75219 0: 214-222-3687 Website: www.nhl.com/stars

Twitter: @DallasStars Arena Capacity: 18,532

#### **EDMONTON OILERS VS DALLAS STARS**

YEARLY RECO	IRD 1	979-8	0 TO	2019	-20						ΔΤ	EDMO	NTNN					AT DA	1145		
SEASON	GP	W	L	Т	OTL	GF	GA	PTS	PCT.	W	î.		OTL	GF	GA	W	- 1		OTL	GF	GA
1979-80	4	ï	ī	2	0.2	12	15	4	0.500	0	ō	2	0.0	6	6	ï	ī	Ö,	0.0	6	9
1980-81	4	1	2	1	0	9	14	3	0.375	0	ĺ	1	0	3	5	1	1	0	0	6	9
1981-82	3	2	0	ī	0	18	12	5	0.833	2	Õ	Ō	Õ	16	10	Ō	Ô	ĭ	Õ	2	2
1982-83	3	2	ĭ	Ô	ŏ	22	11	4	0.667	1	ŏ	Õ	Õ	- 8	2	ĭ	Ĭ	Ô	Õ	14	9
1983-84	3	2	0	1	0	18	13	5	0.833	2	Ö	0	0	16	11	Ō	Ô	ĭ	Õ	2	2
1984-85	3	3	Ö	Ō	0	18	11	6	1.000	1	Õ	Ö	Õ	6	3	2	Õ	Õ	Õ	12	8
1985-86	3	2	ĭ	Ŏ	ŏ	13	12	4	0.667	2	Ŏ	Ŏ	Ŏ	13	8	Ō	Ĭ	Ŏ	Ŏ	0	4
1986-87	3	2	0	1	0	11	9	5	0.833	0	Õ	ĭ	Õ	2	2	2	Ô	Õ	0	9	7
1987-88	3	2	0	1	0	21	12	5	0.833	2	0	0	Ö	16	7	0	Ö	1	Ö	5	5
1988-89	3	1	Ŏ	2	ŏ	- 9	8	4	0.667	0	ŏ	ĭ	Õ	3	3	ĭ	Ŏ	1	Õ	6	5
1989-90	3	3	0	0	0	14	3	6	1.000	2	Õ	0	Õ	9	3	1	Õ	Ô	0	5	Õ
1990-91	3	0	2	1	0	3	11	1	0.167	0	0	1	0	1	1	0	2	0	0	2	10
1991-92	3	3	0	Ô	ŏ	17	11	6	1.000	1	ŏ	Ō	Õ	5	3	2	Ō	ŏ	Õ	12	8
1992-93	4	3	0	1	0	15	- 8	7	0.875	2	0	Õ	0	10	4	1	0	ĭ	0	5	4
1993-94	4	0	4	0	0	13	20	0	0.000	0	2	0	0	8	11	0	2	0	0	5	9
1994-95	4	1	2	1	ő	10	12	3	0.375	1	1	0	0	5	6	Ő	1	1	0	5	6
1995-96	4	1	3	0	0	10	18	2	0.250	0	2	0	0	5	9	1	1	0	0	5	9
1996-97	4	0	4	0	0	6	18	0	0.230	0	2	0	0	4	10	0	2	0	0	2	8
1997-98	4	1	3	0	0	8	10	2	0.250	1	1	0	0	5	3	0	2	0	0	3	7
1998-99	4	0	3	1	0	9	19	1	0.230	0	1	1	0	4	8	0	2	0	0	5	11
1999-00	4	0	3	1	0	6	9	1	0.125	0	1	- 1	0	4	- 6	0	2	0	0	2	4
2000-01	4	1	3	0	0	11	15	2	0.123	1	1	0	0	7	7	0	2	0	0	4	8
2001-02	4	1	2	1	0	8	13	3	0.230	1	1	0	0	- 7	- '	0	1	1	0	1	6
2002-03	4	1	2	0	1	8	14	3	0.375	1	0	0	1	- /	- /	0	2	0	0	1	7
2002-03	4	2	0	0	2	13	10	6	0.375	1 1	0	0	1	6	4	1	0	0	1	7	6
2003-04	4		U	U		13	10	U		NOT PL	ΛV	U	1	U	4	1	U	U	1		0
2005-06	4	1	2	0	1	10	14	3	טוט 0.375	0	AI 1	0	1	5	7	1	1	0	0		7
2006-07	4	1	2	0	1	11	12	3	0.375	0	1	0	1	7	9	1	1	U	0	5 4	3
2007-08		0	2		2	8	16	2	0.373	- 0	1	0	1 1	- /	6	0	1	0	1	6	10
	4			0						0	1			2			_ I				
2008-09 2009-10	4	2	2	0	0	14 14	11 16	4	0.500	2	0	0	0	9	3 8	0	2	0	0	5	8
	4		2	0	0			4	0.500	1						1		0	0	6	8
2010-11	4	1	3	0	0	9	11	2	0.250	1	1	0	0	6	5	0	2	0	0	3	6
2011-12 2012-13	4	0	4	0	0	4	14	0	0.000	0	2	0	0	2	6	0	2	0	0	5	8
	3	<u>I</u>		0	1	8	8	3	0.500	0	1	0	T		1	1	1	0	0		<u></u>
2013-14	3	I	2	0	0	5	10	2	0.333	0	1	0	0	0	3	1	1	0	0	5	
2014-15	3	_ I	I	0	1	11	9	3	0.500	I_	0	0	Ţ	9	6	0	Ţ	0	0	2	3
2015-16	3	1	2	0	0	6	8	2	0.333	I	0	0	0	2	1	0	2	0	0	4	/
2016-17	3	2	I	0	0	14	6	4	0.667	I_	Ţ	0	0	9	4	Ţ	0	0	0	5	2
2017-18	3	Ţ	2	0	0	9	15	2	0.333	1	0	0	0	5	4	0	2	0	Ŏ	4	- 11
2018-19	3	I	I	0	1	4	7	3	0.500	Ţ	0	0	1	3	3	0	Ţ	0	0	1	4
2019-20	3	2	0	0	1	8	7	5	0.833	0	0	0	1	4	5	2	0	0	0	4	2
1979-2020	141	52	63	15	_11	437	472	130	0.461	30	23	8	9	250	222	22	40	7	2	187	250
DAL 1993-2020	96	25	56	4	11	237	322	65	0.339	15	22	2	9	136	154	10	34	2	2	101	168
MIN 1979-1993	45	27	7	11	0	200	150	65	0.722	15	1	6	0	114	68	12	6	5	0	86	82

 $<sup>^{\</sup>star}$  \* Franchise located in Minneapolis from 1979-80 to 1992-93. Moved to Dallas for 1993-94 season.



## **EDMONTON OILERS VS DALLAS STARS**

#### 2019-20 RESULTS & STATISTICS

\* Overtime \*\* Shootout

AT EDMONTON	SCORE	WINNING GOAL	AT DALLAS	SCORE	WINNING GOAL
16 Nov '19 *	DAL 5 @ EDM 4	Jamie Benn	03 Mar '20 *	EDM 2 @ DAL 1	Alex Chiasson
			16 Dec '19	EDM 2 @ DAL 1	Leon Draisaitl

OILERS	GP	G	Α			PIM	PP	SH	STARS		GP	G	Α	P	+/-	PIM	PP	SH
Connor McDavid	3	0	6	6	-2	0	0	0	Tyler Segu	in	3	2	2	4	3	0	0	0
Leon Draisaitl	3	2	2		-4	2	1	0	Jamie Ben	n	3	1	2	3	2	2	0	0
Darnell Nurse	3	0	3	3	-2	0	0	0	Jason Dick	inson	3	1	1	2	0	0	0	0
Jujhar Khaira	3	2	0	2	2	2	0	0	Miro Heisk	anen	3	1	1	2	1	0	0	0
Ryan Nugent-Hopkins	3	1	1	2	0	2	1	0	Alexander	Radulov	3	0	2	2	2	2	0	0
Alex Chiasson	2	1	1	2	0	0	1	0	Blake Com	ieau	3	1	0	1	-1	8	0	0
Ethan Bear	3	1	0	1	0	0	1	0	John Kling	berg	2	1	0	1	1	0	1	0
Zack Kassian	3	1	0	1	-2	0	0	0	Andrew Co	gliano	3	0	1	1	1	2	0	0
Oscar Klefbom	2	0	1	1	0	2	0	0	Radek Fak		3	0	1	1	1	0	0	0
Josh Archibald	3	0	0	0	0	0	0	0	Esa Lindel		3	0	1	1	4	2	0	0
Caleb Jones	3	0	0	0	0	2	0	0	Joe Pavels		3	0	1	1	0	0	0	0
James Neal	3	0	0	0	0	0	0	0	Roman Po	lak	2	0	1	1	-2	0	0	0
Kris Russell	3	0	0	0	0	0	0	0	Denis Guri		3	0	0	0	-1	0	0	0
Riley Sheahan	3	0	0	0	2	0	0	0	Jamie Olek		3	0	0	0	0	2	0	0
Matt Benning	2	0	0	0	-1	0	0	0	Corey Perr		3	0	0	0	-1	2	0	0
Sam Gagner	2	0	0		-1	0	0	0	Andrej Sek		3	0	0	0	-1	2	0	0
Gaetan Haas	2	0	0		-1	0	0	0	Roope Hin		2	0	0	0	0	0	0	0
Adam Larsson	2	0	0	0	0	2	0	0	Mattias Ja		2	0	0	0	0	0	0	0
Andreas Athanasiou	1	0	0	0	0	4	0	0	Nick Caan		1	0	0	0	0	4	0	0
Tyler Ennis	1	0	0	0	0	0	0	0	Justin Dov		1	0	0	0	0	0	0	0
Markus Granlund	1	0	0		-1	0	0	0	Taylor Fed		1	0	0	0	0	0	0	0
Joakim Nygard	1	0	0	0	1	2	0	0	Stephen Jo	hns	1	0	0	0	0	2	0	0
Patrick Russell	1	0	0	0	1	2	0	0										
Kailer Yamamoto	1	0	0	0	0	0	0	0										
OILERS GOALTENDERS		GP		MIN			W-L	-OT	GA	SA		SV			GAA			sv%
Mikko Koskinen		3		182				0-1	7	114		107			2.31			.939
STARS GOALTENDERS		GP		MIN			W-L	-NT	GA	SA		SV			GAA		9	sv%
Anton Khudobin		2		99				-0-1	3	46		43			1.82			.935
Ben Bishop		2		81				1-0	5	43		38			3.71			.884
GOALS BY PERIOD	1		2	3		OT	T	OTAL	SHOTS BY	PERIOD	1		2		3	OT	T	DTAL
Oilers	4		3	0		1		8	Oilers		29	3			0	3		89
Stars	1		1	4		1		7	Stars		35	33	3	4	5	1		114
POWERPLAY				PPG		ATT		PCT.	PENALTY K	ILLING				P		TSH		PCT.
Oilers				4		14		28.6	Oilers					1	0	11		90.9
Stars				1		11		9.1	Stars					1	0	14		71.4





#### **DETROIT RED WINGS**

Little Caesars Arena / BELFOR Training Center 2645 Woodward Ave.

Detroit, MI 48201

Website: www.nhl.com/redwings Twitter: @DetroitRedWings PR Twitter: @DRWPR

Arena Capacity: 19,515

#### **EDMONTON OILERS VS DETROIT RED WINGS**

	OND I	J/ J-U	0 TO	2013	1-20						AT	<b>EDMO</b>	NTON				- 1	AT DE	TROIT		
SEASON	GP	W	L	T	OTL	GF	GA	PTS	PCT.	W	L	T	OTL	GF	GA	W	L	T	OTL	GF	GA
1979-80	4	1	2	1	0	15	16	3	0.375	0	1	1	0	7	9	1	1	0	0	8	7
1980-81	4	2	1	1	0	16	12	5	0.625	1	0	1	0	9	6	1	1	0	0	7	6
1981-82	3	2	0	1	0	19	11	5	0.833	1	0	0	0	8	4	1	0	1	0	11	7
1982-83	3	2	1	0	0	19	16	4	0.667	1	1	0	0	12	11	1	0	0	0	7	5
1983-84	3	3	0	0	0	22	9	6	1.000	1	0	0	0	8	3	2	0	0	0	14	6
1984-85	3	3	0	0	0	19	14	6	1.000	2	0	0	0	13	9	1	0	0	0	6	5
1985-86	3	3	0	0	0	22	7	6	1.000	1	0	0	0	12	3	2	0	0	0	10	4
1986-87	3	3	0	0	0	15	9	6	1.000	2	0	0	0	10	6	1	0	0	0	5	3
1987-88	3	1	2	0	0	11	15	2	0.333	0	1	0	0	1	4	1	1	0	0	10	11
1988-89	3	1	2	0	0	16	18	2	0.333	1	1	0	0	14	13	0	1	0	0	2	5
1989-90	3	1	2	0	0	15	15	2	0.333	0	1	0	0	4	6	1	1	0	0	11	9
1990-91	3	1	1	1	0	11	12	3	0.500	1	0	1	0	8	7	0	1	0	0	3	5
1991-92	3	0	2	1	0	7	12	1	0.167	0	1	0	0	1	4	0	1	1	0	6	8
1992-93	3	0	2	1	0	7	12	1	0.167	0	1	1	0	5	8	0	1	0	0	2	4
1993-94	4	3	1	0	0	13	12	6	0.750	2	0	0	0	8	5	1	1	0	0	5	7
1994-95	4	1	3	0	0	10	15	2	0.250	1	1	0	0	6	6	0	2	0	0	4	9
1995-96	4	0	4	0	0	7	21	0	0.000	0	2	0	0	5	8	0	2	0	0	2	13
1996-97	4	0	2	2	0	5	11	2	0.250	0	1	1	0	5	9	0	1	1	0	0	2
1997-98	4	2	2	0	0	11	15	4	0.500	1	1	0	0	5	9	1	1	0	0	6	6
1998-99	4	1	3	0	0	10	14	2	0.250	1	1	0	0	6	7	0	2	0	0	4	7
1999-00	4	1	2	1	0	8	13	3	0.375	1	0	1	0	5	4	0	2	0	0	3	9
2000-01	4	3	0	0	1	11	9	7	0.875	2	0	0	0	4	2	1	0	0	1	7	7
2001-02	4	0	2	1	1	6	11	2	0.250	0	1	1	0	2	3	0	1	0	1	4	8
2002-03	4	2	1	1	0	12	14	5	0.625	1	0	1	0	5	4	1	1	0	0	7	10
2003-04	4	0	2	2	0	7	14	2	0.250	0	0	2	0	5	5	0	2	0	0	2	9
2004-05										NOT PI	_AY										
2005-06	4	2	1	0	1	13	14	5	0.625	1	0	0	1	9	9	1	1	0	0	4	5
2006-07	4	3	1	0	0	11	10	6	0.750	2	0	0	0	7	4	1	1	0	0	4	6
2007-08	4	2	2	0	0	11	12	4	0.500	1	1	0	0	5	5	1	1	0	0	6	7
2008-09	4	0	4	0	0	8	19	0	0.000	0	2	0	0	5	7	0	2	0	0	3	12
2009-10	4	3	1	0	0	17	13	6	0.750	2	0	0	0	9	7	1	1	0	0	8	6
2010-11	4	0	3	0	1	7	16	1	0.125	0	2	0	0	4	8	0	1	0	1	3	8
2011-12	4	1	3	0	0	9	14	2	0.250	1	1	0	0	7	7	0	2	0	0	2	7
2012-13	3	0	2	0	1	3	8	1	0.167	0	0	0	1	2	3	0	2	0	0	1	5
2013-14	2	0	1	0	1	1	7	1	0.250	0	1		0	0	5	0	0	0	1	1	2
2014-15	2	0	2	0	0	4	9	0	0.000	0	1	0	0	2	4	0	1	0	0	2	5
2015-16	2	1	0	0	1	6	5	3	0.750	1	Ō	0	0	3	1	0	Ō	0	1	3	4
2016-17	2	2	0	0	0	6	4	4	1.000	1	0	0	0	4	3	ĺ	0	0	0	2	1
2017-18	2	1	1	0	0	6	6	2	0.500	0	1	0	0	0	4	1	0	0	0	6	2
2018-19	2	ī	î	Õ	Ö	6	6	2	0.500	Ö	Ī	Õ	Ö	2	3	ĵ	Ö	Ö	Õ	4	3
2019-20	2	ī	î	Õ	Ö	3	4	2	0.500	ĺ	Ō	Õ	Ö	2	Ĩ	Ō	ĺ	Ö	Ö	1	3
1979-2020	133	53	60	13	7	425	474	126	0.474	30	24	10	2	229	226	23	36	3		196	248



## **EDMONTON OILERS VS DETROIT RED WINGS**

AT EDMONTON		000				*****			AT DETROIT			0001						
<b>AT EDMONTON</b> 18 Oct '19	DET 1	SCOI © EDN					iiNG G than l		<b>AT DETROIT</b> 29 Oct '19		EDM 1	SCOF @ Det				WINN Patr	ik Ne	
OILERS	GP	G	Α	P	+/-	PIM	PP	SH	RED WINGS	<u> </u>	GP	G	A	P	+/-	PIM	PP	SH
Leon Draisaitl	2	1	1	2	1	2	0	0	Dylan Larki	n	2	1	1	2	0	2	1	(
Darnell Nurse	2	0	2	2	1	2	0	0	Tyler Bertuz		2	0	2	2	0	0	0	(
Ethan Bear	2	1	0	1	1	2	0	0	Madison Bo	wev	2	0	2	2	2	0	0	(
James Neal	2	1	0	1	-1	2	0	0	Mike Green	,	2	1	0	1	1	0	0	(
Alex Chiasson	2	0	1	1	-1	0	0	0	Filip Hronek	(	2	1	0	1	-1	0	0	(
Connor McDavid	2	0	1	1	1	0	0	0	Patrik Neme	eth	2	1	0	1	1	0	0	(
Matt Benning	2	0	0	0	0	0	0	0	Valtteri Filp	pula	2	0	1	1	0	0	0	0
Gaetan Haas	2	0	0	0	-1	0	0	0	Taro Hirose		2	0	1	1	0	0	0	0
Tomas Jurco	2	0	0	0	-1	0	0	0	Andreas Ath	nanasiou	2	0	0	0	-1	2	0	0
Zack Kassian	2	0	0	0	1	0	0	0	Trevor Daley		2	0	0	0	-1	2	0	Č
Jujhar Khaira	2	0	0	0	0	0	0	0	Jacob de la		2	0	0	0	0	2	0	Č
Oscar Klefbom	2	0	0	0	-1	0	0	0	Adam Erne		2	0	0	0	0	0	0	C
Brandon Manning	2	0	0	0	0	0	0	0	Darren Heln	n	2	0	0	0	1	4	0	C
Ryan Nugent-Hopkins	2	0	0	0	0	0	0	0	Anthony Ma		2	0	0	0	0	0	0	Č
Patrick Russell	2	0	0	0	0	0	0	0	Frans Niels		2	0	0	0	1	0	0	0
Kris Russell	2	0	0	0	0	2	0	0	Justin Abde	•	1	0	0	0	0	0	0	0
Riley Sheahan	2	0	0	0	-1	0	0	0	Danny DeKe		1	0	0	0	-2	0	0	0
Josh Archibald	1	0	0	0	0	0	0	0	Christoffer		1	0	0	0	0	0	0	0
Sam Gagner	1	0	0	0	0	0	0	0	Luke Glende		1	0	0	0	-1	0	0	Č
oum augmon	-	·	•	·	•	·		ŭ	Joe Hicketts		1	0	0	0	0	0	0	0
									Givani Smit	th	1	0	0	0	0	0	0	0
OILERS GOALTENDERS		GP		M	IN		W-L	_ОТ	GA	SA		SV			GAA			SV%
Mikko Koskinen		2		11				1-0	3	53		50			.52			.943
RED WINGS GOALTEND	ERS	GP		M	IN		W-L	-OT	GA	SA		SV		(	GAA		,	sv%
Jimmy Howard		1		6	60		1-	0-0	1	32		31		1	.00			.969
Jonathan Bernier		1		Ę	58		0-	1-0	2	37		35		2	.07			.946
COMIC DV DEDIGE	1		n	•		0.7		OTAL	CHOTC BY D	rnion.	1				,	0.		OTAL
GOALS BY PERIOD	1		2	3		OT	ı	OTAL	SHOTS BY P	EKIUD	1	2			3	OT	П	OTAL
Oilers	0		2	1		0		3	Oilers		20	24		2		0		69
Red Wings	2		1	1		0		4	Red Wings		26	16	i	12	2	0		54
POWERPLAY				PPG		ATT		PCT.	PENALTY KII	LLING				PK		TSH		PCT
Oilers				0		5		0.0	Oilers					3		4		75.0
Red Wings				1		4		25.0	Red Wings					5		5	1	00.0





#### **FLORIDA PANTHERS**

BB&T Center 1 Panther Parkway Sunrise, FL 33323

0: 954-835-7000, F: 954-835-7700 Website: www.nhl.com/panthers PR Website: nhl.com/panthers/pressbox

Twitter: @FlaPanthers PR Twitter: @FlaPanthersPR Arena Capacity: 19,638

#### **EDMONTON OILERS VS FLORIDA PANTHERS**

#### YEARLY RECORD 2000-01 TO 2019-20

											AT	EDMO	NTON				I	AT FL	ORIDA		
SEASON	GP	W	L	T	OTL	GF	GA	PTS	PCT.	W	L	T	OTL	GF	GA	W	L	T	OTL	GF	GA
1993-94	2	0	1	1	0	7	9	1	0.250	0	1	0	0	3	5	0	0	1	0	4	4
1994-95										NOT PL	AY										
1995-96	2	0	2	0	0	3	5	0	0.000	0	1	0	0	2	3	0	1	0	0	1	2
1996-97	2	1	1	0	0	7	6	2	0.500	1	0	0	0	4	0	0	1	0	0	3	6
1997-98	2	2	0	0	0	7	2	4	1.000	1	0	0	0	3	2	1	0	0	0	4	0
1998-99	1	0	1	0	0	1	3	0	0.000	0	0	0	0	0	0	0	1	0	0	1	3
1999-00	2	0	1	1	0	3	4	1	0.250	0	0	1	0	2	2	0	1	0	0	1	2
2000-01	1	0	0	1	0	2	2	1	0.500	0	0	0	0	0	0	0	0	1	0	2	2
2001-02	2	1	1	0	0	10	7	2	0.500	1	0	0	0	6	2	0	1	0	0	4	5
2002-03	1	1	0	0	0	4	0	2	1.000	0	0	0	0	0	0	1	0	0	0	4	0
2003-04	1	1	0	0	0	4	2	2	1.000	1	0	0	0	4	2	0	0	0	0	0	0
2004-05									DID	NOT PL	AY										
2005-06										NOT PL	AY										
2006-07	1	1	0	0	0	4	1	2	1.000	1	0	0	0	4	1	0	0	0	0	0	0
2007-08	1	1	0	0	0	4	3	2	1.000	0	0	0	0	0	0	1	0	0	0	4	3
2008-09	1	0	1	0	0	0	2	0	0.000	0	1	0	0	0	2	0	0	0	0	0	0
2009-10	1	1	0	0	0	3	2	2	1.000	0	0	0	0	0	0	1	0	0	0	3	2
2010-11	1	1	0	0	0	3	2	2	1.000	1	0	0	0	3	2	0	0	0	0	0	0
2011-12	1	1	0	0	0	2	1	2	1.000	0	0	0	0	0	0	1	0	0	0	2	1
2012-13										NOT PL	AY										
2013-14	2	2	0	0	0	8	4	4	1.000	1	0	0	0	4	1	1	0	0	0	4	3
2014-15	2	1	1	0	0	5	6	2	0.500	0	1	0	0	2	4	1	0	0	0	3	2
2015-16	2	1	1	0	0	5	4	2	0.500	0	1	0	0	1	2	1	0	0	0	4	2
2016-17	2	2	0	0	0	8	6	4	1.000	1	0	0	0	4	3	1	0	0	0	4	3
2017-18	2	1	1	0	0	9	9	2	0.500	0	1	0	0	5	7	1	0	0	0	4	2
2018-19	2	1	1	0	0	5	7	2	0.500	1	0	0	0	4	3	0	1	0	0	1	4
2019-20	2	1	1	0	0	6	7	2	0.500	0	1	0	0	2	6	1	0	0	0	4	1
1993-2020	36	20	13	3	0	110	94	43	0.597	9	7	1	0	53	47	11	6	2	0	57	47



#### **EDMONTON OILERS VS FLORIDA PANTHERS**

#### 2019-20 RESULTS & STATISTICS

\* Overtime \*\* Shootout

AT EDMONTONSCOREWINNING GOALAT FLORIDASCOREWINNING GOAL27 Oct '19FLA 6 @ EDM 2Noel Acciari15 Feb '20EDM 4 @ FLA 1Leon Draisaitl

OILERS	GP	G	Α	Р	+/-	PIM	PP	SH
Leon Draisaitl	ur 2	2	2	4	<del>+/-</del>	0	0	0
	1		2	3	3	2		
Kailer Yamamoto		1	3	3			0	0
Ryan Nugent-Hopkins	2	0			1	0	0	0
Darnell Nurse		1	0	1	1	0	0	0
Adam Larsson	1	1	0	1	2	0	0	0
James Neal	1	1	0	1	-2	0	1	0
Ethan Bear	2	0	1	1	-2	0	0	0
Connor McDavid	1	0	1	1	-1	0	0	0
Matt Benning	2	0	0	0	-1	5	0	0
Alex Chiasson	2	0	0	0	1	0	0	0
Sam Gagner	2	0	0	0	-2	2	0	0
Jujhar Khaira	2	0	0	0	-2	7	0	0
Oscar Klefbom	2	0	0	0	-2	0	0	0
Patrick Russell	2	0	0	0	-3	0	0	0
Riley Sheahan	2	0	0	0	-3	0	0	0
Josh Archibald	1	0	0	0	1	2	0	0
Tyler Benson	1	0	0	0	1	0	0	0
Colby Cave	1	0	0	0	0	0	0	0
Markus Granlund	1	0	0	0	-1	0	0	0
Gaetan Haas	1	0	0	0	0	0	0	0
Caleb Jones	1	0	0	0	0	0	0	0
Tomas Jurco	1	0	0	0	-1	0	0	0
Zack Kassian	1	0	0	0	-2	0	0	0
Brandon Manning	1	0	0	0	-1	0	0	0
Kris Russell	1	0	0	0	0	0	0	0
1110 11400011	1	J	0	U	U	U	U	U

PANTHERS	GP	G	Α	Р	+/-	PIM	PP	SH
Evgenii Dadonov	2	1	1	2	0	0	0	0
Aaron Ekblad	2	1	1	2	-2	0	0	0
Jonathan Huberdeau	2	1	1	2	-1	0	0	0
Brian Boyle	1	1	1	2	2	0	0	0
Jayce Hawryluk	1	1	1	2	2	2	0	0
Brett Connolly	2	0	2	2	1	0	0	0
MacKenzie Weegar	2	0	2	2	-1	0	0	0
Noel Acciari	2	1	0	1	2	7	0	0
Frank Vatrano	2	1	0	1	1	0	0	0
Aleksander Barkov	2	0	1	1	-2	0	0	0
Mark Pysyk	2	0	1	1	2	2	0	0
Denis Malgin	1	0	1	1	1	0	0	0
Josh Brown	2	0	0	0	1	5	0	0
Mike Hoffman	2	0	0	0	-2	0	0	0
Colton Sceviour	2	0	0	0	0	0	0	0
Anton Stralman	2	0	0	0	3	0	0	0
Keith Yandle	2	0	0	0	1	0	0	0
Dryden Hunt	1	0	0	0	1	2	0	0
Mike Matheson	1	0	0	0	0	0	0	0
Riley Stillman	1	0	0	0	0	0	0	0
Dominic Toninato	1	0	0	0	0	0	0	0
Vincent Trocheck	1	0	0	0	-1	0	0	0

OILERS GOALTENDERS Mikko Koskinen	<b>GP</b> 2	<b>MIN</b> 97	<b>W-L-0T</b> 1-0-0	<b>GA</b> 3	<b>SA</b> 49	<b>SV</b> 46	<b>GAA</b> 1.86	<b>SV%</b> .939
Mike Smith	1	23	0-1-0	3	13	10	7.96	.769
PANTHERS GOALTENDERS	GP	MIN	W-L-OT	GA	SA	SV	GAA	SV%
Sergei Bobrovsky	1	60	1-0-0	2	26	24	2.00	.923
Sam Montembeault	1	59	0-1-0	2	27	25	2.04	.926

SHOTS BY PERIOD

GOALS BY PERIOD Oilers	<b>1</b>	<b>2</b> 0	<b>3</b> 5	<b>OT</b> 0	<b>TOTAL</b> 6
Panthers	0	3	4	0	7
POWERPLAY			PPG	ATT	PCT.
Oilers			1	4	25.0
Panthers			0	4	0.0

Oilers	18	15	22	0	55
Panthers	20	20	23	0	63
PENALTY KILLING			PK	TSH	PCT.
Oilers			4	4	100.0
Panthers			3	4	75.0

2

3

OT.

TOTAL

1





#### **LOS ANGELES KINGS**

STAPLES Center 1111 S. Figueroa St.

Los Angeles, CA 90015 0: 213-742-7100

Website: www.nhl.com/kings

PR Website: www.nhl.com/kings/media

Twitter: @LAKings PR Twitter: @LAKingsPR Arena Capacity: 18,230

#### **EDMONTON OILERS VS LOS ANGELES KINGS**

YEARLY REC	יו עאט,	3/3-0	UIU	2018	1-20						AT	EDMO	NTON				AT	LOS A	NGEL	ES	
SEASON	GP	W	L	T	OTL	GF	GA	PTS	PCT.	W	Ĺ		OTL	GF	GA	W	Ĺ		OTL	GF	GA
1979-80	4	2	ī	i	0	19	16	5	0.625	ï	0	i	0	8	6	ï	1	Ö	0	11	10
1980-81	4	0	2	2	Ö	16	22	2	0.250	Õ	0	2	Õ	10	10	Ō	2	Ŏ	Ö	6	12
1981-82	8	5	1	2	0	51	27	12	0.750	3	Õ	ī	Õ	31	13	2	1	1	Ö	20	14
1982-83	8	5	1	2	0	46	30	12	0.750	3	1	0	0	25	19	2	0	2	0	21	11
1983-84	8	6	2	0	Ö	44	29	12	0.750	3	- Î	Ö	Õ	25	13	3	1	0	Ö	19	16
1984-85	8	4	3	1	0	41	35	9	0.563	3	- Î	0	Õ	27	17	1	2	1	Ö	14	18
1985-86	8	6	0	2	0	53	31	14	0.875	3	0	1	0	26	15	3	0	1	0	27	16
1986-87	8	4	2	2	Ö	48	35	10	0.625	Ĭ	1	2	Õ	23	22	3	1	Ō	Ö	25	13
1987-88	8	4	2	2	Ŏ	41	32	10	0.625	3	Ō	ī	Õ	21	12	1	2	1	Ö	20	20
1988-89	8	4	4	0	0	36	36	8	0.500	2	2	0	0	18	17	2	2	0	0	18	19
1989-90	8	4	2	2	Ŏ	36	35	10	0.625	2	1	ĭ	Ŏ	18	17	2	1	ĭ	Ŏ	18	18
1990-91	8	2	5	1	ŏ	25	35	5	0.313	2	2	0	Ö	13	13	0	3	î	ő	12	22
1991-92	7	1	3	3	0	22	31	5	0.357	1	1	2	0	12	16	0	2	1	0	10	15
1992-93	7	1	5	1	0	20	32	3	0.214	Ō	3	1	Õ	11	17	1	2	0	Õ	9	15
1993-94	7	2	2	3	0	26	28	7	0.500	1	1	1	0	14	13	1	1	2	0	12	15
1994-95	5	2	2	1	0	14	17	5	0.500	1	1	0	0	5	4	1	1	1	0	9	13
1995-96	5	3	1	1	0	22	14	7	0.700	2	0	1	0	15	9	1	1	0	0	7	5
1996-97	6	3	2	1	0	20	17	7	0.583	2	1	0	0	7	7	1	1	1	0	13	10
1997-98	5	4	1	0	0	14	8	8	0.800	1	1	0	0	3	3	3	0	0	0	11	5
1998-99	4	0	3	1	0	7	10	1	0.125	0	2	0	0	4	6	0	1	1	0	3	4
1999-00	4	2	1	1	0	14	16	5	0.625	2	0	0	0	11	7	0	1	1	0	3	9
2000-01	4	3	1	0	0	20	7	6	0.750	1	1	0	0	7	4	2	0	0	0	13	3
2001-02	4	1	1	1	1	10	11	4	0.730	0	1	1	0	4	6	1	0	0	1	6	5
2002-03	4	3	1	0	0	10	- 11	6	0.750	1	1	0	0	3	4	2	0	0	0	7	5
2002-03	4	2	2	0	0	10	10	4	0.500	1	1	0	0	6	5	1	1	0	0	4	5
2003-04	- 4			U	U	10	10			NOT PL	ΔΥ	U	U	U	J			U	U	- 4	
2005-06	4	3	1	0	0	15	9	6	0.750	2	- 0	0	0	9	3	1	1	0	0	6	6
2006-07	4	2	2	0	0	11	16	4	0.500	1	1	0	0	8	10	1	1	0	0	3	6
2007-08	4	2	2	0	0	11	14	4	0.500	1	1	0	0	6	7	1	1	0	0	5	7
2007-00	4	2	2	0	0	10	10	4	0.500	0	2	0	0	2	4	2	0	0	0	8	6
2009-10	4	2	2	0	0	10	11	4	0.500	0	2	0	0	3	6	2	0	0	0	7	5
2010-11	4	0	3	0	1	5	13	1	0.125	ő	2	0	0	1	5	0	1	0	1	4	8
2011-12	4	2	2	0	0	6	7	4	0.500	1	1	0	0	3	5	1	1	0	0	3	2
2011-12	3	1	2	0	0	4	8	2	0.333	1	1	0	0	3	4	0	1	0	0	1	4
2012 -13	4	0	3	0	1	3	12	1	0.333	0	2	0	0	2	7	0	1	0	1	1	5
2013-14	5	2	3	0	0	12	23	4	0.123	2	1	0	0	9	9	0	2	0	0	3	14
2014-15	5	0	5	0	0	12	20	0	0.000	0	2	0	0	4	8	0	3	0	0	8	12
2015-10	5	3	2	0	0	13	12	6	0.600	3	0	0	0	7	2	0	2	0	0	6	10
2010-17	4	2	2	0	0	9	15	4	0.500	1	1	0	0	3	7	1	1	0	0	6	8
2017-10	4	2	2	0	0	13	15	4	0.500	2	0	0	0	11	6	0	2	0	0	2	9
2019-20	4	3	1	0	0	13	13	6	0.750	2	0	0	0	8	6	1	1	0	0	5	7
1979-2020	216	99	84	30	3	812	771	231	0.730	55	39	15	Ů	426	364	44	45	15	3	386	407



## **EDMONTON OILERS VS LOS ANGELES KINGS**

#### 2019-20 RESULTS & STATISTICS

Kings

\* Overtime \*\* Shootout

12

58.3

AT EDMONTON		SCO	RF			WINE	VING 0	ιΔI	AT LOS AN	GFI FS		sco	RF			WINN	IING I	GNAI
06 Dec '19	LAK 1						Chia		23 Feb '20		EDM 4					Conno		
05 Oct '19	LAK 5 (		_				ames		21 Nov '19	-	EDM 1		. –				ze Ko	
05 001 15	LAN 3	₩ EDIV	10			,	ailles	iveai	ZI NUV I	9	EDINI 1	₩ LAI	1 3			All	ZE NU	pitai
OILERS	GP	G	A	Р	+/-	PIM	PP	SH	KINGS		GP	G	A	Р	+/-	PIM	PP	SH
Connor McDavid	4	3	6	9	-1	2	0	0	Anze Kopit	ar	4	3	2	5	1	2	1	0
Leon Draisaitl	4	2	3	5	-3	2	2	0	Drew Doug	ghty	4	1	4	5	2	2	1	0
James Neal	3	2	1	3	-1	2	2	0	Michael A	madio	4	3	1	4	4	0	0	0
Oscar Klefbom	3	0	3	3	-1	0	0	0	Dustin Bro	own	4	2	2	4	1	4	0	0
Alex Chiasson	3	1	1	2	-2	12	1	0	Tyler Toffo	li	3	2	1	3	1	0	1	0
Caleb Jones	2	0	2	2	1	0	0	0	Jeff Carter	•	3	1	2	3	-1	4	0	0
Darnell Nurse	4	1	0	1	-1	0	0	0	Trevor Lew	is	3	1	1	2	2	0	0	0
Josh Archibald	3	1	0	1	2	4	0	0	Adrian Kei	пре	4	0	2	2	-2	4	0	0
Ryan Nugent-Hopkins	3	1	0	1	0	2	0	0	Kyle Cliffo	rd	2	0	2	2	3	0	0	0
Joakim Nygard	3	1	0	1	1	0	0	0	Alex lafall		4	0	1	1	-1	0	0	0
Zack Kassian	2	1	0	1	-3	0	0	0	Ben Hutto		3	0	1	1	0	0	0	0
Gaetan Haas	4	0	1	1	1	0	0	0	Nikolai Pro		3	0	1	1	1	0	0	0
Patrick Russell	3	0	1	1	0	0	0	0	Joakim Ry		3	0	1	1	1	0	0	0
Riley Sheahan	3	0	1	1	1	0	0	0	Carl Grund		1	0	1	1	2	2	0	0
Tomas Jurco	1	0	1	1	1	0	0	0	Ilya Kovalo		1	0	1	1	-2	0	0	0
Kailer Yamamoto	1	0	1	1	1	0	0	0	Blake Lizo		4	0	0	0	0	0	0	0
Ethan Bear	4	0	0	0	-2	2	0	0	Matt Roy	110	4	0	0	0	1	0	0	0
Jujhar Khaira	4	0	0	0	-2	4	0	0	Austin Wa	4	0	0	0	0	0	0	0	
Markus Granlund	3	0	0	0	0	4	0	0		4	0	0	0	3	6	0	0	
Adam Larsson	3	0	0	0	1	0	0	0	Sean Walker Alec Martinez		2	0	0	0	0	2	0	0
Kris Russell	3	0	0	0	-2	2	0	0	Tobias Bio		1	0	0	0	-1	0	0	0
Matt Benning	2	0	0	0	1	2	0	0	Derek Fort		1	0	0	0	-1	0	0	0
Sam Gagner	2	0	0	0	-1	0	0	0	Martin Frk		1	0	0	0	-2	0	0	0
Joel Persson	2	0	0	0	-1	0	0	0	Paul LaDu		1	0	0	0	0	0	0	0
Tyler Benson	1	0	0	0	0	0	0	0	Matt Luff	· ·	1	0	0	0	1	0	0	0
Colby Cave	1	0	0	0	-1	0	0	0	Kurtis Mad	Darmid	1	0	0	0	0	0	0	0
William Lagesson	1	0	0	0	-1	0	0	0	Trevor Mod		1	0	0	0	-1	0	0	0
William Lagesson	1	U	U	U	U	U	U	U	Gabriel Vi		1	0	0	0	-2	0	0	0
OILERS GOALTENDERS		GP		MI	M		wı	OT	GA	SA		SV			GAA			sv%
Mike Smith	,			14					10	<b>SA</b> 67		57			4.30			
Mikko Koskinen		2		10	-			·1-0 ·0-0	3	54		51			4.30 1.80			.851 .944
KINGS GOALTENDERS		GP		МІ	N		W.I	-OT	GA	SA		SV			GAA			sv%
Jonathan Quick		3		17				-2-0	9	77		68			3.06			.883
		1							3	30		27						
Calvin Petersen		1		5	9		0-	-1-0	J	30		21			3.06			.900
GOALS BY PERIOD	1		2	3		ОТ	1	OTAL	SHOTS BY	PERIOD	1		2		3	OT	T	OTAL
Oilers	5		4	4		0		13	Oilers		40	3			3	0		108
Kings	6		2	5		0		13	Kings		42	4			8	0		121
POWERPLAY				PPG		ATT		PCT.	PENALTY K	ILLING				P	K	TSH		PCT.
Oilers				5		12		41.7	Oilers					13	3	16		81.2

Kings

16

18.8





#### MINNESOTA WILD

Xcel Energy Center 199 W. Kellogg Blvd. St. Paul, MN 55102 0: 651-265-4800

Website: www.nhl.com/wild

PR Website: www.nhl.com/wild/pressbox

Twitter: @mnwild PR Twitter: @mnwildPR Arena Capacity: 17,954

#### **EDMONTON OILERS VS MINNESOTA WILD**

YEARLY RECORD 2000-01 TO 2019-20

													AT	MIN	INESO'	TA					
SEASON 2000-01	GP 5	W	<b>L</b> 0	T	<b>OTL</b>	<b>GF</b> 18	<b>GA</b> 10	<b>PTS</b> 9	PCT. 0.900	<b>W</b> 2	<b>L</b> 0	I	<b>OTL</b> 0	<b>GF</b> 8	GA 3	W	<b>L</b> 0	<b>T</b>	<b>OTL</b> 0	<b>GF</b> 10	GA 7
2001-02	5	4	0	1	0	14	8	9	0.900	2	0	0	0	5	3	2	0	1	0	9	5
2002-03	5	3	0	0	2	14	10	8	0.800	2	0	0	1	8	4	1	0	0	1	6	6
2003-04	6	2	2	2	0	7	8	6	0.500	0	1	2	0	3	4	2	1	0	0	4	4
2004-05										NOT PL	.AY										
2005-06	8	2	5	0	1	18	27	5	0.313	0	4	0	0	8	17	2	1_	0	1_	10	10
2006-07	8	2	ь	0	0	9	23	4	0.250	1	3	0	0	6	12	1	3	0	0	3	11
2007-08	8	3	4	0	<u>l</u>	23	28	/_	0.438	3	_ I	0	0	16	13	0	3	0	_ I	/	15
2008-09	р		3	0	1	11	17	5	0.417	2	1	0	0	8	6	0	2	0	1	3	11
2009-10	р	3	3	0	0	16	15 23	6	0.500	3	0	0	0	11	11	0	3	0	0	5 5	11
2010-11 2011-12	Ь	0	<u>b</u>	0	3	9 16	14	0	0.000	1	3	0	2	4	11	1	1	0	1	9	12
2011-12	b		3	0	0	12	13	2	0.583 0.250	0	2	0	0	/	8	1 1	1	0	1	8	0
2013-14	3	1	2	0	0	5	10	2	0.230	0	1	0	0	0	3	1	1	0	0	5	7
2014-15	3	1	2	0	0	3	7	2	0.333	0	2	0	0	1	6	1	U T	0	0	2	1
2015-16	3	1	2	n	0	7	10	2	0.333	0	1	0	0	2	5	1	1	0	n	5	5
2016-17	3	Ō	1	ñ	2	5	10	2	0.333	0	1	0	1	3	7	Ō	0	0	1	2	3
2017-18	3	2	1	0	0	7	6	4	0.667	1	0	0	0	4	1	1	1	0	0	3	5
2018-19	3	2	î	Ŏ	Ŏ	14	7	4	0.667	1	1	ŏ	Ö	10	6	î	Ō	Ŏ	Ö	4	ĭ
2019-20	3	0	3	Ö	Ö	8	14	Ö	0.000	Ō	î	Ö	Õ	3	5	Ō	2	Ö	Ö	5	9
2000-2020	94	35	45	4	10	216	260	84	0.447	18	22	3	4	111	124	17	23	1	6	105	136



### **EDMONTON OILERS VS MINNESOTA WILD**

### 2019-20 RESULTS & STATISTICS

GOALS BY PERIOD

\* Overtime \*\* Shootout

AT EDMONTON	SCORE	WINNING GOAL	AT MINNESOTA	SCORE	WINNING GOAL
21 Feb '20	MIN 5 @ EDM 3	Jared Spurgeon	12 Dec '19	EDM 5 @ MIN 6	Luke Kunin
			22 Oct '19	FDM 0 @ MIN 3	Fric Staal

OILERS	GP	G	Α	Р	+/-	PIM	PP	SH
Ryan Nugent-Hopkins	3	2	2	4	2	2	0	0
Leon Draisaitl	3	2	1	3	1	0	1	0
Oscar Klefbom	2	1	1	2	1	4	0	0
Connor McDavid	2	1	1	2	-2	0	0	0
James Neal	2	1	1	2	2	0	0	0
Ethan Bear	3	0	2	2	-4	2	0	0
Kailer Yamamoto	1	0	2	2	2	0	0	0
Gaetan Haas	2	1	0	1	1	0	0	0
Darnell Nurse	3	0	1	1	-4	5	0	0
Matt Benning	2	0	1	1	-1	0	0	0
Sam Gagner	2	0	1	1	0	0	0	0
Zack Kassian	2	0	1	1	-2	0	0	0
Adam Larsson	2	0	1	1	-1	2	0	0
Josh Archibald	3	0	0	0	-5	0	0	0
Alex Chiasson	3	0	0	0	-1	2	0	0
Jujhar Khaira	3	0	0	0	-5	0	0	0
Riley Sheahan	3	0	0	0	-5	0	0	0
Caleb Jones	2	0	0	0	-1	0	0	0
Patrick Russell	2	0	0	0	0	0	0	0
Kris Russell	2	0	0	0	-1	0	0	0
Tyler Benson	1	0	0	0	-3	0	0	0
Colby Cave	1	0	0	0	-1	0	0	0
Markus Granlund	1	0	0	0	0	0	0	0
Tomas Jurco	1	0	0	0	0	0	0	0
William Lagesson	1	0	0	0	-1	0	0	0
Brandon Manning	1	0	0	0	0	2	0	0
Joakim Nygard	1	0	0	0	-2	0	0	0

WILD	GP	G	Α	P	+/-	PIM	PP	SH
Eric Staal	3	3	3	6	5	0	0	0
Jordan Greenway	3	1	3	4	1	5	0	0
Carson Soucy	3	1	3	4	5	4	0	0
Jared Spurgeon	2	3	0	3	4	2	0	0
Ryan Suter	3	0	3	3	1	0	0	0
Mats Zuccarello	3	0	3	3	4	0	0	0
Luke Kunin	3	1	1	2	1	2	0	0
Jason Zucker	2	1	1	2	2	2	0	0
Victor Rask	2	0	2	2	1	0	0	0
Alex Galchenyuk	1	0	2	2	1	0	0	0
Marcus Foligno	3	1	0	1	0	0	0	0
Ryan Donato	2	1	0	1	0	2	0	0
Kevin Fiala	2	1	0	1	0	0	0	0
Brad Hunt	2	1	0	1	1	0	1	0
Matt Dumba	3	0	1	1	-1	0	0	0
Ryan Hartman	3	0	1	1	1	0	0	0
Zach Parise	3	0	1	1	1	0	0	0
Joel Eriksson Ek	2	0	1	1	0	2	0	0
Jonas Brodin	3	0	0	0	1	0	0	0
Mikko Koivu	2	0	0	0	0	0	0	0
Gabriel Dumont	1	0	0	0	0	0	0	0
Gerald Mayhew	1	0	0	0	0	0	0	0
Brennan Menell	1	0	0	0	0	0	0	0
Greg Pateryn	1	0	0	0	2	0	0	0

2

OT

95
PCT.
83.3
83.3

				••	••			<b>011</b> 0/
OILERS GOALTENDERS	GP	MIN	W-L-OT	GA	SA	SV	GAA	SV%
Mikko Koskinen	1	59	0-1-0	4	38	34	4.06	.895
Mike Smith	2	118	0-2-0	9	56	47	4.56	.839
WILD GOALTENDERS	GP	MIN	W-L-OT	GA	SA	SV	GAA	SV%
Devan Dubnyk	1	22	1-0-0	0	9	9	0.00	1.000
Alex Stalock	2	98	1-0-0	3	42	39	1.84	0.929
Kaano Kahkonen	1	60	1-0-0	5	33	28	5 00	0.848

SHOTS BY PERIOD

Oilers	3	2	3	0	8	Oilers	27	27	30	0
Wild	6	4	4	0	14	Wild	36	32	27	0
POWERPLAY			PPG	ATT	PCT.	PENALTY KILLIN	G		PK	TSH
Oilers			1	6	16.7	Oilers			5	6
Wild			1	6	16.7	Wild			5	6

TOTAL

3

OT





# **MONTREAL CANADIENS**

Bell Centre 1909 Avenue des Canadiens-de-Montréal Montréal, QC H3B 5E8

0: 514-932-2582, F: 514-932-8285 Website: www.nhl.com/canadiens

Twitter: @CanadiensMTL
PR Twitter: @chcinfomedia
Arena Capacity: 21,302

### **EDMONTON OILERS VS MONTREAL CANADIENS**

YEARLY RE	CORD 19	79-8	) TO 2	2019-20	
CEASON	CP	w	1	T NTI	C

											AT	EDMO	NTON				A1	IOM 1	NTRE/	\L	
SEASON	GP	W	L	T	OTL	GF	GA	PTS	PCT.	W	L	T	OTL	GF	GA	W	L	T	OTL	GF	GA
1979-80	4	1	3	0	0	15	19	2	0.250	1	1	0	0	8	10	0	2	0	0	7	9
1980-81	4	2	2	0	0	14	13	4	0.500	2	0	0	0	13	4	0	2	0	0	1	9
1981-82	3	0	1	2	0	9	12	2	0.333	0	1	0	0	3	6	0	0	2	0	6	6
1982-83	3	2	1	0	0	14	9	4	0.667	2	0	0	0	12	5	0	1	0	0	2	4
1983-84	3	2	- Î	0	Ö	11	5	4	0.667	ī	Ö	Õ	Õ	6	ĭ	ĭ	- Î	Ö	Ö	5	4
1984-85	3	ī	2	Ö	0	8	10	2	0.333	Õ	2	Õ	Õ	3	8	1	Ō	Õ	Ö	5	2
1985-86	3	3	0	0	0	14	9	6	1.000	1	0	0	0	3	2	2	0	0	0	11	7
1986-87	3	3	Ö	0	Ö	14	10	6	1.000	2	Ö	Õ	Õ	9	6	ī	Ö	Õ	Ö	5	4
1987-88	3	0	3	Ö	0	6	13	0	0.000	0	1	Õ	Õ	ĭ	4	0	2	Õ	Ö	5	9
1988-89	3	1	2	0	0	10	11	2	0.333	1	1	0	0	5	4	0	1	0	0	5	7
1989-90	3	î	1	1	Ŏ	13	10	3	0.500	î	Ô	ŏ	Ŏ	6	2	Ö	î	1	Ŏ	7	8
1990-91	3	î	2	Ô	Ö	5	8	2	0.333	Ō	2	Ŏ	Ŏ	1	6	1	0	Ô	ŏ	4	2
1991-92	3	1	2	0	0	3	5	2	0.333	1	1	0	0	3	4	0	1	0	0	0	1
1992-93	2	0	2	0	0	6	10	0	0.000	Ō	1	0	0	3	6	0	1	0	Ö	3	4
1993-94	2	1	1	0	0	7	6	2	0.500	1	Ō	0	0	6	3	0	1	0	0	ĭ	3
1994-95				- 0	- 0		- 0			NOT PL		- 0	- 0	- 0	- 0	- 0		- 0	- 0		
1995-96	2	1	1	0	0	7	9	2	0.500	0	1	0	0	1	4	1	0	0	0	6	5
1996-97	2	0	2	0	Õ	6	8	0	0.000	0	1	0	Õ	4	5	Ō	ĭ	0	Õ	2	3
1997-98	2	0	1	1	0	6	8	1	0.250	0	1	0	0	3	5	0	0	1	0	3	3
1998-99	3	1	2	Ō	0	6	8	2	0.233	0	2	0	0	2	7	1	0	0	0	4	1
1999-00	2	2	0	0	0	7	5	4	1.000	1	0	0	0	2	1	1	0	0	0	5	4
2000-01	3	1	2	0	0	7	10	2	0.333	1	1	0	0	5	5	0	1	0	0	2	5
2001-02	2	2	0	0	0	10	7	4	1.000	2	0	0	0	10	7	0	0	0	0	0	0
2002-03	2	1	1	0	0	7	7	2	0.500	1	0	0	0	5	4	0	1	0	0	2	3
2003-04	2	1	1	0	0	7	6	2	0.500	0	1	0	0	3	4	1	0	0	0	4	2
2003-04				U	- 0		0			NOT PL	ΔΥ	U	U	- 0	-		0	U	U	-	
2005-06	1	1	0	0	0	5	3	2	1.000	1	. 0	0	0	5	3	0	0	0	0	0	0
2006-07	1	0	0	0	1	2	3	1	0.500	0	0	0	0	0	0	0	0	0	1	2	3
2007-08		0	- 0	U			J			NOT PL		U	U	0	0	0	0	U			
2008-09	2	1	0	0	1	10	6	3	0.750	1	. 0	0	0	7	2	0	0	0	1	3	4
2009-10	2	1	0	0	1	7	7	3	0.750	1	0	0	0	3	2	0	0	0	1	4	5
2010-11	2	2	0	0	0	8	4	4	1.000	1	0	0	0	4	1	1	0	0	0	4	3
2011-12	2	1	1	0	0	6	6	2	0.500	0	1	0	0	3	5	1	0	0	0	3	1
2012-13				U	- 0	U	U			NOT PL	۸۷	U	U	J	<u> </u>		U	U	U	J	
2012-13	2	1	1	0	0	5	7	2	0.500	0	1	0	0	1	4	1	0	0	0	4	3
2013-14	2	2	0	0	0	7	3	4	1.000	1	0	0	0	3	0	1	0	0	0	4	3
2014-13	2	1	1	0	0	5	8	2	0.500	1	0	0	0	4	3	0	1	0	0	1	<u>5</u>
2015-10	2	1	1	0	0	2	4	2	0.500	0	1	0	0	1	4	1	0	0	0	1	0
2010-17	2	2	0	0	0	10	3	4	1.000	1	0	0	0	4	1	1	0	0	0	6	2
2017-18	2	1	0	0	1	9	6	3	0.750	1	0	0	0	6	2	0	0	0	1	3	4
2016-19	2	2	0	0	0	8	5	4	1.000	1	0	0	0	4	3	1	0	0	0	4	2
1979-2020	89	44	37	4	4	296	283	96	0.539	27	20	0	0	162	143	17	17	4	4	134	140
13/3-2020	03	44	31	4	4	230	203	30	0.333	41	20	U	U	102	143	17	17	4	4	134	140



# **EDMONTON OILERS VS MONTREAL CANADIENS**

	& STATISTICS

<b>AT EDMONTON</b> 21 Dec '19	MTL 3	SCO @ EDN					IING G y Shea		<b>AT MONTR</b> 09 Jan '20		EDM 4	SCO @ MTI				Alex Chiass			
OILERS	GP	G	A	Р	+/-	PIM	PP	SH	CANADIEN	s	GP	G	A	Р	+/-	PIM	PP	SH	
Leon Draisaitl	2	1	3	4	-1	0	0	0	Jeff Petry		2	1	3	4	1	2	0	1	
Josh Archibald	2	2	1	3	4	0	0	0	Phillip Dar	nault	2	2	0	2	0	4	1	0	
Connor McDavid	2	1	2	3	-2	0	1	0	Artturi Leh		2	0	2	2	1	0	0	0	
Ryan Nugent-Hopkins		1	2	3	0	0	1	0	Max Domi		2	1	0	1	-2	0	0	0	
Riley Sheahan	2	2	0	2	3	0	0	0	Jesperi Kot	kaniemi	1	1	0	1	0	0	0	0	
Joakim Nygard	2	0	2	2	2	0	0	0	Brett Kula		2	0	1	1	1	0	0	0	
Alex Chiasson	2	1	0	1	1	2	0	0	Nick Suzul		2	0	1	1	0	0	0	0	
Ethan Bear	2	0	1	1	0	0	0	0	Tomas Tat		2	0	1	1	-2	0	0	0	
Zack Kassian	2	0	1	ī	-1	5	0	0	Nick Cousi		2	0	0	0	0	2	0	0	
Oscar Klefbom	2	0	1	1	3	0	0	0	Cale Fleur		2	0	0	0	-1	2	0	0	
Adam Larsson	2	0	1	1	2	0	0	0	Brendan G		2	0	0	0	-2	0	0	Ö	
Kris Russell	2	0	1	ī	0	2	0	0	Ryan Poeh		2	0	0	0	-1	0	0	0	
Gaetan Haas	2	0	0	0	1	0	0	0	Nate Thom		2	0	0	0	0	0	0	Ö	
Caleb Jones	2	0	0	0	-1	2	0	0	Jordan We		2	0	0	0	-1	4	0	0	
James Neal	2	0	0	0	-2	0	0	0	Shea Webe		2	0	0	0	-1	0	0	0	
Darnell Nurse	2	0	0	0	0	0	0	0	Joel Armia	·1	1	0	0	0	0	0	0	0	
Markus Granlund	1	0	0	0	1	0	0	0	Riley Barb	٩r	1	0	0	0	0	0	0	0	
Juihar Khaira	1	0	0	0	1	0	0	0	Ben Chiar		1	0	0	0	-2	5	0	0	
Patrick Russell	1	0	0	0	0	0	0	0	Ilva Kovalo		1	0	0	0	-1	0	0	0	
Kailer Yamamoto	1	0	0	0	-1	0	0	0	Victor Met		1	0	0	0	-2	0	0	0	
nanci iamamoto	1	U	U	U	1	U	U	U	Mike Reilly		1	0	0	0	-1	0	0	0	
									Marco Sca		i	0	0	0	1	0	0	Ö	
OILERS GOALTENDER	ç	GP		MI	IN		W_I	OT	GA	SA		SV			GAA			SV%	
Mike Smith	3	1			60			-0-0	2	3 <b>7</b>		35			2.00			.946	
		1			50 60			-0-0	3	26		23			3.02			.885	
Mikko Koskinen		1		t	00		1.	-0-0	3	20		23			3.02			.883	
<b>CANADIENS GOALTEN</b>	DERS	GP		MI	IN		W-I	OT	GA	SA		SV			GAA		,	SV%	
Carey Price		2		11	17		0-	-2-0	7	51		44			3.60			.863	
GOALS BY PERIOD	1		2	3		ОТ	1	OTAL	SHOTS BY I	PERIOD	1		2		3	ОТ	TO	OTAL	
Oilers	2		2	4		0		8	Oilers		21	1	3	1	8	0		52	
Canadiens	2		2	1		0		5	Canadiens		23	2			20	0		63	
POWERPLAY				PPG		ATT		PCT.	PENALTY K	ILLING				P		TSH		PCT.	
Oilers				2		7		28.6	Oilers						2	3		66.7	
Canadiens				1		3		33.3	Canadiens						5	7		71.4	





### **NASHVILLE PREDATORS**

Bridgestone Arena 501 Broadway Nashville, TN 37203 0: 615-770-2000

Website: www.nhl.com/predators

Twitter: @PredsNHL PR Twitter: @PredsPR Arena Capacity: 17,159

# **EDMONTON OILERS VS NASHVILLE PREDATORS**

											AT	EDMO	NTON				A1	T NAS	SHVILL	E.	
SEASON	GP	W	L	T	OTL	GF	GA	PTS	PCT.	W	L	T	OTL	GF	GA	W	L	T	OTL	GF	GA
1998-99	4	2	1	1	0	11	10	5	0.625	2	0	0	0	7	4	0	1	1	0	4	6
1999-00	5	2	2	0	1	14	14	5	0.500	1	0	0	1	6	5	1	2	0	0	8	9
2000-01	4	3	1	0	0	14	8	6	0.750	1	1	0	0	6	5	2	0	0	0	8	3
2001-02	4	1	2	1	0	10	12	3	0.375	0	2	0	0	4	7	1	0	1	0	6	5
2002-03	4	3	0	0	1	13	10	7	0.875	1	0	0	1	5	5	2	0	0	0	8	5
2003-04	4	1	2	1	0	11	12	3	0.375	1	1	0	0	8	8	0	1	1	0	3	4
2004-05									DID	NOT PL	_AY										
2005-06	4	3	1	0	0	14	8	6	0.750	2	0	0	0	7	4	1	1	0	0	7	4
2006-07	4	0	4	0	0	8	16	0	0.000	0	2	0	0	3	9	0	2	0	0	5	7
2007-08	4	0	4	0	0	8	19	0	0.000	0	2	0	0	2	9	0	2	0	0	6	10
2008-09	4	1	2	0	1	12	13	3	0.375	1	1	0	0	6	4	0	1	0	1	6	9
2009-10	4	1	3	0	0	15	16	2	0.250	0	2	0	0	6	11	1	1	0	0	9	5
2010-11	4	2	1	0	1	9	7	5	0.625	1	0	0	1	4	4	1	1	0	0	5	3
2011-12	4	3	1	0	0	16	8	6	0.750	1	1	0	0	4	3	2	0	0	0	12	5
2012 -13	3	1	2	0	0	5	11	2	0.333	1	0	0	0	3	2	0	2	0	0	2	9
2013-14	3	3	0	0	0	13	2	6	1.000	2	0	0	0	10	2	1	0	0	0	3	0
2014-15	3	0	2	0	1	3	8	1	0.167	0	1	0	0	1	4	0	1	0	1	2	4
2015-16	3	0	3	0	0	3	9	0	0.000	0	2	0	0	3	7	0	1	0	0	0	2
2016-17	3	0	2	0	1	6	10	1	0.167	0	0	0	1	2	3	0	2	0	0	4	7
2017-18	3	0	3	0	0	3	10	0	0.000	0	2	0	0	2	8	0	1	0	0	1	2
2018-19	3	1	1	0	1	7	9	3	0.500	0	1	0	0	0	3	1	0	0	1	7	6
2019-20	3	3	0	0	0	15	7	6	1.000	2	0	0	0	7	4	1	0	0	0	8	3
1998-2020	77	30	37	3	7	210	219	70	0.455	16	18	0	4	96	111	14	19	3	3	114	108



### **EDMONTON OILERS VS NASHVILLE PREDATORS**

### 2019-20 RESULTS & STATISTICS

**GOALS BY PERIOD** 

**Oilers** 

Oilers

Predators

Predators

**POWERPLAY** 

1

4

3

2

3

3

8

0

**PPG** 

5

0

OT

0

0

ATT

9

8

TOTAL

15

PCT.

55.6

0.0

7

SHOTS BY PERIOD

PENALTY KILLING

**Oilers** 

Oilers

**Predators** 

Predators

1

34

34

2

34

28

3

35

29

PK

8

4

OT

0

0

TSH

8

9

TOTAL

103

91

PCT.

100.0

44.4

AT EDMONTON		SCO					NING (		AT NASHV 02 Mar '2			SCO					NING (	
08 Feb '20	NSH 2	@ EDN	13			Leo	n Drai	saitl	@ NSF	13			Conno	r McD	David			
14 Jan '20	NSH 2	@ EDN	14			Josh	Archi	bald										
OILERS	GP	G	A	P	+/-	PIM	PP	SH	PREDATO	DC	GP	G	A	Р	+/-	PIM	PP	SH
Leon Draisaitl	3	8	2	10	5	0	4	0	Nick Boni		3	2	1	3	-1	0	0	0
Connor McDavid	3	1	8	9	0	4	0	0	Roman Jo		3	1	1	2	2	0	0	Č
Ryan Nugent-Hopkins		1	5	6	4	0	0	0	Craig Sm		3	1	1	2	0	2	0	0
Josh Archibald	3	2	1	3	1	0	0	0	Matt Duc		3	0	2	2	1	0	0	0
Kailer Yamamoto	3	1	2	3	4	2	0	0	Colin Bla		3	1	0	1	-1	0	0	0
Darnell Nurse	3	0	3	3	1	4	0	0	Filip Fors		3	1	0	1	-2	0	0	0
Oscar Klefbom	2	0	3	3	0	0	0	0	Calle Jarr		2	1	0	1	-2	0	0	0
Alex Chiasson	3	1	1	2	0	0	1	0	Mikael Gr		3	0	1	1	-1	6	0	(
Zack Kassian	2	1	0	1	-2	0	0	0	Rocco Gri		3	0	1	1	-1	2	0	(
Ethan Bear	3	0	1	1	3	2	0	0	Dan Ham		3	0	1	1	1	0	0	0
Tyler Ennis	1	0	1	1	2	2	0	0	Rvan Joha		3	0	1	1	-1	0	0	C
Gaetan Haas	3	0	0	0	0	0	0	0	Kyle Turri		3	0	1	1	0	0	0	C
Caleb Jones	3	0	0	0	3	0	0	0	Yannick V		2	0	1	1	3	2	0	(
Adam Larsson	3	0	0	0	2	0	0	0	Viktor Arv		3	0	0	0	-2	0	0	Č
Riley Sheahan	3	0	0	0	-2	0	0	0	Mattias E		3	0	0	0	-6	2	0	Ö
Matt Benning	2	0	0	0	-2	0	0	0	Dante Fal		3	0	0	0	-2	2	0	Č
Sam Gagner	2	0	0	0	-2	2	0	0	Colton Si		2	0	0	0	-1	0	0	C
Jujhar Khaira	2	0	0	0	0	0	0	0	Jarred Tin		2	0	0	0	-2	2	0	Č
Kris Russell	2	0	0	0	-1	0	0	0	Yakov Tre		2	0	0	0	0	0	0	Č
Andreas Athanasiou	1	0	0	0	-1	0	0	0	Alexandre		1	0	0	0	0	0	0	Č
Tyler Benson	1	0	0	0	0	0	0	0	Ryan Ellis		1	0	0	0	-2	0	0	C
James Neal	1	0	0	0	0	2	0	0	,		_	-	-	-	_	-	-	
Joakim Nygard	1	0	0	0	0	0	0	0										
Patrick Russell	1	0	0	0	0	0	0	0										
OILERS GOALTENDERS	;	GP		М	IN		W-I	-OT	GA	SA		SV			GAA		9	SV%
Mike Smith	-	3			79			-0-0	7	91		84			2.35			.923
PREDATORS GOALTEN	DERS	GP		M	IN		W-I	L-OT	GA	SA		SV			GAA		,	SV%
Juuse Saros		2		(	68		0-	-1-0	3	40		37		2	2.64			.925
Pekka Rinne		2		1	10		0-	-2-0	11	62		51		(	5.02			.823





### **NEW JERSEY DEVILS**

Prudential Center 25 Lafayette St. Newark, NJ 07102 0: 973-757-6100, F: 973-757-6399

Website: www.nhl.com/devils PR Website: www.njdevilspr.com

Twitter: @NJDevils PR Twitter: @NJDevilsPR Arena Capacity: 16,514

#### **EDMONTON OILERS VS NEW JERSEY DEVILS**

YEARLY RECO	RD 19	979-8	80 TO 2	2019	-20						AT F	DMONTON				ΔТ	NEW	IFRS	FV	
SEASON	GP	W	- 1	Т	OTL	GF	GA	PTS	PCT.	W	n' L	T OTL	GF	GA	W	ľ		OTL	GF	GA
1979-80	4	2	2	Ö	0.2	15	13	4	0.500	2	ō	0 0	10	5	0	2	0	0	5	8
1980-81	4	ō	3	1	Õ	10	14	1	0.125	0	ĭ	1 0	6	7	Õ	2	Ö	Õ	4	7
1981-82	8	5	2	Î	Ŏ	41	32	11	0.688	3	- Î	0 0	23	16	2	ī	ĭ	Ŏ	18	16
1982-83	3	3	0	0	0	19	8	6	1.000	1	0	0 0	10	4	2	0	0	0	9	4
1983-84	3	2	0	1	0	21	11	5	0.833	1	0	1 0	16	7	1	0	0	0	5	4
1984-85	3	2	1	0	0	9	9	4	0.667	1	0	0 0	4	2	1	1	0	0	5	7
1985-86	3	3	0	0	0	16	12	6	1.000	2	0	0 0	10	8	1	0	0	0	6	4
1986-87	3	2	1	0	0	16	14	4	0.667	1	0	0 0	7	4	1	1	0	0	9	10
1987-88	3	1	2	0	0	20	19	2	0.333	1	1	0 0	15	13	0	1	0	0	5	6
1988-89	3	1	2	0	0	5	7	2	0.333	0	1	0 0	2	4	1	1	0	0	3	3
1989-90	3	0	1	2	0	9	12	2	0.333	0	1	1 0	7	10	0	0	1	0	2	2
1990-91	3	2	1	0	0	11	9	4	0.667	0	1	0 0	2	5	2	0	0	0	9	4
1991-92	3	1	1	1	0	8	8	3	0.500	0	1	1 0	3	5	1	0	0	0	5	3
1992-93	2	1	<u>l</u>	0	0	7	9	2	0.500	1	0	0 0	6	4	0	ļ	0	0	<u>l</u>	5
1993-94	2	0	1	1	0	5	8	1	0.250	0	0	1 0	3	3	0	1	0	0	2	5
1994-95	_	_	_	_	_	_				NOT PL			_			_	_	_	_	
1995-96	2	2	0	0	0	5	2	4	1.000	1	0	0 0	2	1	1	0	0	0	3	1
1996-97	2	0	2	0	0	3	9	0	0.000	0	Ţ	0 0	2	3	0	_ į_	0	0	<u>I</u>	6
1997-98	2	0	I	Ĭ	0	3	5	I	0.250	0	0	1 0	<u> </u>	Į.	0	Ĭ	0	0	2	4
1998-99	2	ļ	Ţ	0	0	5	6	2	0.500	0	Ţ	0 0	Ĭ	4	I	0	0	0	4	2
1999-00	I	1	0	0	0	3	Ţ	2	1.000	0	0	0 0	0	0	1	0	0	0	3	1
2000-01	I	0	0	0	1	5	6	<u>l</u>	0.500	0	0	0 1	5	6	0	0	0	0	0	0
2001-02	2	0	1	Ţ	0	4	5	1	0.250	0	I	0 0	I	2	0	0	_ I	0	3	3
2002-03 2003-04		1	0	0	0	6	3	2	1.000 0.500	0	0	0 0	0	0	0	0	0	0	<u>6</u> 2	3
	1	0	0	U	1		3	1		NOT PL		0 0	U	0	U	0	U	_1_		
2004-05 2005-06	1	0	0	0	1	1	2	1	0.500	) NOT PL ()	.A1 	0 0	0	0	0	0	0	1	1	2
2006-07	1	U	U	U	1	1		1		NOT PL		0 0	U	U	U	U	U	1_	1	
2007-08	1	0	1	0	0	1	3	0	0.000	0	AI 1	0 0	1	3	0	0	0	0	0	0
2008-09	1	1	0	0	0	2	1	2	1.000	0	0	0 0	0	0	1	0	0	0	2	1
2009-10	1	1	0	0	0	2	0	2	1.000	1	0	0 0	2	0	0	0	0	0	0	0
2010-11	1	0	0	0	1	3	4	1	0.500	0	0	0 0	0	0	0	0	0	1	3	4
2011-12	1	0	0	Ö	1	1	2	1	0.500	ŏ	ŏ	0 1	1	2	ő	0	0	0	Õ	0
2012-13		U		U						NOT PL		J 1			- 0	U		- 0		
2013-14	2	1	0	0	1	6	6	3	0.750	1	0	0 0	5	4	0	0	0	1	1	2
2014-15	2	î	ĭ	Ö	0	2	3	2	0.500	Ô	ĭ	0 0	0	2	ĭ	0	0	0	2	2
2015-16	2	1	1	0	0	6	3	2	0.500	ĭ	0	0 0	5	1	0	ĭ	0	Õ	<u> </u>	2
2016-17	2	2	0	Õ	0	5	3	4	1.000	i	0	0 0	3	2	1	0	0	0	2	1
2017-18	2	2	ŏ	Ŏ	ő	9	5	4	1.000	1	ŏ	0 0	6	3	ĵ	Ŏ	ő	Ŏ	3	2
2018-19	2	0	2	0	0	5	11	Ó	0.000	0	ĺ	0 0	3	6	Ō	1	0	Õ	2	5
2019-20	2	2	0	Ŏ	Ö	7	3	4	1.000	Ĩ	Ō	0 0	4	Ö	1	Ō	Ö	Ö	4	3
1979-2020	84	41	28	ğ	Ğ	298	271	97	0.577	20	13	6 2	166	137	21	15	3	4	133	134
NJD 1982-2020	68	34	21	7	6	232	212	81	0.596	15	11	5 2	127	109	19	10	2	4		103
COL 1979-1982	16	7	7	2	0	66	59	16	0.500	5	2	1 0	39	28	2	5	1	0	27	31

<sup>\*</sup> Franchise in Denver, Colorado from 1979-80 to 1981-82. Moved to New Jersey for 1982-83 season



# **EDMONTON OILERS VS NEW JERSEY DEVILS**

# 2019-20 RESULTS & STATISTICS

<b>AT EDMONTON</b>	SCORE	WINNING GOAL	AT NEW JERSEY	SCORE	WINNING GOAL
08 Nov '19	NJD 0 @ EDM 4	Leon Draisaitl	10 Oct '19 **	EDM 4 @ NJD 3	Leon Draisaitl

OILERS	GP	G	A	P	+/-	PIM	PP	SH	DEVILS		GP	G	A	P	+/-	PIM	PP	SH
Ryan Nugent-Hopkins	2	0	4	4	1	0	0	0	Nikita Guse	V	2	1	0	1	1	0	0	0
Connor McDavid	2	1	2	3	0	0	1	0	Kyle Palmie		2	1	0	1	2	0	0	0
Leon Draisaitl	2	2	0	2	0	0	0	0	Damon Sev	erson	2	1	0	1	-1	0	0	0
James Neal	2	2	0	2	0	0	1	0	Jesper Brat	t	2	0	1	1	0	0	0	0
Alex Chiasson	1	1	1	2	1	2	1	0	Taylor Hall		2	0	1	1	2	0	0	0
Joel Persson	2	0	2	2	1	0	0	0	Nico Hischi		2	0	1	1	2	0	0	0
Gaetan Haas	2	1	0	1	0	0	0	0	Connor Car		1	0	1	1	2	0	0	0
Matt Benning	2	0	1	1	1	0	0	0	Will Butche		2	0	0	0	-1	0	0	0
Zack Kassian	2	0	1	1	1	0	0	0	Blake Colei		2	0	0	0	-1	4	0	0
Oscar Klefbom	2	0	1	1	1	2	0	0	Jack Hughe		2	0	0	0	0	2	0	0
Darnell Nurse	2	0	1	1	-1	4	0	0	Mirco Muel		2	0	0	0	-1	0	0	0
Kris Russell	2	0	1	1	1	0	0	0	Wayne Sim		2	0	0	0	-2	0	0	0
Ethan Bear	2	0	0	0	-1	0	0	0	P.K. Subbar		2	0	0	0	-1	2	0	0
Markus Granlund	2	0	0	0	0	0	0	0	Sami Vatar		2	0	0	0	0	0	0	0
Jujhar Khaira	2	0	0	0	0	0	0	0	Miles Wood		2	0	0	0	-3	2	0	0
Patrick Russell	2	0	0	0	1	0	0	0	Pavel Zach		2	0	0	0	-1	2	0	0
Riley Sheahan	2	0	0	0	0	0	0	0	Travis Zaja		2	0	0	0	-3	0	0	0
Josh Archibald	1	0	0	0	0	0	0	0	Jesper Bog		1	0	0	0	-1	0	0	0
Tomas Jurco	1	0	0	0	-1	2	0	0	Andy Green		1	0	0	0	0	0	0	0
Joakim Nygard	1	0	0	0	0	0	0	0	Kevin Roon	ey	1	0	0	0	1	0	0	0
OILERS GOALTENDERS		GP		MI	IN		W-I	OT	GA	SA		SV			GAA		,	SV%
Mikko Koskinen		2		12	24		2-	-0-0	3	60		57			1.45			.950
DEVILS GOALTENDERS		GP		MI	IN		W-I	OT	GA	SA		SV			GAA		,	SV%
Mackenzie Blackwood		1		6	35		0-	-0-1	3	22		19		2	2.77			.864
Cory Schneider		1		6	60		0-	-1-0	4	32		28		4	4.00			.875
GOALS BY PERIOD	1		2	3		ОТ	1	OTAL	SHOTS BY P	ERIOD	1	2			3	ОТ	T	OTAL
Oilers	1		4	2		0		7	Oilers		10	27	,	1	5	2		54
Devils	1		1	1		0		3	Devils		15	24		1	-	3		60
POWERPLAY				PPG		ATT		PCT.	PENALTY KI	LLING				P	K	TSH		PCT.
Oilers				3		6		50.0	Oilers						6	6	1	0.00
Devils				0		6		0.0	Devils						3	6		50.0

Julei 2	1	4		U	/	Ollera	10	21	10		54
Devils	1	1	1	0	3	Devils	15	24	18	3	60
POWERPLAY			PPG	ATT	PCT.	PENALTY KILLING			PK	TSH	PCT.
)ilers			3	6	50.0	Oilers			6	6	100.0
Devils			0	6	0.0	Devils			3	6	50.0





### **NEW YORK ISLANDERS**

Barclays Center 620 Atlantic Ave. Brooklyn, NY 11217 0: 917-618-6100 Arena Capacity: 15,795 Home of the Nassay Veter

Home of the Nassau Veterans Memorial Coliseum  $1255\,$ 

Hempstead Turnpike Uniondale, NY 11553 O: 516-231-4848

Website: www.nhl.com/islanders

Twitter: @NYIslanders PR Twitter: @NYIslandersPR Arena Capacity: 13,900

### **EDMONTON OILERS VS NEW YORK ISLANDERS**

YEARLY REC	ORD 19	979-8	0 TO	2019	-20						AT I	EDMO	итпи			٨٦	r NEW	VNDI	( 191 /	ANDER	c
SEASON	GP	W	L	т	OTL	GF	GA	PTS	PCT.	W	L		OTL	GF	GA	W	L		v isl <i>i</i> OTL	GF	.S GA
1979-80	4	2	1	i	011	19	17	5	0.625	2	Ō	0	011	12	8	0	ī	i	012	7	9
1980-81	4	0	2	2	0	15	21	2	0.025	0	2	0	0	2	8	0	0	2	0	13	13
1981-82	3	1	1	1	ŏ	12	12	3	0.500	1	0	0	0	4	3	0	1	1	Õ	8	9
1982-83	3	0	3	0	0	8	14	0	0.000	0	2	0	0	6	10	0	1	0	0	2	4
1983-84	3	0	3	0	0	10	17	0	0.000	0	1	0	0	2	4	0	2	0	0	8	13
1984-85	3	2	Õ	ĭ	Ŏ	16	12	5	0.833	ĭ	Ô	ĭ	Õ	9	7	ĭ	0	Õ	Õ	7	5
1985-86	3	1	Õ	2	Ö	14	12	4	0.667	Î	Õ	Ō	Õ	6	4	Ō	Ö	2	Õ	8	8
1986-87	3	2	0	1	0	13	6	5	0.833	1	0	1	0	10	4	1	0	0	0	3	2
1987-88	3	1	2	0	0	11	9	2	0.333	1	0	0	0	5	1	0	2	0	0	6	8
1988-89	3	2	1	0	Ō	11	8	4	0.667	2	Ō	0	Ō	8	3	Ō	1	0	0	3	5
1989-90	3	1	0	2	0	15	10	4	0.667	0	0	1	0	5	5	1	0	1	0	10	5
1990-91	3	3	0	0	0	11	3	6	1.000	2	0	0	0	5	2	1	0	0	0	6	1
1991-92	3	3	0	0	0	13	7	6	1.000	2	0	0	0	9	5	1	0	0	0	4	2
1992-93	3	0	2	1	0	8	16	1	0.167	0	0	1	0	5	5	0	2	0	0	3	11
1993-94	2	1	0	1	0	9	5	3	0.750	1	0	0	0	5	1	0	0	1	0	4	4
1994-95									DID	NOT PL	AY										
1995-96	2	1	1	0	0	4	3	2	0.500	1	0	0	0	4	1	0	1	0	0	0	2
1996-97	2	1	1	0	0	2	8	2	0.500	1	0	0	0	1	0	0	1	0	0	1	8
1997-98	2	0	1	1	0	5	7	1	0.250	0	1	0	0	1	3	0	0	1	0	4	4
1998-99	1	1	0	0	0	4	2	2	1.000	0	0	0	0	0	0	1	0	0	0	4	2
1999-00	2	1	0	1	0	8	6	3	0.750	0	0	1	0	4	4	1	0	0	0	4	2
2000-01	1	0	1	0	0	2	4	0	0.000	0	1	0	0	2	4	0	0	0	0	0	0
2001-02	1	0	1	0	0	1	4	0	0.000	0	0	0	0	0	0	0	1	0	0	1	4
2002-03	2	0	2	0	0	4	9	0	0.000	0	1	0	0	2	5	0	1	0	0	2	4
2003-04	1	0	1	0	0	2	3	0	0.000	0	0	0	0	0	0	0	1	0	0	2	3
2004-05										NOT PL											
2005-06	1	0	0	0	1	2	3	1	0.500	0	0	0	0	0	0	0	0	0	1	2	3
2006-07			_	_						NOT PL		_	_				_	_	_		
2007-08	1	_ ļ	0	0	0	4	0	2	1.000	1	0	0	0	4	0	0	0	0	0	0	0
2008-09	I_	1	0	0	0	3	2	2	1.000	Ţ	0	0	0	3	2	0	0	0	0	0	0
2009-10	I	0	1	0	0	1	3	0	0.000	0	0	0	0	0	0	0	1	0	0		3
2010-11	1	1	0	0	0	2	1	2	1.000	I	0	0	0	2	1	0	0	0	0	0	0
2011-12	1	0	1	0	0	1	4	0	0.000	0	0	0	0	0	0	0	1	0	0	1	4
2012-13	0	- 1	1	0	0	-	-	0		NOT PL		0	0	2	0	0	- 1	0	0	0	
2013-14	2	<u> </u>	<u> </u>	0	0	5	5	2	0.500	<u>I</u>	0	0	0	3	2	0	1	0	0	2	3
2014-15 2015-16	2	1 1	<u></u>	0	0	74	5 9	2	0.500 0.500	1 1	0	0	0	<u>5</u> 3	2	0	<u>1</u> 1	0	0	2	3
2015-16		<u>l</u> 1	1 1	-	-		7	2	0.500	1	1	_	_	J 1		1				4	3
2016-17	2	2	0	0	0	5 4	2	4	1.000	0	0	0	0	2	4	<u>I</u> 1	0	0	0	2	1
2017-18	2	<u></u>	1	0	0	6	8	2	0.500	<u>1</u>	0	0	0	4	3	0	1	0	0	2	5
2010-19	1	1	0	0	0	5	2	2	1.000	1	0	0	0	5	2	0	0	0	0	0	0
1979-2020	79	34	30	14	1	266	266	83	0.525	25	9	5	0	139	105	9	21	9	1	127	161
10/0-2020	13	34	30	14	- 1	200	200	03	0.323	23	J	J	U	100	103	J	41	J		141	101



# **EDMONTON OILERS VS NEW YORK ISLANDERS**

2010 20	DECILITE	O CTATICTICC
71119-71	KESIII IS	& STATISTICS

AT EDMONTON		SCO	RE			WINI	IING 0	GOAL	<b>AT NEW YO</b> 08 Oct '19	RK ISLAND	ERS EDM 5	SCO @ NY				WINN Ja	IING ( ames	
OILERS	GP	G	A	Р	+/-	PIM	PP	SH	ISLANDERS		GP	G	A	Р	+/-	PIM	PP	SH
James Neal	1	4	0	4	1	0	2	0	Anthony Be	auvillier	1	1	0	1	0	2	0	1
Connor McDavid	1	0	3	3	0	0	0	0	Matt Martir	1	1	1	0	1	0	0	0	0
Leon Draisaitl	1	0	2	2	0	0	0	0	Casey Cizik	as	1	0	1	1	0	2	0	0
Zack Kassian	1	1	0	1	1	2	0	0	Noah Dobso	n	1	0	1	1	1	0	0	0
Tomas Jurco	1	0	1	1	2	0	0	0	Leo Komaro	V	1	0	1	1	0	0	0	0
Oscar Klefbom	1	0	1	1	1	0	0	0	Josh Bailey		1	0	0	0	0	0	0	0
Darnell Nurse	1	0	1	1	-1	0	0	0	Mathew Ba	rzal	1	0	0	0	0	0	0	0
Ethan Bear	1	0	0	0	-1	2	0	0	Derick Bras	sard	1	0	0	0	-2	0	0	0
Matt Benning	1	0	0	0	1	0	0	0	Cal Clutter	ouck	1	0	0	0	1	0	0	0
Markus Granlund	1	0	0	0	-1	0	0	0	Michael Da	l Colle	1	0	0	0	-1	0	0	0
Gaetan Haas	1	0	0	0	-1	0	0	0	Jordan Eber	le	1	0	0	0	-1	0	0	0
Juihar Khaira	1	0	0	0	0	0	0	0	Nick Leddy		1	0	0	0	1	0	0	0
Ryan Nugent-Hopkins	1	0	0	0	1	0	0	0	Anders Lee		1	0	0	0	-1	0	0	0
Joakim Nygard	1	0	0	0	-1	0	0	0	Scott Mayfi	eld	1	0	0	0	-2	0	0	0
Joel Persson	1	0	0	0	2	0	0	0	Brock Nelso	n	1	0	0	0	0	6	0	0
Patrick Russell	1	0	0	0	0	0	0	0	Adam Pelec	:h	1	0	0	0	-1	0	0	0
Kris Russell	1	0	0	0	1	0	0	0	Ryan Puloc	k	1	0	0	0	0	0	0	0
Riley Sheahan	1	0	0	0	0	0	0	0	Devon Toew	'S	1	0	0	0	-1	0	0	0
OILERS GOALTENDERS		GP		М	IN		W-I	L-OT	GA	SA		SV			GAA			SV%
Mikko Koskinen		1			60			-0-0	2	27		25			2.00			.926
ISLANDERS GOALTENDE	RS	GP		М	IN		W-I	L-OT	GA	SA		SV			GAA		9	SV%
Thomas Greiss		1			31		0-	-0-0	1	8		7			1.92			.875
Semyon Varlamov		1			29		0-	-1-0	4	19		15			3.34			.789
GOALS BY PERIOD	1		2	3	}	ОТ	1	TOTAL	SHOTS BY P	FRIOD	1	•	2		3	ОТ	Tſ	OTAL
Oilers	2		2	1		0		5	Oilers	05	13	1	_		3	0		27
Islanders	1		0	1		0		2	Islanders		6	1:	_		0	0		27
POWERPLAY				PPG	ì	ATT		PCT.	PENALTY KI	LLING				P	K	TSH		PCT.
Oilers				2	-	5		40.0	Oilers						2	2		0.00
				0		2		0.0	Islanders						3	5		60.0





### **NEW YORK RANGERS**

Madison Square Garden 2 Pennsylvania Plaza, 14th Floor New York, NY 10121

0: 212-465-6486

Website: www.nhl.com/rangers Twitter: @NYRangers PR Twitter: @NYRStatsInfo

Arena Capacity: 18,006

# **EDMONTON OILERS VS NEW YORK RANGERS**

											AT	EDMO	NTON			P	T NEV	V YOR	K RA	NGERS	S
SEASON	GP	W	L	T	OTL	GF	GA	PTS	PCT.	W	L	T	OTL	GF	GA	W	L	T	OTL	GF	GA
1979-80	4	1	3	0	0	9	22	2	0.250	1	1	0	0	6	8	0	2	0	0	3	14
1980-81	4	1	2	1	0	14	19	3	0.375	0	2	0	0	5	12	1	0	1	0	9	7
1981-82	3	3	0	0	0	18	10	6	1.000	1	0	0	0	8	4	2	0	0	0	10	6
1982-83	3	3	0	0	0	15	4	6	1.000	2	0	0	0	8	2	1	0	0	0	7	2
1983-84	3	2	1	0	0	16	11	4	0.667	0	1	0	0	2	3	2	0	0	0	14	8
1984-85	3	1	1	1	0	15	12	3	0.500	1	0	1	0	8	4	0	1	0	0	7	8
1985-86	3	1	2	0	0	9	11	2	0.333	0	1	0	0	4	5	1	1	0	0	5	6
1986-87	3	3	0	Ö	Ö	20	14	6	1.000	2	Ō	Õ	Õ	12	8	î	Ō	Ö	Ö	8	6
1987-88	3	2	ĭ	Ŏ	Ö	15	14	4	0.667	ī	Õ	Õ	Ö	7	2	- Î	1	Ö	Ö	8	12
1988-89	3	2	1	0	Õ	15	10	4	0.667	1	1	0	0	12	9	1	0	0	0	3	1
1989-90	3	0	2	ĭ	Õ	8	12	i	0.167	Ô	1	Õ	Ŏ	3	4	Ô	ĭ	ĭ	Ŏ	5	8
1990-91	3	ĭ	1	î	Ö	9	9	3	0.500	ĭ	î	Ö	ŏ	7	7	ő	0	î	Ŏ	2	2
1991-92	2	1	1	0	0	5	6	2	0.500	Ô	1	0	0	1	3	1	0	0	0	4	3
1992-93	2	î	i	Ŏ	Õ	4	4	2	0.500	Õ	1	Õ	Ŏ	Ō	1	î	Ö	ŏ	Ŏ	4	3
1993-94	2	Ô	1	ĭ	Ö	4	6	1	0.250	Õ	î	Õ	ŏ	3	5	Ô	Ö	ĭ	Ŏ	i	ĭ
1994-95										NOT PL	ΔΥ	-	-				-	-	_		
1995-96	2	1	1	0	0	7	9	2	0.500	0	1	0	0	3	8	1	0	0	0	4	1
1996-97	2	1	0	1	0	7	6	3	0.750	1	Ō	0	0	3	2	0	0	1	Õ	4	4
1997-98	2	0	0	2	0	5	5	2	0.500	0	0	1	0	3	3	0	0	1	0	2	2
1998-99	2	0	2	0	0	3	5	0	0.000	0	1	0	0	1	2	0	1	0	0	2	3
1999-00	2	Ö	0	1	1	2	3	2	0.500	Ö	Ō	1	Õ	1	1	0	0	Õ	1	1	2
2000-01	1	0	1	0	0	3	4	0	0.000	0	0	0	0	0	0	0	1	0	0	3	4
2001-02	1	1	0	0	0	4	1	2	1.000	1	0	0	0	4	1	0	Ō	0	0	0	0
2002-03	1	0	1	Ö	0	2	5	0	0.000	Ō	0	0	0	0	0	Ö	1	0	ő	2	5
2003-04	1	1	0	0	0	5	4	2	1.000	0	0	0	0	0	0	1	0	0	0	5	4
2003-04			- 0	U	- 0	J				NOT PL		U	U	- 0	U		U	U			
2005-06	1	0	0	0	1	4	5	1	0.500	0	0	0	0	0	0	0	0	0	1	4	5
2006-07		- 0	- 0	- 0						NOT PL		- 0	- 0	- 0	- 0	- 0	- 0	- 0			
2007-08	1	1	0	0	0	3	2	2	1.000	1	0	0	0	3	2	0	0	0	0	0	0
2008-09	1	î	Ö	ő	Ö	3	2	2	1.000	Ô	Ö	Ö	ŏ	Õ	0	ĭ	Ö	Ö	Ŏ	3	2
2009-10	î	0	1	0	0	2	4	0	0.000	0	1	0	0	2	4	0	0	0	0	0	0
2010-11	1	0	1	Ö	Ŏ	2	8	ő	0.000	0	0	0	0	0	0	Ö	1	ŏ	ő	2	8
2011-12	1	ĭ	0	Ö	0	2	0	2	1.000	1	Õ	0	Õ	2	0	0	0	0	0	0	0
2012-13				-						NOT PL	ΔΥ	-	-				-	-	_		
2013-14	2	1	1	0	0	2	6	2	0.500	0	1	0	0	0	5	1	0	0	0	2	1
2014-15	2	1	1	Ö	0	3	3	2	0.500	0	1	0	Õ	0	2	1	0	0	0	3	i
2015-16	2	1	1	0	0	9	9	2	0.500	1	0	0	0	7	5	0	1	0	0	2	4
2016-17	2	0	2	0	0	4	8	0	0.000	0	ĭ	0	0	1	3	0	1	0	0	3	5
2017-18	2	0	2	0	0	4	7	ő	0.000	0	1	0	0	2	3	0	1	0	0	2	4
2018-19	2	2	0	0	0	5	3	4	1.000	1	0	0	0	3	2	1	0	0	0	2	1
2019-20	2	2	0	0	0	11	6	4	1.000	1	0	0	0	7	5	1	0	0	0	4	1
1979-2020	78	36	31	ğ	2	268	269	83	0.532	17	18	3	ŏ	128	125	19	13	6	2	140	144

PK

5

4

PCT.

100.0

50.0

TSH

5

8



### **EDMONTON OILERS VS NEW YORK RANGERS**

# 2019-20 RESULTS & STATISTICS

0ilers

Rangers

**POWERPLAY** 

\* Overtime \*\* Shootout

AT EDMONTON		SCO	RE		WIN	NING (	GOAL	AT NEW YO	ORK RANGE	RS	SCO	RE			WINN	IING (	GOAL
31 Dec '19	NYR 5 @	@ EDN	Л 7		Josh	Archi	bald	12 Oct '19	)	EDM 4	@ NYF	R 1			Conno	r McD	avid
OILERS	GP	G	A	P +/	- PIM	PP	SH	RANGERS		GP	G	A	Р	+/-	PIM	PP	SH
Ryan Nugent-Hopkins	2	1	4	5	1 2	0	0	Artemi Par	narin	2	1	3	4	0	0	0	0
Leon Draisaitl	2	3	1	4 -	1 0	1	0	Ryan Stron	ne	2	1	2	3	3	4	0	0
James Neal	2	3	1	4	2 2	2	0	Adam Fox		2	0	2	2	0	0	0	0
Oscar Klefbom	2	1	3	4	2 0	0	0	Kaapo Kak	ko	2	1	0	1	-1	0	0	0
Connor McDavid	2	1	2	3	3 2	1	0	Chris Kreid		2	1	0	1	0	0	0	0
Ethan Bear	2	0	2	2	3 0	0	0	Marc Staa	1	2	1	0	1	0	0	0	0
Jujhar Khaira	2	0	2	2	0 2	0	0	Mika Zibar		2	1	0	1	-4	0	0	0
Josh Archibald	2	1	0		0 0	0	0	Tony DeAn		2	0	1	1	-2	0	0	0
Kailer Yamamoto	1	1	0	1	0 0	0	0	Brady Skie		2	0	1	1	2	0	0	0
Zack Kassian	2	0	1		2 2	0	0	Pavel Buch		2	0	0	0	-4	0	0	0
Darnell Nurse	2	0	1		1 0	0	0	Jesper Fas		2	0	0	0	2	0	0	0
Rilev Sheahan	2	0	1	1 -		0	0	Brett Howo		2	0	0	0	0	4	0	0
Joakim Nygard	2	0	0	0 -		0	0	Greg McKe		2	0	0	0	-1	0	0	0
Kris Russell	2	0	0	0 -		0	0	Brendan S		2	0	0	0	0	0	0	0
Matt Benning	1	0	0	•	1 0	0	0	Jacob Trou		2	0	0	0	0	0	0	0
Alex Chiasson	1	0	0		0 0	0	0	Lias Ander		1	0	0	0	0	0	0	0
Sam Gagner	1	0	0	0 -		0	0	Filip Chytil		1	0	0	0	0	2	0	0
Markus Granlund	1	0	0		0 0	0	0	Steven Fog		1	0	0	0	-1	0	0	0
Gaetan Haas	1	0	0		0 0	0	0	Libor Haiel		1	0	0	0	0	0	0	0
Tomas Jurco	1	0	0		1 0	0	0	Brendan L		1	0	0	0	0	2	0	0
William Lagesson	1	0	0	0 -		0	0	Ryan Linds		1	0	0	0	-1	4	0	0
Adam Larsson	1	0	0	0 -		0	0	ityan Linu	Ricii	1	U	U	U	-1	4	U	U
Joel Persson	1	0	0		0	0	0										
JUE! 1 6133011	1	U	U	U	J 0	U	U										
OILERS GOALTENDERS		GP		MIN			L-OT	GA	SA		SV			GAA			sv%
Mike Smith		1		60		1	-0-0	1	21		20			1.00			.952
Mikko Koskinen		1		60		1	-0-0	5	33		28			5.00			.848
RANGERS GOALTENDER	S	GP		MIN		W-	L-OT	GA	SA		SV			GAA		,	sv%
Henrik Lundqvist		2		83		0	-1-0	3	32		29		:	2.17			.906
Alexandar Georgiev		1		35		0	-1-0	6	24		18		1	0.20			.750
GOALS BY PERIOD	1		2	3	OT	,	TOTAL	SHOTS BY I	1		2		3	ОТ	T	DTAL	
	-												<b>3</b>		- 11		
Oilers	3		4	4	0		11	Oilers		19	1				0		58
Rangers	1		1	4	0		6	Rangers		16	1	/	2	1	0		54

PPG

4

0

ATT

8

5

PCT.

50.0

0.0

0ilers

Rangers

PENALTY KILLING





# **OTTAWA SENATORS**

Canadian Tire Centre 1000 Palladium Drive Ottawa, ON K2V 1A5

0: 613-599-0100, F: 613-599-5562 Website: www.nhl.com/senators

Twitter: @Senators PR Twitter: @Media\_Sens Arena Capacity: 18,652

#### **EDMONTON OILERS VS OTTAWA SENATORS**

# YEARLY RECORD 1992-93 TO 2019-20

TEARLE REG	0110	JU2 U	0.0	2010	, 20						AT	EDMO	NTON					AT O	TTAWA		
SEASON	GP	W	- 1	Т	OTL	GF	GA	PTS	PCT.	W	Ĺ	T	OTL	GF	GA	W	L	T	OTL	GF	GA
1992-93	2	ï	ī	Ö	0	7	5	2	0.500	ï	ō	Ö	0	5	2	0	ī	Ö	0	2	3
1993-94	2	0	2	0	0	8	11	0	0.000	0	1	0	0	5	7	0	1	0	0	3	4
1994-95				_						NOT PI	LAY				•		_				
1995-96	2	2	0	0	0	6	3	4	1.000	1	0	0	0	3	1	1	0	0	0	3	2
1996-97	2	2	0	0	0	9	2	4	1.000	1	0	0	0	5	2	1	0	0	0	4	0
1997-98	2	2	Ō	Ō	Ö	6	2	4	1.000	1	Ō	Ō	Ö	5	2	Ī	Ō	0	Ö	1	0
1998-99	2	0	0	2	0	3	3	2	0.500	0	0	1	0	2	2	0	0	1	0	1	1
1999-00	2	1	0	1	0	7	5	3	0.750	1	0	1	0	7	5	0	0	0	0	0	0
2000-01	2	2	0	0	0	9	4	4	1.000	1	0	0	0	4	1	1	0	0	0	5	3
2001-02	1	1	0	0	0	4	1	2	1.000	0	0	0	0	0	0	1	0	0	0	4	1
2002-03	2	0	2	0	0	0	4	0	0.000	0	1	0	0	0	2	0	1	0	0	0	2
2003-04	2	1	0	1	0	6	4	3	0.750	1	0	0	0	3	1	0	0	1	0	3	3
2004-05									DID	NOT PI	LAY										
2005-06	1	0	1	0	0	3	5	0	0.000	0	1	0	0	3	5	0	0	0	0	0	0
2006-07	1	0	0	0	1	3	4	1	0.500	0	0	0	0	0	0	0	0	0	1	3	4
2007-08										) Not Pi	LAY										
2008-09	2	0	2	0	0	4	7	0	0.000	0	1	0	0	2	3	0	1	0	0	2	4
2009-10	2	0	1	0	1	4	8	1	0.250	0	1	0	0	1	4	0	0	0	1	3	4
2010-11	2	1	1	0	0	7	6	2	0.500	0	1	0	0	3	5	1	0	0	0	4	1
2011-12	2	1	1	0	0	6	8	2	0.500	0	1	0	0	2	5	1	0	0	0	4	3
2012-13										NOT PI	LAY										
2013-14	2	2	0	0	0	6	3	4	1.000	1	0	0	0	3	2	1	0	0	0	3	1
2014-15	2	0	1	0	1	5	11	1	0.250	0	0	0	1	3	4	0	1	0	0	2	7
2015-16	2	1	1	0	0	8	6	2	0.500	0	1	0	0	1	4	1	0	0	0	7	2
2016-17	2	0	2	0	0	3	7	0	0.000	0	1	0	0	0	2	0	1	0	0	3	5
2017-18	2	1	1	0	0	7	8	2	0.500	0	1	0	0	1	6	1	0	0	0	6	2
2018-19	2	1	0	0	1	7	6	3	0.750	0	0	0	1	3	4	1	0	0	0	4	2
2019-20	1	0	1	0	0	2	5	0	0.000	0	1	0	0	2	5	0	0	0	0	0	0
1992-2020	44	19	17	4	4	130	128	46	0.523	8	11	2	2	63	74	11	6	2	2	67	54



# **EDMONTON OILERS VS OTTAWA SENATORS**

# 2019-20 RESULTS & STATISTICS

AT EDMONTON 04 Dec '19	OTT 5	SCORE WINNING GOAL AT OTTAWA TT 5 @ EDM 2 Tyler Ennis									SCO	RE			WINN	IING	GOAL	
OILERS	GP	G	Α	Р	+/-	PIM	PP	SH	SENATORS		GP	G	A	Р	+/-	PIM	PP	SH
Sam Gagner	1	0	2	2	0	0	0	0	Tyler Ennis		1	1	2	3	3	0	0	0
Jujhar Khaira	1	1	0	1	0	2	0	0	Connor Bro	wn	1	1	1	2	2	0	0	0
Oscar Klefbom	1	1	0	1	-4	0	1	0	Vladislav N	amestnikov	1	1	1	2	0	2	0	0
Leon Draisaitl	1	0	1	1	-2	2	0	0	Chris Tierne	ev	1	0	2	2	2	0	0	0
James Neal	1	0	1	1	-2	0	0	0	Artem Anis	imov	1	1	0	1	2	0	1	0
Josh Archibald	1	0	0	0	-2	0	0	0	Anthony Du	clair	1	1	0	1	1	0	0	0
Ethan Bear	1	0	0	0	1	0	0	0	Dylan DeMe		1	0	1	1	2	2	0	0
Alex Chiasson	1	0	0	0	0	0	0	0	Ron Hainse		1	0	1	1	3	2	0	0
Markus Granlund	1	0	0	0	0	0	0	0	Colin White		1	0	1	1	-1	0	0	0
Gaetan Haas	1	0	0	0	0	0	0	0	J.C. Beaudi		1	0	0	0	-1	0	0	0
Adam Larsson	1	0	0	0	-4	2	0	0	Mark Borov	/iecki	1	0	0	0	-1	0	0	0
Connor McDavid	1	0	0	0	-2	0	0	0	Logan Brov	/n	1	0	0	0	0	0	0	0
Darnell Nurse	1	0	0	0	1	0	0	0	Thomas Ch		1	0	0	0	0	2	0	0
Joakim Nygard	1	0	0	0	0	0	0	0	Maxime La		1	0	0	0	1	0	0	0
Joel Persson	1	0	0	0	0	0	0	0	Jean-Gabri		1	0	0	0	0	0	0	0
Patrick Russell	1	0	0	0	-1	0	0	0	Nick Paul		1	0	0	0	0	0	0	0
Kris Russell	1	0	0	0	0	0	0	0	Brady Tkac	huk	1	0	0	0	1	2	0	0
Riley Sheahan	1	0	0	0	0	0	0	0	Nikita Zaits	sev	1	0	0	0	1	2	0	0
OILERS GOALTENDERS		GP		М	IN		W-L	OT	GA	SA		SV			GAA		,	SV%
Mike Smith		1			28		0-	-0-0	2	13		11			4.24			.846
Mikko Koskinen		1			32			1-0	3	12		9			5.68			.750
SENATORS GOALTENDER	S	GP		М	IN		W-L	OT	GA	SA		SV			GAA			SV%
Craig Anderson		1			60		1-	-0-0	2	26		24		2	2.01			.923
GOALS BY PERIOD	1		2	3	}	OT	Т	OTAL	SHOTS BY P	ERIOD	1	:	2		3	OT	T	OTAL
Oilers	1		1	0	)	0		2	Oilers		10	(	)		7	0		26
Senators	0		3	2	)	0		5	Senators		4	1	L	1	0	0		25
POWERPLAY				PPG	ì	ATT		PCT.	PENALTY KI	LLING				P	K	TSH		PCT.
Oilers				1		7		14.3	Oilers						1	2		50.0
Senators				1		2		50.0	Senators						6	7		85.7





# PHILADELPHIA FLYERS

Wells Fargo Center 3601 S. Broad St. Philadelphia, PA 19148 0: 215-465-4500

Website: www.nhl.com/flyers Twitter: @NHLFlyers Arena Capacity: 19,306

### **EDMONTON OILERS VS PHILADELPHIA FLYERS**

											AT I	EDMO	NTON				AT I	PHILA	DELP	HIA	
SEASON	GP	W	L	T	OTL	GF	GA	PTS	PCT.	W	L	T	OTL	GF	GA	W	L	T	OTL	GF	GA
1979-80	4	0	3	1	0	11	17	1	0.125	0	1	1	0	5	7	0	2	0	0	6	10
1980-81	4	2	2	0	0	13	15	4	0.500	1	1	0	0	7	4	1	1	0	0	6	11
1981-82	3	2	1	0	0	16	17	4	0.667	2	0	0	0	14	9	0	1	0	0	2	8
1982-83	3	1	2	0	0	9	14	2	0.333	0	1	0	0	2	4	1	1	0	0	7	10
1983-84	3	0	2	1	0	9	12	1	0.167	0	1	1	0	6	8	0	1	0	0	3	4
1984-85	3	0	3	0	0	11	17	0	0.000	0	1	0	0	2	5	0	2	0	0	9	12
1985-86	3	2	1	0	0	9	9	4	0.667	2	0	0	0	6	4	0	1	0	0	3	5
1986-87	3	1	2	0	0	9	11	2	0.333	1	0	0	0	6	4	0	2	0	0	3	7
1987-88	3	2	1	0	0	14	7	4	0.667	2	0	0	0	13	4	0	1	0	0	1	3
1988-89	3	ī	Ō	2	Ö	8	6	4	0.667	0	Ö	ĭ	Õ	1	1	ĭ	Ô	ĭ	Ö	7	5
1989-90	3	2	ĭ	0	Ö	8	9	4	0.667	2	Õ	Õ	Õ	7	4	Õ	1	Ô	Ö	Ť	5
1990-91	3	3	0	0	0	16	10	6	1.000	1	0	0	0	5	4	2	0	0	0	11	6
1991-92	3	ĭ	2	Õ	Õ	10	13	2	0.333	î	Õ	Õ	Õ	4	2	0	2	Õ	Õ	6	11
1992-93	2	Ô	1	1	ŏ	2	6	1	0.250	Ô	Õ	ĭ	Ö	2	2	Ö	1	ŏ	ŏ	ŏ	4
1993-94	2	2	0	0	0	5	2	4	1.000	1	0	0	0	3	1	1	0	0	0	2	1
1994-95										NOT PLA			-	- 0		_					
1995-96	2	1	1	0	0	4	9	2	0.500	1	0	0	0	3	2	0	1	0	0	1	7
1996-97	2	0	2	0	0	8	11	0	0.000	0	1	0	0	4	6	0	1	0	0	4	5
1997-98	2	0	2	0	0	3	9	ő	0.000	0	1	Ö	0	1	3	0	1	Ö	Ö	2	6
1998-99	2	0	0	2	0	5	5	2	0.500	0	Ô	1	0	3	3	0	0	1	0	2	2
1999-00	1	1	0	0	0	3	2	2	1.000	0	0	0	0	0	0	1	0	0	0	3	2
2000-01	2	0	2	0	0	2	6	0	0.000	0	1	0	0	2	4	0	1	0	0	0	2
2001-02	1	1	0	0	0	3	2	2	1.000	0	0	0	0	0	0	1	0	0	0	3	2
2002-03	1	0	0	1	0	2	2	1	0.500	0	0	1	0	2	2	0	0	0	Ö	0	0
2002-03	1	1	0	0	Ö	3	0	2	1.000	0	0	0	0	0	0	1	0	Ö	Ö	3	0
2003-04	1		U	U	U	J	- 0			NOT PLA		U	U	U	U		U	U	U		
2005-06	1	1	0	0	0	3	2	2	1.000	0	0	0	0	0	0	1	0	0	0	3	2
2006-07	-			_						NOT PLA	Ϋ́					-		_	_		
2007-08	1	1	0	0	0	5	3	2	1.000	1	0	0	0	5	3	0	0	0	0	0	0
2008-09	1	1	0	0	0	5	4	2	1.000	0	0	0	0	0	0	1	0	0	0	5	4
2009-10	- Î	î	Õ	Õ	Ö	ĭ	Ó	2	1.000	ĭ	Õ	Õ	Õ	ĭ	Õ	Õ	Õ	Õ	Õ	Ö	0
2010-11	- Î	Ō	1	0	Ö	- Î	4	0	0.000	Ō	Ö	0	Ŏ	Ō	Ö	Ö	1	Ö	Ŏ	1	4
2011-12	- Î	1	0	0	0	2	0	2	1.000	1	0	0	0	2	0	0	0	0	0	0	0
2012-13			-							NOT PLA			-		-						
2013-14	2	0	1	0	1	5	8	1	0.250	0	0	0	1	3	4	0	1	0	0	2	4
2014-15	2	1	i	0	0	6	8	2	0.500	1	0	0	0	5	4	0	1	0	0	1	4
2015-16	2	2	0	0	0	8	2	4	1.000	î	0	Ö	0	4	2	1	0	Ö	Ö	4	0
2016-17	2	1	ĭ	0	0	11	9	2	0.500	1	0	0	0	6	3	0	1	Ö	0	5	6
2017-18	2	0	2	0	0	3	6	0	0.000	0	1	0	0	2	4	0	1	0	0	ĭ	2
2017-10	2	1	0	0	ĭ	8	6	3	0.750	1	Ō	0	0	4	1	0	Ō	0	ĭ	4	5
2019-20	1	1	0	0	0	6	3	2	1.000	1	0	0	0	6	3	0	0	0	0	0	0
1979-2020	78	34	34	8	2	247	266	78	0.500	22	9	6	1	136	107	12	25	2	1	111	159



# **EDMONTON OILERS VS PHILADELPHIA FLYERS**

### 2019-20 RESULTS & STATISTICS

<b>AT EDMONTON</b> 16 Oct '19	PHI 3	SCOI @ EDM		F	Ryan	WINI Nuger	NING 6 nt-Hop		AT PHILADELPH			SCOI	RE			WINN	IING (	GOAI
OILERS	GP	G	A	Р.	+/-	PIM	PP	SH	FLYERS		GP	G	A	Р	+/-	PIM	PP	SI
Connor McDavid	1	1	4	5	3	0	0	0	Jakub Vora	acek	1	2	1	3	-1	0	2	(
Leon Draisaitl	1	2	1	3	3	0	1	0	Claude Gi	OUX	1	0	2	2	-1	0	0	(
Ryan Nugent-Hopkins	1	1	1	2	1	0	1	0	Oskar Lind	lblom	1	1	0	1	-2	0	0	(
Oscar Klefbom	1	0	2	2	2	0	0	0	Justin Bra	un	1	0	1	1	-2	0	0	(
Ethan Bear	1	1	0	1	0	2	0	0	Sean Cout	urier	1	0	1	1	-1	2	0	(
Brandon Manning	1	1	0	1	1	0	0	0	Ivan Provo	rov	1	0	1	1	0	0	0	(
Zack Kassian	1	0	1	1	3	0	0	0	Connor Bu	nnaman	1	0	0	0	0	0	0	(
James Neal	1	0	1	1	1	0	0	0	Shayne Go	stisbehere	1	0	0	0	-1	0	0	(
Kris Russell	1	0	1	1	2	0	0	0	Robert Ha	gg	1	0	0	0	0	0	0	(
Josh Archibald	1	0	0	0	0	0	0	0	Kevin Hay	es	1	0	0	0	-1	0	0	(
Matt Benning	1	0	0	0	1	0	0	0	Travis Kon	ecny	1	0	0	0	-1	0	0	(
Alex Chiasson	1	0	0	0	1	0	0	0	Scott Laug		1	0	0	0	0	0	0	(
Markus Granlund	1	0	0	0	0	4	0	0	Matt Niska		1	0	0	0	-2	0	0	(
Tomas Jurco	1	0	0	0	0	0	0	0	Tyler Pitlic	k	1	0	0	0	0	0	0	(
Jujhar Khaira	1	0	0	0	-1	0	0	0	Michael R	affl	1	0	0	0	-1	0	0	(
Darnell Nurse	1	0	0	0	0	2	0	0	Travis San	heim	1	0	0	0	-1	0	0	(
Patrick Russell	1	0	0	0	-1	2	0	0	Carsen Tw	arynski	1	0	0	0	0	2	0	(
Riley Sheahan	1	0	0	0	-1	0	0	0	James var	Riemsdyk	1	0	0	0	-1	0	0	(
OILERS GOALTENDERS		GP		MII	N		W-I	_NT	GA	SA		SV			GAA			SV%
Mikko Koskinen		1		60				-0-0	3	52		49			3.00			.942
FLYERS GOALTENDERS		GP		MII	N		W-I	OT	GA	SA		SV			GAA		,	SV%
Brian Elliott		1		23	3		0-	0-0-	2	8		6			5.21			.750
Carter Hart		1		3	5		0-	1-0	4	14		10		(	6.95			.714
GOALS BY PERIOD	1		2	3		ОТ	1	OTAL	SHOTS BY	PERIOD	1		2		3	OT	TI	OTAL
Oilers	2		3	1		0		6	Oilers		8	10			4	0		22
Flyers	1		0	2		0		3	Flyers		16	11		2		0		52
POWERPLAY				PPG		ATT		PCT.	PENALTY K	ILLING				PI	(	TSH		PCT.
Oilers				2		2		0.00	Oilers					4	1	6		66.7
Flyers				2		6		33.3	Flyers						)	2		0.0





### **PITTSBURGH PENGUINS**

PPG Paints Arena 1001 Fifth Ave. Pittsburgh, PA 15219

0: 412-642-1300, F: 412-255-1980 Website: www.nhl.com/penguins

Twitter: @penguins PR Twitter: @PenguinsPR Arena Capacity: 18,387

# **EDMONTON OILERS VS PITTSBURGH PENGUINS**

YEARLY REC	ORD 19	979-8	о то :	2019	<b>1-20</b>																
											AT	EDMO	NOTI				AT	PITTS	SBURG	ЗH	
SEASON	GP	W	L	T	OTL	GF	GA	PTS	PCT.	W	L	T	OTL	GF	GA	W	L	T	OTL	GF	GA
1979-80	4	3	1	0	0	22	12	6	0.750	2	0	0	0	13	5	1	1	0	0	9	7
1980-81	4	2	1	1	0	20	18	5	0.625	1	0	1	0	11	10	1	1	0	0	9	8
1981-82	3	3	0	0	0	22	8	6	1.000	2	0	0	0	18	7	1	0	0	0	4	1
1982-83	3	2	1	0	0	21	14	4	0.667	1	0	0	0	7	2	1	1	0	0	14	12
1983-84	3	3	0	0	0	23	8	6	1.000	2	0	0	0	14	6	1	0	0	0	9	2
1984-85	3	1	1	1	0	12	10	3	0.500	1	0	0	0	6	3	0	1	1	0	6	7
1985-86	3	2	1	0	0	17	13	4	0.667	1	1	0	0	9	10	1	0	0	0	8	3
1986-87	3	2	1	0	0	10	9	4	0.667	1	0	0	0	4	2	1	1	0	0	6	7
1987-88	3	3	0	0	0	17	8	6	1.000	2	0	0	0	11	4	1	0	0	0	6	4
1988-89	3	2	1	0	0	15	12	4	0.667	0	1	0	0	4	7	2	0	0	0	11	5
1989-90	3	1	2	0	0	8	12	2	0.333	1	1	0	0	5	6	0	1	0	0	3	6
1990-91	3	2	1	0	0	15	14	4	0.667	1	0	0	0	7	5	1	1	0	0	8	9
1991-92	3	1	2	0	0	14	14	2	0.333	1	0	0	0	5	3	0	2	0	0	9	11
1992-93	3	2	1	0	0	11	11	4	0.667	1	1	0	0	6	7	1	0	0	0	5	4
1993-94	2	1	1	0	0	8	7	2	0.500	1	0	0	0	5	3	0	1	0	0	3	4
1994-95										NOT PL	.AY										
1995-96	2	0	2	0	0	8	10	0	0.000	0	1	0	0	4	5	0	1	0	0	4	5
1996-97	2	1	1	0	0	7	7	2	0.500	1	0	0	0	5	2	0	1	0	0	2	5
1997-98	2	1	1	0	0	6	7	2	0.500	1	0	0	0	4	3	0	1	0	0	2	4
1998-99	2	1	0	1	0	6	3	3	0.750	1	0	0	0	4	1	0	0	1	0	2	2
1999-00	2	0	1	1	0	4	5	1	0.250	0	1	0	0	2	3	0	0	1	0	2	2
2000-01	1	0	1	0	0	2	5	0	0.000	0	0	0	0	0	0	0	1	0	0	2	5
2001-02	1	0	1	0	0	0	1	0	0.000	0	1	0	0	0	1	0	0	0	0	0	0
2002-03	1	0	0	0	1	3	4	1	0.500	0	0	0	0	0	0	0	0	0	_1_	3	4
2003-04	1	1	0	0	0	4	3	2	1.000	1	0	0	0	4	3	0	0	0	0	0	0
2004-05										NOT PL	.AY										
2005-06	1	1	0	0	0	3	1	2	1.000	0	0	0	0	0	0	1	0	0	0	3	1
2006-07										NOT PL	.AY										
2007-08	1	0	1	0	0	2	4	0	0.000	0	_1_	0	0	2	4	0	0	0	0	0	0
2008-09	1	0	1	0	0	4	5	0	0.000	0	0	0	0	0	0	0	1	0	0	4	5
2009-10	1	0	1	0	0	2	3	0	0.000	0	_1_	0	0	2	3	0	0	0	0	0	0
2010-11	1	0	1	0	0	1	5	0	0.000	0	0	0	0	0	0	0	_1_	0	0	1	5
2011-12	1	1	0	0	0	2	1	2	1.000	1	0	0	0	2	1	0	0	0	0	0	0
2012-13										NOT PL											
2013-14	2	l_	1	0	0	6	6	2	0.500	1	0	0	0	4	3	0	1	0	0	2	3
2014-15	2	0	2	0	0	4	8	0	0.000	0	_1_	0	0	0	2	0	1	0	0	4	6
2015-16	2	1	1	0	0	4	4	2	0.500	0	1	0	0	1	2	1	0	0	0	3	2
2016-17	2	0	1	0	1	5	7	1	0.250	0	0	0	1	2	3	0	1	0	0	3	4
2017-18	2	0	1	0	<u>l</u>	3	5	1	0.250	0	1	0	0	2	3	0	0	0	1_	1	2
2018-19	2	0	1	0	1	6	9	1	0.250	0	0	0	1	5	6	0	1	0	0	1	3
2019-20	2	1	1	0	0	4	6	2	0.500	1	0	0	0	2	5	1	0	0	0	2	1
1979-2020	80	39	33	4	4	321	279	86	0.538	25	12	1	2	170	130	15	20	3	2	151	149



### **EDMONTON OILERS VS PITTSBURGH PENGUINS**

### 2019-20 RESULTS & STATISTICS

<b>AT EDMONTON</b> 20 Dec '19	PIT 5	SCO @ EDN					NING 6 d McC		AT PITTSBI 02 Nov '19		EDM 2	SCO @ PIT					IING I n Drai	
OILERS	GP	G	A	Р	+/-	PIM	PP	SH	PENGUINS Zach Aston-Reese Marcus Pettersson		GP	G	A	Р	+/-	PIM	PP	SH
Leon Draisaitl	2	1	0	1	-4	0	0	0	Zach Astor	ı-Reese	2	0	2	2	3	0	0	0
Zack Kassian	2	1	0	1	0	2	0	0	Marcus Pet	tersson	2	0	2	2	2	0	0	0
Colby Cave	1	1	0	1	1	0	0	0	Bryan Rust		2	0	2	2	0	0	0	0
Riley Sheahan	1	1	0	1	1	0	0	1	Kris Letans		2	1	0	1	-3	0	1	0
Ethan Bear	2	0	1	1	1	0	0	0	Jared McCa		2	1	0	1	1	0	0	0
Darnell Nurse	2	0	1	1	0	2	0	0	Brandon Ta	nev	2	1	0	1	1	0	0	0
Josh Archibald	1	0	1	1	1	0	0	0	Joseph Bla	ndisi	1	1	0	1	1	2	0	0
Matt Benning	1	0	1	1	1	4	0	0	Brian Dum	oulin	1	1	0	1	1	0	0	1
Markus Granlund	1	0	1	1	1	0	0	0	Chad Ruhy	vedel	1	1	0	1	1	0	0	0
Alex Chiasson	2	0	0	0	0	0	0	0	Teddy Blue	ger	2	0	1	1	0	0	0	0
Sam Gagner	2	0	0	0	-2	0	0	0	Evgeni Mal		2	0	1	1	-1	2	0	0
Gaetan Haas	2	0	0	0	0	0	0	0	Dominik Ka		1	0	1	1	2	0	0	0
Juihar Khaira	2	0	0	0	0	2	0	0	Alex Galche	envuk	2	0	0	0	-1	0	0	0
Oscar Klefbom	2	0	0	0	-3	0	0	0	Jake Guent	zel	2	0	0	0	-3	0	0	0
Connor McDavid	2	0	0	0	-2	0	0	0	Jack Johns	on	2	0	0	0	1	0	0	0
James Neal	2	0	0	0	-5	0	0	0	John Marin	0	2	0	0	0	2	4	0	0
Ryan Nugent-Hopkins	2	0	0	0	-1	0	0	0	Dominik Si	mon	2	0	0	0	0	0	0	0
Kris Russell	2	0	0	0	1	0	0	0	Nick Bjugs	tad	1	0	0	0	0	2	0	0
Caleb Jones	1	0	0	0	0	0	0	0	Sidney Cro	sby	1	0	0	0	-1	0	0	0
Adam Larsson	1	0	0	0	0	0	0	0	Patric Horn	ıqvist	1	0	0	0	0	0	0	0
Joakim Nygard	1	0	0	0	0	2	0	0	Sam Laffer	tv	1	0	0	0	0	0	0	0
Joel Persson	1	0	0	0	0	0	0	0	Juuso Riiko	la	1	0	0	0	1	0	0	0
Patrick Russell	1	0	0	0	1	0	0	0	Justin Schi	ıltz	1	0	0	0	-1	0	0	0
OILERS GOALTENDERS		GP		МІ	N		W-I	OT	GA	SA		SV			GAA			SV%
Mike Smith		2		12				1-0	5	77		72			2.46			.935
PENGUINS GOALTENDE	RS	GP		MI	N		W-I	OT	GA	SA		SV			GAA		,	SV%
Tristan Jarry		1		6	0		1-	0-0	2	28		26			2.00			.929
Matt Murray		1		6	3		0-	-0-1	2	28		26			1.92			.929
GOALS BY PERIOD	1		2	3		ОТ	1	OTAL	SHOTS BY F	PERIOD	1		2		3	ОТ	T	OTAL
Oilers	0		3	0		1		4	Oilers		18	10	6	1	6	6		56
Penguins	2		1	3		0		6	Penguins		27	2	3	2	7	1		78
POWERPLAY				PPG		ATT		PCT.	PENALTY KI	LLING				P	K	TSH		PCT.
Oilers				0		4		0.0	Oilers						5	6		83.3
Penguins				1		6		16.7	Penguins						4	4	1	00.0





### **SAN JOSE SHARKS**

SAP Center at San Jose 525 W. Santa Clara St. San Jose, CA 95113

0: 408-287-7070, F: 408-999-5797 Website: www.nhl.com/sharks

Twitter: @SanJoseSharks PR Twitter: @SanJoseSharksPR Arena Capacity: 17,562

### **EDMONTON OILERS VS SAN JOSE SHARKS**

#### YEARLY RECORD 1992-93 TO 2019-20

											AT	EDMO	NTON				I	AT SAI	N JOSE	:	
SEASON	GP	W	L	T	OTL	GF	GA	PTS	PCT.	W	L	T	OTL	GF	GA	W	L	T	OTL	GF	GA
1991-92	7	3	3	1	0	29	28	7	0.500	3	0	1	0	22	11	0	3	0	0	7	17
1992-93	7	5	2	0	0	26	18	10	0.714	3	0	0	0	14	3	2	2	0	0	12	15
1993-94	6	2	2	2	0	16	17	6	0.500	2	0	1	0	11	8	0	2	1	0	5	9
1994-95	5	3	2	0	0	17	16	6	0.600	2	1	0	0	12	9	1	1	0	0	5	7
1995-96	5	3	1	1	0	20	13	7	0.700	1	0	1	0	5	3	2	1	0	0	15	10
1996-97	6	4	2	0	0	21	13	8	0.667	2	1	0	0	9	6	2	1	0	0	12	7
1997-98	5	3	2	0	0	17	11	6	0.600	2	1	0	0	10	5	1	1	0	0	7	6
1998-99	4	2	1	1	0	16	14	5	0.625	1	1	0	0	8	7	1	0	1	0	8	7
1999-00	4	1	1	1	1	5	6	4	0.500	0	1	1	0	1	2	1	0	0	1	4	4
2000-01	4	0	1	3	0	8	13	3	0.375	0	0	2	0	5	5	0	1	1	0	3	8
2001-02	4	1	2	0	1	11	13	3	0.375	1	1	0	0	4	4	0	1	0	1	7	9
2002-03	4	1	1	2	0	13	13	4	0.500	1	0	1	0	5	4	0	1	1	0	8	9
2003-04	4	2	1	1	0	13	8	5	0.625	1	1	0	0	6	4	1	0	1	0	7	4
2004-05									DID	NOT PL	.AY										
2005-06	4	3	1	0	0	10	10	6	0.750	2	0	0	0	5	3	1	1	0	0	5	7
2006-07	4	2	2	0	0	10	14	4	0.500	1	1	0	0	7	9	1	1	0	0	3	5
2007-08	4	3	1	0	0	8	8	6	0.750	1	1		0	3	5	2	0	0	0	5	3
2008-09	4	1	3	0	0	7	12	2	0.250	0	2	0	0	2	6	1	1	0	0	5	6
2009-10	4	1	2	0	1	12	14	3	0.375	1	0	0	1	9	6	0	2	0	0	3	8
2010-11	4	1	3	0	0	10	14	2	0.250	0	2	0	0	4	10	1	1	0	0	6	4
2011-12	4	2	2	0	0	9	9	4	0.500	1	1	0	0	4	4	1	1	0	0	5	5
2012-13	3	0	1	0	2	8	13	2	0.333	0	1	0	1	6	10	0	0	0	1	2	3
2013-14	5	1	4	0	0	11	18	2	0.200	1	2	0	0	6	8	0	2	0	0	5	10
2014-15	5	2	3	0	0	13	17	4	0.400	1	1	0	0	3	4	1	2	0	0	10	13
2015-16	4	2	1	0	1	11	11	5	0.625	1	1	0	0	4	6	1	0	0	1	7_	5
2016-17	5	3	1	0	1	16	13	7	0.700	1	1	0	0	6	7	2	0	0	1	10	6
2017-18	4	1	2	0	1	14	18	3	0.375	1	0	0	1	8	7	0	2	0	0	6	11
2018-19	5	1	4	0	0	14	25	2	0.200	0	3	0	0	8	15	1	1	0	0	6	10
2019-20	3	1	2	0	0	11	14	2	0.333	0	1	0	0	3	6	1	1	0	0	8	8
1991-2020	127	54	53	12	8	376	393	128	0.504	30	24	7	3	190	177	24	29	5	5	186	216

PK

4

TSH

8 5 PCT.

87.5

80.0



### **EDMONTON OILERS VS SAN JOSE SHARKS**

### 2019-20 RESULTS & STATISTICS

**POWERPLAY** 

0ilers

Sharks

PPG

1

ATT

5

8

PCT.

20.0

12.5

PENALTY KILLING

0ilers

Sharks

AT EDMONTON	SCORE	WINNING GOAL	AT SAN JOSE	SCORE	WINNING GOAL
06 Feb '20	SJS 6 @ EDM 3	Stefan Noesen	19 Nov '19	EDM 5 @ SJS 2	Jujhar Khaira
			12 Nov '19	EDM 3 @ SJS 6	Barclay Goodrow

OILERS	GP	G	A	Р	+/-	PIM	PP	SH	SHARKS		GP	G	Α	P	+/-	PIM	PP	SH
Connor McDavid	3	2	3	5	0	2	0	0	Timo Meier		3	3	2	5	0	0	0	(
Darnell Nurse	3	0	4	4	0	2	0	0	Brent Burns		3	1	3	4	1	2	0	(
Sam Gagner	2	2	1	3	2	0	0	0	Erik Karlsson	n	3	0	4	4	5	0	0	(
Leon Draisaitl	3	1	2	3	-1	2	0	0	Barclay Good	drow	3	2	1	3	0	5	0	(
Zack Kassian	3	2	0	2	-1	4	0	0	Evander Kan	ne .	3	2	1	3	2	2	1	(
Ethan Bear	3	1	1	2	0	0	0	0	Kevin Laban	С	3	2	1	3	5	0	0	(
Oscar Klefbom	3	0	2	2	-2	6	0	0	Joe Thornton	1	3	0	3	3	2	0	0	(
Jujhar Khaira	3	1	0	1	0	0	0	0	Logan Coutu	ıre	2	0	3	3	3	0	0	(
James Neal	2	1	0	1	-4	0	1	0	Brenden Dill	on	3	0	2	2	4	2	0	(
Markus Granlund	1	1	0	1	1	0	0	0	Radim Sime	k	3	0	2	2	-4	0	0	(
Riley Sheahan	3	0	1	1	1	0	0	0	Marcus Sore	nsen	3	0	2	2	1	0	0	(
Gaetan Haas	2	0	1	1	1	0	0	0	Patrick Marl	eau	3	1	0	1	2	2	0	(
Joakim Nygard	2	0	1	1	0	2	0	0	Tomas Hertl		2	1	0	1	0	2	0	(
Kris Russell	2	0	1	1	1	0	0	0	Maxim Letur	10V	1	1	0	1	0	0	0	(
Patrick Russell	1	0	1	1	0	0	0	0	Stefan Noes	en	1	1	0	1	1	0	0	(
Kailer Yamamoto	1	0	1	1	0	0	0	0	Melker Karls	son	3	0	1	1	-3	2	0	(
Josh Archibald	3	0	0	0	1	0	0	0	Marc-Edoua	rd Vlasic	3	0	1	1	3	0	0	(
Matt Benning	3	0	0	0	-2	0	0	0	Tim Heed		1	0	1	1	2	0	0	(
Alex Chiasson	3	0	0	0	-1	0	0	0	Alexander Tr	ue	1	0	1	1	1	0	0	(
Ryan Nugent-Hopkins	3	0	0	0	-7	2	0	0	Dylan Gamb	rell	3	0	0	0	-3	0	0	(
Tyler Benson	1	0	0	0	-1	0	0	0	Mario Ferrar	0	2	0	0	0	-5	2	0	(
Caleb Jones	1	0	0	0	1	0	0	0	Noah Gregor		1	0	0	0	-2	0	0	(
William Lagesson	1	0	0	0	-1	0	0	0	Lukas Radil		1	0	0	0	0	0	0	(
Adam Larsson	1	0	0	0	-2	0	0	0										
Brandon Manning	1	0	0	0	-1	15	0	0										
OILERS GOALTENDERS		GP		N	IIN		W_I	-OT	GA	SA		SV			GAA		,	sv%
Mikko Koskinen		2			20			-1-0	8	66		58			4.00			.879
Mike Smith		1			60			-1-0	6	25		19			6.00			.760
SHARKS GOALTENDERS		GP		N	IIN		W_I	OT	GA	SA		SV			GAA			sv%
Aaron Dell		1			60			-0-0	3	31		28			3.02			.903
Martin Jones		2		I	20		1.	-1-0	8	53		45		,	4.00			.849
GOALS BY PERIOD	1		2		3	ОТ	1	OTAL	SHOTS BY PE	RIOD	1		2		3	ОТ	TO	DTAL
Oilers	5		2		1	0		11	Oilers		30	27			7	0		84
Sharks	6		4		1	0		14	Sharks		41	27			3	0		91
	•					J		4.1	onano			21			-	U		0 1





# ST. LOUIS BLUES

Enterprise Center 1401 Clark Ave. at Brett Hull Way St. Louis, MO 63103

0: 314-622-2500, F: 314-622-2582 Website: www.nhl.com/blues

Twitter: @StLouisBlues Arena Capacity: 17,400

### **EDMONTON OILERS VS ST. LOUIS BLUES**

YEARLY RECORD 1979-80 TO 2019-20

											AT	EDMON					Α		LOUIS		
SEASON	GP	W	Ļ	Ţ	OTL	GF	GA	PTS	PCT.	W	Ļ	T O		GF	GA	W	Ļ		OTL	GF	GA
1979-80	4	0	3	1	0	11	16	1	0.125	0	1	1	0	8	11	0	2	0	0	3	5
1980-81	4	1_	2	1	0	22	18	3	0.375	1	1	0	0	13	8	0	1	1	0	9	10
1981-82	3	3	0	0	0	19	11	6	1.000	1	0	0	0	8	6	2	0	0	0	11	5
1982-83	3	2	0	1	0	15	12	5	0.833	1	0	1	0	8	7	1	0	0	0	7	5
1983-84	3	1	2	0	0	13	20	2	0.333	0	1	0	0	1	7	1	1	0	0	12	13
1984-85	3	3	0	0	0	20	9	6	1.000	2	0	0	0	12	7	1	0	0	0	8	2
1985-86	3	1	1	1	0	14	15	3	0.500	1	0	0	0	6	3	0	1	1	0	8	12
1986-87	3	3	0	0	0	15	5	6	1.000	2	0	0	0	11	3	1	0	0	0	4	2
1987-88	3	3	0	0	0	17	11	6	1.000	1	0	0	0	5	2	2	0	0	0	12	9
1988-89	3	3	0	0	0	14	9	6	1.000	2	0	0	0	10	7	1	0	0	0	4	2
1989-90	3	2	0	1	0	17	13	5	0.833	1	0	0	0	8	6	1	0	1	0	9	7
1990-91	3	0	3	0	0	5	11	0	0.000	0	2	0	0	4	9	0	1	0	0	1	2
1991-92	3	1	1	1	0	9	8	3	0.500	1	0	1	0	7	5	0	1	0	0	2	3
1992-93	3	0	2	1	0	6	15	1	0.167	0	1	0	0	1	5	0	1	1	0	5	10
1993-94	4	0	4	0	0	12	19	0	0.000	0	2	0	0	3	7	0	2	0	0	9	12
1994-95	4	2	2	0	0	10	16	4	0.500	2	0	0	0	9	7	0	2	0	0	1	9
1995-96	4	1	3	0	0	14	17	2	0.250	0	2	0	0	6	11	1	1	0	0	8	6
1996-97	4	2	2	0	Ō	12	9	4	0.500	0	2	0	0	3	6	2	0	0	0	9	3
1997-98	4	4	0	0	0	11	2	8	1.000	2	0	0	0	4	1	2	0	0	0	7	1
1998-99	4	2	2	0	0	12	13	4	0.500	1	1	0	0	5	5	1	1	0	0	7	8
1999-00	4	0	2	1	ĭ	7	11	2	0.250	Ō	2	0	Ö	3	6	Ō	Õ	Ĭ	1	4	5
2000-01	4	2	2	0	0	11	12	4	0.500	2	0	0	0	8	3	0	2	0	0	3	9
2001-02	4	1	2	1	0	6	7	3	0.375	1	0	1	0	3	1	0	2	0	0	3	6
2002-03	4	î	2	î	Ö	12	11	3	0.375	î	1	Õ	Ö	6	2	Ö	ī	1	Õ	6	9
2003-04	4	- î	2	î	Ö	10	11	3	0.375	î	-Î	Õ	Õ	9	9	Ö	-î	î	Õ	1	2
2004-05						- 10				NOT PL	AY						-				
2005-06	4	1	2	0	1	14	13	3	0.375	0	1	0	1	6	9	1	1	0	0	8	4
2006-07	4	1	2	0	1	13	15	3	0.375	1	0	0	1	8	5	0	2	0	0	5	10
2007-08	4	3	1	0	0	15	13	6	0.750	1	1	0	0	7	7	2	0	0	0	8	6
2008-09	4	4	Ō	Õ	Ö	10	5	8	1.000	2	Ô	0	Ö	4	2	2	Ö	Ö	Õ	6	3
2009-10	4	1	3	Õ	Õ	9	14	2	0.250	0	2	0	Õ	3	9	ī	ĭ	0	Õ	6	5
2010-11	4	1	3	0	0	5	15	2	0.250	1	1	0	0	2	6	0	2	0	0	3	9
2011-12	4	1	3	Õ	ő	9	12	2	0.250	1	1	Ö	Ŏ	6	7	ő	2	ŏ	Ö	3	5
2012-13	3	1	2	0	Õ	5	7	2	0.333	Ô	î	0	0	0	3	1	1	Ö	0	5	4
2013-14	3	0	3	0	0	4	17	0	0.000	0	2	0	0	2	11	0	1	0	0	2	6
2014-15	3	0	2	0	ĭ	6	10	ĭ	0.167	ő	1	0	0	1	2	0	1	Ö	1	5	8
2015-16	3	ĭ	2	0	Ō	9	11	2	0.333	1	1	0	0	8	8	0	1	0	Ō	1	3
2016-17	3	3	0	0	0	8	4	6	1.000	î	0	0	0	3	1	2	0	0	0	5	3
2017-18	3	1	2	0	0	7	14	2	0.333	1	1	0	0	4	6	0	ĭ	Ö	0	3	8
2018-19	3	1	2	0	0	6	13	2	0.333	0	1	0	0	1	4	1	1	0	0	5	9
2019-20	3	1	2	0	0	7	9	2	0.333	1	1	0	0	6	7	0	1	0	0	1	2
1979-2020	140	59	66	11	4	441	473	133	0.475	33	31	4		22	231	26	35	7		219	242
1070 2020	170	00	00	• •	7	771	7/0	.00	0.470	00	01	7			201	20	00	,	_	210	272

47

34

PK

9

7

105

101

PCT.

81.8

87.5

0

0

**TSH** 

11

8

30

25

28

42



### **EDMONTON OILERS VS ST. LOUIS BLUES**

# 2019-20 RESULTS & STATISTICS

0ilers

Blues

Oilers

Blues

**POWERPLAY** 

3

1

0

4

4

**PPG** 

1

2

0

0

ATT

8

11

\* Overtime \*\* Shootout

AT EDMONTON 31 Jan '20 06 Nov '19	STL 2 @		14			Leo	NING On Drai	saitl	<b>AT ST. LOU</b> 18 Dec '19		EDM 1	SCOI @ STL		N	/lacke	WINN nzie Ma	IING ( acEad	
00 NOV 19	SILJ	& CDIA	1 2			Nube	11 1110	IIIas										
OILERS	GP	G	A	Р	+/-	PIM	PP	SH	BLUES		GP	G	A	Р	+/-	PIM	PP	SH
Leon Draisaitl	3	2	3	5	1	2	0	0	Alex Pietra	ngelo	3	1	3	4	-1	2	1	0
Zack Kassian	3	1	1	2	0	0	0	0	David Perr	on	3	1	2	3	0	0	0	0
Connor McDavid	3	1	1	2	-2	2	1	0	Jaden Sch	wartz	3	1	2	3	1	0	1	0
Ryan Nugent-Hopkins	3	0	2	2	2	2	0	0	Robert Tho	mas	3	2	0	2	-1	4	0	0
Josh Archibald	2	1	0	1	1	0	0	1	Brayden S	chenn	3	1	1	2	1	2	0	0
Caleb Jones	2	1	0	1	2	0	0	0	Tyler Bozal		2	1	1	2	1	0	0	1
James Neal	2	1	0	1	-3	0	0	0	Ryan O'Re	illv	3	0	2	2	1	0	0	0
Matt Benning	2	0	1	1	2	0	0	0	Ivan Barba		2	1	0	1	-1	0	0	1
Kailer Yamamoto	1	0	1	1	3	0	0	0		MacEacherr		1	0	1	0	0	0	0
Ethan Bear	3	0	0	0	-1	0	0	0	Vince Dun		3	0	1	1	2	0	0	0
Alex Chiasson	3	0	0	0	-2	4	0	0	Justin Fau		3	0	1	1	1	2	0	0
Sam Gagner	3	0	0	0	-1	0	0	0	Colton Par		3	0	1	1	0	0	0	0
Gaetan Haas	3	0	0	0	0	0	0	0	Zach Sanf		3	0	1	1	1	0	0	0
Juihar Khaira	3	0	0	0	-2	0	0	0	Carl Gunn		2	0	1	1	2	2	0	0
Oscar Klefbom	3	0	0	0	-2	6	0	0	Jay Bouwn		3	0	0	0	-1	0	0	0
Darnell Nurse	3	0	0	0	-2	2	0	0	Alexander		3	0	0	0	0	0	0	0
Adam Larsson	2	0	0	0	0	0	0	0	Sammy Bl		2	0	0	0	-1	0	0	0
Patrick Russell	2	0	0	0	-2	0	0	0	Jacob de la		2	0	0	0	-2	0	0	0
Kris Russell	2	0	0	0	0	2	0	0	Jordan Kyr		2	0	0	0	0	0	0	0
Riley Sheahan	2	0	0	0	-1	0	0	0	Oskar Sun		2	0	0	0	-1	2	0	0
Colby Cave	1	0	0	0	0	0	0	0	Robert Bor		1	0	0	0	0	0	0	0
Tomas Jurco	1	0	0	0	0	2	0	0	Troy Brouw		i	0	0	0	0	0	0	0
Brandon Manning	1	0	0	0	0	0	0	0	noy brown	CI .	-	U	U	U	U	U	U	U
Joakim Nygard	1	0	0	0	0	0	0	0										
OILERS GOALTENDERS	:	GP		М	IN		W_I	OT	GA	SA		SV			GAA			SV%
Mikko Koskinen	,	2			18			-1-0	4	76		72			2.04			.947
Mike Smith		1			59			-1-0	3	23		20			3.08			.870
BLUES GOALTENDERS		GP		М	IN		W-I	OT	GA	SA		SV			GAA		9	SV%
Jake Allen		3			78			-1-0	6	104		98			2.02			.942
GOALS BY PERIOD	1		2	3	}	ОТ	1	OTAL	SHOTS BY PERIOD		1		 <u>2</u>		3	ОТ	T	OTAL

7

9

PCT.

12.5

18.2

**Oilers** 

Blues

Oilers

Blues

PENALTY KILLING





### TAMPA BAY LIGHTNING

AMALIE Arena 401 Channelside Drive Tampa, FL 33602

0: 813-301-6500, F: 813-301-1480 Website: www.nhl.com/lightning PR Website: boltspr.tumblr.com

Twitter: @TBLightning Arena Capacity: 19,092

# **EDMONTON OILERS VS TAMPA BAY LIGHTNING**

VEVDIA	RECORD	1002	OT TO	2010 1	n

ILANLI NEO				-0.0							AT	EDMO	NTON				A1	TAM	IPA BA	Y	
SEASON	GP	W	L	T	OTL	GF	GA	PTS	PCT.	W	L	T	OTL	GF	GA	W	L	T	OTL	GF	GA
1992-93	4	2	2	0	0	8	13	4	0.500	2	0	0	0	6	4	0	2	0	0	2	9
1993-94	2	1	0	1	0	7	6	3	0.750	1	0	0	0	3	2	0	0	1	0	4	4
1994-95										NOT PL	AY										
1995-96	2	1	1	0	0	4	8	2	0.500	0	1	0	0	0	5	1	0	0	0	4	3
1996-97	2	1	0	1	0	5	3	3	0.750	1	0	0	0	3	1	0	0	1	0	2	2
1997-98	2	2	0	0	0	6	2	4	1.000	1	0	0	0	4	2	1	0	0	0	2	0
1998-99	2	1	1	0	0	5	3	2	0.500	0	1	0	0	1	2	1	0	0	0	4	1
1999-00	2	2	0	0	0	12	4	4	1.000	1	0	0	0	5	1	1	0	0	0	7	3
2000-01	1	1	0	0	0	5	4	2	1.000	0	0	0	0	0	0	1	0	0	0	5	4
2001-02	2	2	0	0	0	5	3	4	1.000	1	0	0	0	2	1	1	0	0	0	3	2
2002-03	1	0	1	0	0	2	3	0	0.000	0	0	0	0	0	0	0	1	0	0	2	3
2003-04	1	0	1	0	0	2	3	0	0.000	0	1	0	0	2	3	0	0	0	0	0	0
2004-05										NOT PL											
2005-06										NOT PL	AY										
2006-07	1	0	1	0	0	1_	3	0	0.000	0	1	0	0	1	3	0	0	0	0	0	0
2007-08	1	0	1	0	0	3	4	0	0.000	0	0	0	0	0	0	0	1	0	0	3	4
2008-09	1	1	0	0	0	5	3	2	1.000	1	0	0	0	5	3	0	0	0	0	0	0
2009-10	1	1	0	0	0	3	2	2	1.000	0	0	0	0	0	0	1	0	0	0	3	2
2010-11	1	1	0	0	0	4	3	2	1.000	1	0	0	0	4	3	0	0	0	0	0	0
2011-12	1	0	0	0	1	2	3	1	0.500	0	0	0	0	0	0	0	0	0	1	2	3
2012-13										NOT PL											
2013-14	2	1	1	0	0	7	7	2	0.500	1	0	0	0	5	3	0	1	0	0	2	4
2014-15	2	1	_1_	0	0	5	5	2	0.500	1	0	0	0	3	2	0	_1_	0	0	2	3
2015-16	2	0	2	0	0	6	9	0	0.000	0	1	0	0	2	3	0	1	0	0	4	6
2016-17	2	1	_ 1	0	0	4	6	2	0.500	1	0	0	0	3	2	0	_1_	0	0	_1_	4
2017-18	2	1	1	0	0	7	5	2	0.500	1	0	0	0	6	2	0	1_	0	0	1	3
2018-19	2	0	2	0	0	5	11	0	0.000	0	1	0	0	3	6	0	_1_	0	0	2	5
2019-20	1	0	1	0	0	1	3	0	0.000	0	0	0	0	0	0	0	1	0	0	1_	3
1992-2020	40	20	17	2	1	114	116	43	0.538	13	6	0	0	58	48	7	11	2	1	56	68





# **EDMONTON OILERS VS TAMPA BAY LIGHTNING**

2010 20	DECILITE	O CTATICTICC
71119-71	KESIII IS	& STATISTICS

AT EDMONTON		SCO	RE			WIN	IING G	OAL	AT TAMPA	BAY		SCO	RE			WINN	IING (	GOAI
									13 Feb '20	)	EDM 1	@ TBI	_ 3			Yar	ıni Go	ourd
OILERS	GP	G	А	Р	+/-	PIM	PP	SH	LIGHTNIN	G	GP	G	A	Р	+/-	PIM	PP	SH
Caleb Jones	1	1	0	1	0	0	0	0	Yanni Gou	rde	1	1	0	1	1	0	0	1
Leon Draisaitl	1	0	1	1	-1	0	0	0	Pat Maroo	n	1	1	0	1	1	0	0	(
Ryan Nugent-Hopkins	1	0	1	1	-1	0	0	0	Cedric Pa	quette	1	1	0	1	2	2	0	(
Josh Archibald	1	0	0	0	0	0	0	0	Cameron	Gaunce	1	0	1	1	1	0	0	(
Ethan Bear	1	0	0	0	1	0	0	0	Alex Killor	n	1	0	1	1	1	0	0	(
Matt Benning	1	0	0	0	0	0	0	0	Brayden P	oint	1	0	1	1	0	0	0	0
Colby Cave	1	0	0	0	-1	0	0	0	Luke Sche	nn	1	0	1	1	1	0	0	0
Alex Chiasson	1	0	0	0	-1	0	0	0	Erik Cerna	ık	1	0	0	0	0	0	0	0
Sam Gagner	1	0	0	0	-1	0	0	0	Braydon C	oburn	1	0	0	0	1	0	0	0
Gaetan Haas	1	0	0	0	0	0	0	0	Victor Hed	man	1	0	0	0	1	0	0	0
Zack Kassian	1	0	0	0	-1	0	0	0	Tyler John:	son	1	0	0	0	0	0	0	0
Jujhar Khaira	1	0	0	0	-1	0	0	0	Mathieu J	oseph	1	0	0	0	0	0	0	0
Oscar Klefbom	1	0	0	0	-3	0	0	0	Ondrej Pa	lat	1	0	0	0	-1	0	0	0
Adam Larsson	1	0	0	0	-1	0	0	0	Mikhail Se		1	0	0	0	1	0	0	0
Darnell Nurse	1	0	0	0	0	0	0	0	Kevin Sha		1	0	0	0	0	0	0	0
Patrick Russell	1	0	0	0	-1	0	0	0	Mitchell S	tephens	1	0	0	0	1	0	0	0
Riley Sheahan	1	0	0	0	0	0	0	0	Carter Ver		1	0	0	0	0	0	0	0
Kailer Yamamoto	1	0	0	0	0	0	0	0	Alexander	Volkov	1	0	0	0	-1	0	0	0
OU FDC OOALTENDEDC		0.0		М			W-L	0.7	0.4			CV			GAA			<b>cu</b> o/
OILERS GOALTENDERS Mike Smith		<b>GP</b> 1			IN 59			. <b>-u</b> 1 ·1-0	<b>GA</b> 2	<b>SA</b> 36		<b>SV</b> 34			<b>GAA</b> 2.03			<b>SV%</b> .944
LIGHTNING GOALTEND	FRS	GP		М	IN		W-L	-NT	GA	SA		sv			GAA		,	SV%
Andrei Vasilevskiy		1			60			-0-0	1	30		29			1.00			.967
GOALS BY PERIOD	1		2	3		ОТ	Т	OTAL	SHOTS BY	PERIOD	1	:	2		3	OT	TO	OTAL
Oilers	0		1	0	1	0		1	Oilers		10		7	1	3	0		30
Lightning	0		2	1		0		3	Lightning		14	1	3		0	0		37
POWERPLAY				PPG	i	ATT		PCT.	PENALTY K	ILLING				P	K	TSH		PCT.
Oilers				0		2		0.0	Oilers						0	0		0.0
Lightning				0		0		0.0	Lightning						2	2	1	00.0





# **TORONTO MAPLE LEAFS**

Scotiabank Arena 40 Bay St.

Toronto, ON M5J 2X2

Website: www.nhl.com/mapleleafs

Twitter: @MapleLeafs PR Twitter: @LeafsPR Arena Capacity: 18,819

# **EDMONTON OILERS VS TORONTO MAPLE LEAFS**

YEARLY REC	ORD 19	979-8	0 TO 2	2019	-20																
											AT	<b>EDMO</b>	NTON				I	T TO	RONTO	J	
SEASON	GP	W	L	T	OTL	GF	GA	PTS	PCT.	W	L	T	OTL	GF	GA	W	L	T	OTL	GF	GA
1979-80	4	2	1	1	0	23	18	5	0.625	1	1	0	0	11	9	1	0	1	0	12	9
1980-81	4	2	1	1	0	17	13	5	0.625	1	0	1	0	8	5	1	1	0	0	9	8
1981-82	3	2	1	0	0	12	12	4	0.667	2	0	0	0	11	5	0	1	0	0	1	7
1982-83	3	2	0	1	0	16	10	5	0.833	0	0	1_	0	6	6	2	0	0	0	10	4
1983-84	3	2	1	0	0	16	15	4	0.667	2	0	0	0	13	7	0	1	0	0	3	8
1984-85	3	2	0	1	0	19	8	5	0.833	0	0	1	0	3	3	2	0	0	0	16	5
1985-86	3	2	1	0	0	25	17	4	0.667	2	0	0	0	16	6	0	1	0	0	9	11
1986-87	3	2	1	0	0	18	10	4	0.667	1	0	0	0	9	2	1	1	0	0	9	8
1987-88	3	2	0	1	0	15	10	5	0.833	1	0	1	0	9	6	1	0	0	0	6	4
1988-89	3	3	0	0	0	23	5	6	1.000	1	0	0	0	9	1	2	0	0	0	14	4
1989-90	3	1	2	0	0	12	12	2	0.333	1	1	0	0	10	9	0	1	0	0	2	3
1990-91	3	2	1	0	0	9	6	4	0.667	1	0	0	0	3	2	1	1	0	0	6	4
1991-92	3	1	2	0	0	14	17	2	0.333	0	1	0	0	2	5	1	1	0	0	12	12
1992-93	3	0	2	1	0	7	13	1	0.167	0	1	1	0	5	9	0	1	0	0	2	4
1993-94	4	1	2	1	0	15	14	3	0.375	1	1	0	0	8	6	0	1	1	0	7	8
1994-95	4	2	2	0	0	17	14	4	0.500	1	1	0	0	10	9	1	1	0	0	7	5
1995-96	4	0	3	1	0	10	19	1	0.125	0	1	1	0	6	7	0	2	0	0	4	12
1996-97	4	3	1	0	0	17	17	6	0.750	2	0	0	0	10	8	1	1	0	0	7	9
1997-98	4	2	2	0	0	11	13	4	0.500	2	0	0	0	6	4	0	2	0	0	5	9
1998-99	3	0	3	0	0	5	11	0	0.000	0	2	0	0	3	8	0	1	0	0	2	3
1999-00	3	0	2	0	1	4	10	1	0.167	0	1	0	1	2	5	0	1	0	0	2	5
2000-01	3	1	2	0	0	8	8	2	0.333	1	1	0	0	5	4	0	1	0	0	3	4
2001-02	2	1	1	0	0	5	5	2	0.500	1	1	0	0	5	5	0	0	0	0	0	0
2002-03	3	2	1	0	0	10	9	4	0.667	1	1	0	0	5	5	1	0	0	0	5	4
2003-04	2	1	1	0	0	4	6	2	0.500	1	0	0	0	3	2	0	1	0	0	1	4
2004-05										NOT PL	.AY										
2005-06	1	0	1	0	0	2	3	0	0.000	0	1	0	0	2	3	0	0	0	0	0	0
2006-07	1	0	1	0	0	3	4	0	0.000	0	0	0	0	0	0	0	1	0	0	3	4
2007-08										NOT PL	.AY										
2008-09	2	1	1	0	0	6	6	2	0.500	0	1	0	0	2	5	1	0	0	0	4	1
2009-10	2	1	1	0	0	7	7	2	0.500	1	0	0	0	3	1	0	1	0	0	4	6
2010-11	2	1	1	0	0	6	4	2	0.500	0	1	0	0	1	4	1	0	0	0	5	0
2011-12	2	0	1	0	1	6	10	1	0.250	0	0	0	1	3	4	0	1	0	0	3	6
2012-13										NOT PL	.AY										
2013-14	2	0	1	0	1	5	10	1	0.250	0	1	0	0	0	4	0	0	0	1	5	6
2014-15	2	1	1	0	0	5	6	2	0.500	1	0	0	0	4	1	0	1	0	0	1	5
2015-16	2	1	1	0	0	5	5	2	0.500	1	0	0	0	5	2	0	1	0	0	0	3
2016-17	2	0	1	0	1	4	7	1	0.250	0	1	0	0	2	4	0	0	0	1	2	3
2017-18	2	0	2	0	0	4	7	0	0.000	0	1	0	0	4	6	0	1	0	0	0	1
2018-19	2	0	2	0	0	4	9	0	0.000	0	1	0	0	2	3	0	1	0	0	2	6
2019-20	2	1	1	0	0	7	8	2	0.500	0	1	0	0	1	4	1	0	0	0	6	4
1979-2020	104	44	48	8	4	396	378	100	0.481	26	21	6	2	207	179	18	27	2	2	189	199



# **EDMONTON OILERS VS TORONTO MAPLE LEAFS**

# 2019-20 RESULTS & STATISTICS

Maple Leafs

\* Overtime \*\* Shootout

71.4

<b>AT EDMONTON</b> 14 Dec '19	TOR 4	<b>SCO</b> @ EDN					<b>NING (</b> a Mikh		<b>AT TORONTO</b> 06 Jan '20		EDM 6	<b>SCO</b> (101 @					IING ( n Drai	
OILERS	GP	G	A	Р	+/-	PIM	PP	SH	MAPLE LEAF	S	GP	G	A	Р	+/-	PIM	PP	SH
Connor McDavid	2	1	3	4	1	0	0	0	Pierre Engva	II	2	1	3	4	3	0	0	0
Alex Chiasson	2	2	1	3	0	0	1	0	Frederik Gau	thier	2	2	0	2	2	0	0	0
Leon Draisaitl	2	1	2	3	-1	0	1	0	Alexander Ke	rfoot	2	1	1	2	0	2	0	0
Oscar Klefbom	2	1	1	2	1	0	0	0	Mitchell Mar	ner	2	1	1	2	0	0	1	0
Darnell Nurse	2	1	0	1	-2	0	0	0	Kasperi Kapa	anen	2	0	2	2	1	0	0	0
Kailer Yamamoto	1	1	0	1	1	2	0	0	Auston Matth		2	1	0	1	0	0	1	0
Ethan Bear	2	0	1	1	-2	0	0	0	Jason Spezza	1	2	1	0	1	0	0	0	0
Caleb Jones	2	0	1	1	0	2	0	0	Ilya Mikheyev		1	1	0	1	2	0	0	0
Adam Larsson	2	0	1	1	1	0	0	0	Tyson Barrie		2	0	1	1	0	0	0	0
Ryan Nugent-Hopkins	2	0	1	1	1	0	0	0	Justin Holl		2	0	1	1	0	6	0	0
Kris Russell	2	0	1	1	0	0	0	0	Zach Hyman		2	0	1	1	-1	0	0	0
Joakim Nygard	1	0	1	1	1	0	0	0	Morgan Riell		2	0	1	1	-1	0	0	0
Josh Archibald	2	0	0	0	-2	0	0	0	Adam Brooks		1	0	1	1	1	0	0	0
Gaetan Haas	2	0	0	0	0	2	0	0	Mason March	nment	1	0	1	1	1	0	0	0
Zack Kassian	2	0	0	0	0	0	0	0	Dmytro Tima:		1	0	1	1	1	0	0	0
Jujhar Khaira	2	0	0	0	-2	2	0	0	Cody Ceci		2	0	0	0	1	2	0	0
James Neal	2	0	0	0	0	0	0	0	Travis Dermo	itt	2	0	0	0	2	4	0	0
Riley Sheahan	2	0	0	0	-2	2	0	0	William Nyla		2	0	0	0	-3	0	0	0
Sam Gagner	1	0	0	0	-1	0	0	0	John Tavares		2	0	0	0	-3	0	0	0
Markus Granlund	1	0	0	0	0	0	0	0	Martin Marin	cin	1	0	0	0	-1	0	0	0
									Jake Muzzin		1	0	0	0	1	2	0	0
OILERS GOALTENDERS	S	GP		N	IIN		W-	L-OT	GA	SA		SV			GAA		,	SV%
Mike Smith		1			60		1	-0-0	4	36		32			4.02			.889
Mikko Koskinen		1			59		0	-1-0	3	31		28			3.04			.903
MAPLE LEAFS GOALTE	NDERS	GP		N	IIN		W-	L-OT	GA	SA		SV			GAA		,	SV%
Frederik Andersen		2			82		1	-0-0	4	56		52			2.94			.929
Michael Hutchinson		1			36		0	-1-0	3	16		13			4.97			.812
GOALS BY PERIOD	1		2		3	ОТ	1	TOTAL	SHOTS BY PE	RIOD	1		2		3	ОТ	TO	OTAL
Oilers	1		3		3	0		7	Oilers		29	2			13	0		72
Maple Leafs	1		4	3	3	0		8	Maple Leafs		24	2	7	1	.7	0		68
POWERPLAY				PP	3	ATT		PCT.	PENALTY KILL	ING				P		TSH		PCT.
Oilers				2	2	7		28.6	Oilers						3	5		60.0
						-		40.0							-	-		

40.0

Maple Leafs





#### **VANCOUVER CANUCKS**

Rogers Arena 800 Griffiths Way Vancouver, BC V6B 6G1 0: 604-899-4700

Website: www.nhl.com/canucks

PR Website: www.nhl.com/canucks/mediarelations

Twitter: @Canucks PR Twitter: @CanucksPR Arena Capacity: 18,870

### **EDMONTON OILERS VS VANCOUVER CANUCKS**

EARLY REC											AI	EDMO	NIUN				AI	VANU	OUVE	:K	
EASON	GP	W	L	Ţ	OTL	GF	GA	PTS	PCT.	W	Ļ		OTL	GF	GA	W	Ļ		OTL	GF	GA
979-80	4	1	2	1	0	11	17	3	0.375	0	1	1	0	6	9	1	1	0	0	5	8
980-81	4	2	2	0	0	19	13	4	0.500	I	1	0	0	9	10	<u>l</u> _	1	0	0	10	1.5
981-82	8	_ 5_	2	_ I	0	36	25	11	0.688	4	0	0	0	26	10	Ţ	2	Ī	0	10	15
982-83	8	5	2	1	0	42	25	11	0.688	2	Ţ	_ <u> </u>	0	18	13	3	1	0	0	24	12
983-84	8	6	1	I	0	51	32	13	0.813	3	0	_ I	0	29	16	3	1	0	0	22	16
984-85	8	3	3	2	0	38	28	8	0.500	3	Ţ	0	0	22	8	0	2	2	0	16	20
985-86	8	/_	0	I_	0	51	23	15	0.938	3	0	Ţ	0	31	12	4	0	0	0	20	11
986-87	8	7	0	1	0	44	23	15	0.938	4	0	0	0	19	9	3	0	1	0	25	14
987-88	8	7	0	Ţ	0	46	27	15	0.938	4	0	0	0	25	15	3	0	1	0	21	12
988-89	8	3	5	0	0	23	30	6	0.375	2	2	0	0	11	13	Ţ	3	0	0	12	17
989-90	8	6		1	0	32	19	13	0.813	3		0	0	18	13	3	0	1	0	14	- 6
990-91	8	5	3	0	0	41	34	10	0.625	4	0	0	0	23	14	1	3	0	0	18	20
991-92	/_	5	2	0	0	35	26	10	0.714	2	1	0	0	15	9	3	1	0	0	20	17
992-93		2	5	0	0	19	32	4	0.286	2		0	0	12	9	0	4	0	0	7	23
993-94	/_	3	4	0	0	26	25	6	0.429	2	2	0	0	15	11	1_	2	0	0	11	14
994-95	5_	1	3	1	0	14	24	3	0.300	0	2	0	0	3	10	1_	1	1	0	11	14
995-96	6	2	2	2	0	21	20	6	0.500	1	1	1	0	10	9	1_	1	1	0	11	1
996-97	5	2	2	_ 1_	0	19	12	5	0.500	1	1	1	0	8	7	1	1	0	0	11	
997-98	5_	1	4	0	0	12	20	2	0.200	1	1	0	0	6	8	0	3	0	0	6	12
998-99	6	5	0	_1_	0	20	9	11	0.917	3	0	0	0	12	6	2	0	1	0	8	
999-00	6	3	1	_ 1_	1	20	19	8	0.667	1	1	1	0	8	8	2	0	0	1	12	11
000-01	5	2	2	0	1	16	18	5	0.500	1	1	0	1	10	11	1	1	0	0	6	
001-02	5	2	1_	2	0	12	10	6	0.600	1	1	0	0	6	6	1_	0	2	0	6	
002-03	5	0	2	_ 1_	2	13	20	3	0.300	0	2	0	_1_	7	13	0	0	_1_	1	6	
003-04	6	2	3	0	1	15	20	5	0.417	1	1_	0	1	7	10	1	2	0	0	8	10
004-05										NOT PL	.AY										
005-06	8	6	1	0	1	31	27	13	0.813	3	1	0	0	13	11	3	0	0	1	18	16
006-07	8	2	5	0	1	17	24	5	0.313	1	3	0	0	. 7	14	1	2	0	1	10	10
007-08	8	4	4	0	0	16	23	8	0.500	2	2	0	0	10	14	2	2	0	0	6	(
008-09	6	3	3	0	0	18	19	6	0.500	2	1	0	0	10	7	1	2	0	0	8	12
009-10	6	2	3	0	1	11	19	5	0.417	2	0	0	_ 1	7	6	0	3	0	0	4	13
010-11	6	2	4	0	0	13	16	4	0.333	1	2	0	0	6	6	1	2	0	0	7	10
011-12	6	1_	4	0	1	13	22	3	0.250	1	2	0	0	8	11	0	2	0	1	5	11
012-13	5	3	1	0	1	16	11	7	0.700	2	0	0	1	13	5	1	1	0	0	3	6
013-14	5	2	3	0	0	12	16	4	0.400	1	1	0	0	6	4	1	2	0	0	6	12
014-15	5	0	3	0	2	15	21	2	0.200	0	3	0	0	6	10	0	0	0	2	9	11
015-16	5	3	0	0	2	14	9	8	0.800	2	0	0	0	8	2	1	0	0	2	6	7
016-17	5	4	0	0	1	14	7	9	0.900	2	0	0	1	9	5	2	0	0	0	5	2
017-18	4	2	2	0	0	11	9	4	0.500	2	0	0	0	8	4	0	2	0	0	3	į
018-19	4	2	2	0	0	10	12	4	0.500	1	1	0	0	5	6	1	1	0	0	5	(
019-20	4	2	2	0	0	10	13	4	0.500	1	1	0	0	5	7	1	1	0	0	5	6
979-2020	248	125	89	19	15	897	799	284	0.573	72	39	7	6	477	368	53	50	12	9	420	431



# **EDMONTON OILERS VS VANCOUVER CANUCKS**

<b>วก</b> 1ก วก	DECILITE	O CTATICTICC
/1119-/11	KESIII IS	& STATISTICS

\* Overtime \*\* Shootout

AT EDMONTON		SCO	RE			WIN	IING G	OAL	AT VANCO	UVER		SCO	RE			WINN	ING	GOAI
30 Nov '19	VAN 5	@ EDN	12			Tann	er Pea	rson	23 Dec '1	9	EDM 2	@ VAN	14			Quir	ın Hu	ghes
02 Oct '19	VAN 2	@ EDN	13			Conno	r McD	avid	01 Dec '1	9	EDM 3	@ VAN	12			Leor	Dra	isait
OILERS	GP	G	A	P	+/-	PIM	PP	SH	CANUCKS		GP	G	A	P	+/-	PIM	PP	SH
Leon Draisaitl	4	3	3	6	-3	0	2	0	Tanner Pe		4	3	4	7	3	2	0	1
Connor McDavid	4	2	4	6	-1	2	0	0	Bo Horvat		4	1	4	5	4	0	0	0
Zack Kassian	3	2	1	3	2	2	0	0	Quinn Hu		4	1	3	4	2	0	1	C
Alex Chiasson	4	0	2	2	-1	0	0	0	J.T. Miller		4	0	4	4	1	2	0	0
Darnell Nurse	4	0	2	2	2	5	0	0	Brock Boe		4	1	2	3	-2	0	0	Č
Matt Benning	2	0	2	2	3	2	0	0	Loui Eriks		4	2	0	2	2	6	0	0
Josh Archibald	4	1	0	1	-2	0	0	0	Josh Leive		3	2	0	2	3	0	0	C
Oscar Klefbom	4	1	0	1	-6	0	1	0	Alexander		3	1	1	2	3	0	0	C
Ryan Nugent-Hopkins	2	1	0	1	1	0	0	0	Tyler Grad		2	1	0	1	0	2	1	0
Ethan Bear	4	0	1	1	-1	4	0	0	Tyler Mott		1	1	0	1	1	0	0	0
James Neal	4	0	1	1	-1	0	0	0	Tyler Myer		4	0	1	1	4	0	0	0
Caleb Jones	3	0	1	1	-1	0	0	0	Christoph		4	0	1	1	0	0	0	0
Sam Gagner	2	0	1	1	1	0	0	0	Jake Virta		4	0	1	1	1	0	0	(
Markus Granlund	4	0	0	0	0	2	0	0	Jake viita Jordie Bei		3	0	1	1	-1	0	0	0
Gaetan Haas	4	0	0	0	-1	2	0	0	Adam Ga		3	0	1	1	-1	2	0	
	4	0	0	0	-2	0	0	0	Elias Pett		4	0	0	0	-2	2	0	0
Adam Larsson		0	_			0					4	0					0	
Jujhar Khaira	3	0	0	0	-4 -2	0	0	0	Tim Schal			0	0	0	1	0	0	0
Joakim Nygard	3	0	0	0		2		0	Troy Stech		4		0	_	1	0	_	0
Patrick Russell	3				-1		0	0	Jay Beagl		2	0	0	0			0	0
Kris Russell	3	0	0	0	-1	0	0	0	Oscar Far		2	0	0	0	-1	0	0	0
Riley Sheahan	3	0	0	0	-3	0	0	0	Zack Mac		2	0	0	0	0	0	0	0
Colby Cave	1	0	0	0	-1	2	0	0	Micheal F		1	0	0	0	-1	0	0	(
									Antoine R		1	0	0	0	0	7	0	(
									Brandon S	Sutter	1	0	0	0	0	0	0	0
OILERS GOALTENDERS		GP		MI	N		W-L	OT	GA	SA		sv			GAA			sv%
Mikko Koskinen		2		11	8		1-	1-0	5	59		54		2	2.54			.915
Mike Smith		2		12				1-0	7	71		64			3.51			.901
CANUCKS GOALTENDER	RS	GP		MI			W-L	OT	GA	SA		SV			GAA		:	SV%
Jacob Markstrom		4		23	6		2-	-2-0	10	109		99		2	2.54			.908
GOALS BY PERIOD	1		2	3		OT	T	OTAL	SHOTS BY	PERIOD	1		2		3	ОТ	T	OTAL
Oilers	4		3	3		0		10	Oilers		33	4			6	0		109
Canucks	4		4	5		0		13	Canucks		49	4	ô	3	6	0		131
POWERPLAY				PPG		ATT		PCT.	PENALTY I	KILLING				PI	K	TSH		PCT.
Oilers				3		9		33.3	Oilers					9	9	11		81.8
Canucks				2		11		18.2	Canucks						6	9		66.7





# **VEGAS GOLDEN KNIGHTS**

T-Mobile Arena 3780 S. Las Vegas Blvd. Las Vegas, NV 89158 0: 702-692-1600

Website: www.nhl.com/goldenknights

Twitter: @GoldenKnights Arena Capacity: 17,367

### **EDMONTON OILERS VS VEGAS GOLDEN KNIGHTS**

YEARLY RECORD 2017-18 TO 2019-20

											AT	EDMO	ONTON				A	t las	VEGA	S	
SEASON	GP	W	L	T	OTL	GF	GA	PTS	PCT.	W	L	T	OTL	GF	GA	W	L	T	OTL	GF	GA
2017-18	4	3	1	0	0	16	11	6	0.750	2	0	0	0	12	5	1	1	0	0	4	6
2018-19	4	1	3	0	0	9	16	2	0.250	1	1	0	0	5	7	0	2	0	0	4	9
2019-20	3	1	1	0	1	6	8	3	0.500	0	0	0	1	2	3	1	1	0	0	4	5
2017-2020	11	5	4	0	1	31	35	11	0.500	3	1	0	1	19	15	2	4	0	0	12	20



# **EDMONTON OILERS VS VEGAS GOLDEN KNIGHTS**

# 2019-20 RESULTS & STATISTICS

AT EDMONTON	SCORE	WINNING GOAL	AT LAS VEGAS	SCORE	WINNING GOAL
09 Mar '20 *	VGK 3 @ EDM 2	Shea Theodore	26 Feb '20	EDM 0 @ VGK 3	Max Pacioretty
			23 Nov 119	FDM 1 @ VGK 2	Markus Granfund

OILERS	GP	G	Α	Р	+/-	PIM	PP	SH	GOLDEN K	NIGHTS	GP	G	Α	Р	+/-	PIM	PP	SH
Leon Draisaitl	3	0	3	3	2	0	0	0	Shea Theo	dore	3	3	0	3	3	0	0	0
Connor McDavid	2	2	0	2	0	0	1	0	Alec Marti	nez	2	0	3	3	0	0	0	0
Ryan Nugent-Hopkins	3	1	1	2	-1	0	0	0	Jonathan I	Marchessault	3	1	1	2	2	0	0	0
Zack Kassian	2	0	2	2	2	0	0	0	Nate Schn	nidt	3	0	2	2	-1	0	0	0
Ethan Bear	3	1	0	1	0	2	0	0	Max Pacio	rettv	3	1	0	1	0	4	0	0
Alex Chiasson	3	1	0	1	0	2	0	0	Nick Cous	ins	2	1	0	1	-1	0	1	0
Markus Granlund	2	1	0	1	1	0	0	0	Nicolas Ro	ΟV	2	1	0	1	0	0	1	0
Gaetan Haas	3	0	1	1	1	0	0	0	Cody Eaki	ń	1	1	0	1	-1	0	0	0
Oscar Klefbom	2	0	1	1	-1	2	0	0	Nick Holde		3	0	1	1	1	0	0	0
James Neal	2	0	1	1	0	0	0	0	William Ka	arlsson	3	0	1	1	2	0	0	0
Patrick Russell	2	0	1	1	0	2	0	0	Reilly Smi	th	3	0	1	1	0	0	0	0
Kailer Yamamoto	1	0	1	1	1	0	0	0	Paul Stast		3	0	1	1	2	2	0	0
Josh Archibald	3	0	0	0	-2	0	0	0	William Ca		3	0	0	0	0	0	0	0
Adam Larsson	3	0	0	0	0	2	0	0	Bravden M		3	0	0	0	-1	2	0	0
Darnell Nurse	3	0	0	0	1	0	0	0	Tomas Nos		3	0	0	0	0	0	0	0
Riley Sheahan	3	0	0	0	-2	0	0	0	Rvan Reav		3	0	0	0	0	2	0	0
Andreas Athanasiou	2	0	0	0	-2	0	0	0	Mark Ston		2	0	0	0	1	0	0	0
Tyler Ennis	2	0	0	0	-2	0	0	0	Zach Whit		2	0	0	0	0	0	0	0
Caleb Jones	2	0	0	0	-1	0	0	0	Deryk Eng		1	0	0	0	0	0	0	0
Juihar Khaira	2	0	0	0	1	0	0	0	Cody Glas		1	0	0	0	-1	0	0	0
Kris Russell	2	0	0	0	0	0	0	0	Nicolas Ha		1	0	0	0	-1	0	0	0
Matt Benning	1	0	0	0	1	0	0	0	Jon Merrill		1	0	0	0	0	0	0	0
Mike Green	1	0	0	0	-1	0	0	0	Brandon P		1	0	0	0	-1	0	0	0
William Lagesson	1	0	0	0	-1	0	0	0		Stephenson	1	0	0	0	-1	0	0	0
Joakim Nygard	1	0	0	0	-1	0	0	0	Alex Tuch	stephenson	1	0	0	0	-1	0	0	0
Journal Hyguru	•	Ü	Ü	Ü	-	Ū	Ů	v	Allox ruon		1	Ü	Ü	Ü	-	Ů	Ü	Ü
OILERS GOALTENDERS		GP			IN			L-OT	GA	SA		SV			GAA			SV%
Mike Smith		1			60		1-	-0-0	2	27		25			2.01			.926
Mikko Koskinen		2		1	22		0-	-1-1	6	81		75			2.96			.926
GOLDEN KNIGHTS GOALTEND	DERS	GP		M	IN		W-I	L-OT	GA	SA		SV			GAA		,	sv%
Marc-Andre Fleury		3		1	80		2-	-1-0	6	84		78			2.00			.929
GOALS BY PERIOD	1		2	3	}	ОТ	1	OTAL	SHOTS BY	PERIOD	1	2	2		3	ОТ	TO	DTAL
Oilers	3		1	2	2	0		6	Oilers		24	29	)	3	0	1		84
Golden Knights	3		1	3		1		8	Golden Kni	ghts	33	39			4	2		108
POWERPLAY				PPG	ì	ATT		PCT.	PENALTY K	ILLING				P	K	TSH		PCT.
POWERPLAY Oilers				PP0	ì	ATT 6		<b>PCT.</b> 16.7	PENALTY K Oilers	ILLING					<b>K</b> 3	<b>TSH</b> 5		<b>PCT.</b> 60.0





### **WASHINGTON CAPITALS**

Capital One Arena 601 F St. NW Washington, DC 20004 0: 202-628-3200

Website: www.nhl.com/capitals PR Website: www.capitalstoday.com

Twitter: @Capitals PR Twitter: @CapitalsPR Arena Capacity: 18,573

# **EDMONTON OILERS VS WASHINGTON CAPITALS**

YEARLY REC	יו טווט	J / J-U	0 10 2	2013	-20						AT	EDMO	NTON				AT	WASH	IINGT	ON	
SEASON	GP	W	L	T	OTL	GF	GA	PTS	PCT.	W	L	T	OTL	GF	GA	W	L	T	OTL	GF	GA
1979-80	4	3	1	0	0	22	13	6	0.750	1	1	0	0	12	8	2	0	0	0	10	5
1980-81	4	1	2	1	0	14	17	3	0.375	1	0	1	0	8	5	0	2	0	0	6	12
1981-82	3	2	0	1	0	15	10	5	0.833	1	0	0	0	5	3	1	0	1	0	10	7
1982-83	3	2	0	1	0	14	9	5	0.833	1	0	1	0	9	6	1	0	0	0	5	3
1983-84	3	2	1	0	0	20	16	4	0.667	1	0	0	0	11	3	1	1	0	0	9	13
1984-85	3	1	0	2	0	14	11	4	0.667	0	0	2	0	6	6	1	0	0	0	8	5
1985-86	3	0	3	0	0	8	15	0	0.000	0	1	0	0	2	5	0	2	0	0	6	10
1986-87	3	1	2	0	0	11	13	2	0.333	1	1	0	0	9	8	0	1	0	0	2	5
1987-88	3	1	2	0	0	5	8	2	0.333	1	0	0	0	3	2	0	2	0	0	2	6
1988-89	3	1	2	0	0	9	16	2	0.333	1	1	0	0	6	11	0	1	0	0	3	5
1989-90	3	2	1	0	0	13	11	4	0.667	0	1	0	0	3	4	2	0	0	0	10	7
1990-91	3	0	3	0	0	6	12	0	0.000	0	2	0	0	3	6	0	1	0	0	3	6
1991-92	2	0	2	0	0	7	12	0	0.000	0	1	0	0	5	6	0	1	0	0	2	6
1992-93	2	1	1	0	0	7	6	2	0.500	1	0	0	0	4	2	0	1	0	0	3	4
1993-94	2	0	1	1	0	4	5	1	0.250	0	1	0	0	2	3	0	0	1	0	2	2
1994-95										NOT PL	.AY										
1995-96	2	0	2	0	0	4	8	0	0.000	0	1	0	0	1	2	0	1	0	0	3	6
1996-97	2	2	0	0	0	7	2	4	1.000	1	0	0	0	4	1	1	0	0	0	3	1
1997-98	2	1	1	0	0	5	4	2	0.500	1	0	0	0	4	2	0	1	0	0	1	2
1998-99	2	1	1	0	0	11	6	2	0.500	1	0	0	0	8	2	0	1	0	0	3	4
1999-00	1	1	0	0	0	6	2	2	1.000	1	0	0	0	6	2	0	0	0	0	0	0
2000-01	1	0	1	0	0	0	4	0	0.000	0	0	0	0	0	0	0	1	0	0	0	4
2001-02	2	1	1	0	0	6	5	2	0.500	1	0	0	0	4	1	0	1	0	0	2	4
2002-03	1	1	0	0	0	5	3	2	1.000	1	0	0	0	5	3	0	0	0	0	0	0
2003-04	1	0	1	0	0	0	1	0	0.000	0	0	0	0	0	0	0	1	0	0	0	1
2004-05										NOT PL											
2005-06										NOT PL	.AY										
2006-07	1	1	0	0	0	4	0	2	1.000	1	0	0	0	4	0	0	0	0	0	0	0
2007-08	1	0	0	0	1	4	5	1	0.500	0	0	0	0	0	0	0	0	0	1	4	5
2008-09	1	1	0	0	0	5	2	2	1.000	0	0	0	0	0	0	1	0	0	0	5	2
2009-10	1	0	1	0	0	2	4	0	0.000	0	1	0	0	2	4	0	0	0	0	0	0
2010-11	1	0	1	0	0	0	5	0	0.000	0	0	0	0	0	0	0	1	0	0	0	5
2011-12	1	1	0	0	0	2	1	2	1.000	1	0	0	0	2	1	0	0	0	0	0	0
2012-13										NOT PL	.AY										
2013-14	2	0	2	0	0	3	8	0	0.000	0	1	0	0	1	4	0	1	0	0	2	4
2014-15	2	2	0	0	0	8	6	4	1.000	1	0	0	0	3	2	1	0	0	0	5	4
2015-16	2	0	2	0	0	4	8	0	0.000	0	1	0	0	4	7	0	1	0	0	0	1_
2016-17	2	1	1	0	0	5	3	2	0.500	1	0	0	0	4	1	0	1	0	0	1	2
2017-18	2	0	1	0	1	3	7	1	0.250	0	1	0	0	2	5	0	0	0	1	1	2
2018-19	2	1	1	0	0	6	5	2	0.500	11	0	0	0	4	1	0	1	0	0	2	4
2019-20	1	1	0	0	0	4	3	2	1.000	1	0	0	0	4	3	0	0	0	0	0	0
1979-2020	77	32	37	6	2	263	266	72	0.468	21	14	4	0	150	119	11	23	2	2	113	147



# **EDMONTON OILERS VS WASHINGTON CAPITALS**

### 2019-20 RESULTS & STATISTICS

Capitals

\* Overtime \*\* Shootout

100.0

AT EDMONTON 24 Oct '19 * V	VSH 3	SCO @ EDM					<b>VING G</b> n Drai:		AT WASHIN	GTON		SCO	RE			WINN	IING	GOAL
	1011 0	CLDI					ii biai											
OILERS	GP	G	Α	Р	+/-	PIM	PP	SH	CAPITALS		GP	G	Α	Р	+/-	PIM	PP	SH
Leon Draisaitl	1	2	1	3	3	0	0	0	Alex Ovechi	in	1	2	0	2	-2	2	1	0
Connor McDavid	1	1	2	3	4	0	0	0	Jakub Vran	3	1	1	1	2	0	0	0	0
Zack Kassian	1	0	2	2	2	2	0	0	John Carlso	n	1	0	1	1	1	0	0	(
Darnell Nurse	1	1	0	1	1	0	0	0	Jonas Siege	nthaler	1	0	1	1	1	0	0	(
Alex Chiasson	1	0	1	1	-1	0	0	0	Tom Wilson		1	0	1	1	0	2	0	C
James Neal	1	0	1	1	-1	0	0	0	Nicklas Bad	kstrom	1	0	0	0	-2	0	0	0
Josh Archibald	1	0	0	0	0	0	0	0	Nic Dowd		1	0	0	0	0	0	0	0
Ethan Bear	1	0	0	0	0	0	0	0	Lars Eller		1	0	0	0	0	0	0	C
Matt Benning	1	0	0	0	1	2	0	0	Radko Guda	as .	1	0	0	0	-1	0	0	(
Sam Gagner	1	0	0	0	0	0	0	0	Carl Hageli	n	1	0	0	0	0	0	0	(
Markus Granlund	1	0	0	0	0	2	0	0	Garnet Hatl		1	0	0	0	0	0	0	(
Jujhar Khaira	1	0	0	0	0	0	0	0	Nick Jensen		1	0	0	0	-1	0	0	(
Oscar Klefbom	1	0	0	0	1	0	0	0	Michal Kem		- Î	0	0	0	-1	0	0	Č
Brandon Manning	1	0	0	0	0	0	0	0	Evgeny Kuz		1	0	0	0	0	2	0	Č
Ryan Nugent-Hopkins	1	0	0	0	-1	0	0	0	Brendan Le		1	0	0	0	0	0	0	0
Patrick Russell	1	0	0	0	0	0	0	0	Dmitry Orlo		- Î	0	0	0	-2	0	0	0
Kris Russell	1	0	0	0	0	0	0	0	T.J. Oshie		1	0	0	0	-1	0	0	Č
Riley Sheahan	1	0	0	0	0	0	0	0	Chandler St	ephenson	1	0	0	0	0	0	0	(
,																		
OILERS GOALTENDERS		GP		M	IN		W-L	OT	GA	SA		SV			GAA			SV%
Mikko Koskinen		1			61		1-	0-0	3	28		25		2	2.95			.893
CAPITALS GOALTENDER	S	GP		M	IN		W-L	OT	GA	SA		SV			GAA			SV%
Braden Holtby		1			61		0-	0-1	4	40		36		;	3.92			.900
GOALS BY PERIOD	1		2	3		ОТ	т	OTAL	SHOTS BY P	FRIND	1		 )		3	ОТ	TI	OTAL
Oilers	1		0	2		1		4	Oilers		11	14	_		4	1		40
Capitals	0		3	(		0		3	Capitals		8	1			9	0		28
POWERPLAY				PPG	ì	ATT		PCT.	PENALTY KII	LING				P	K	TSH		PCT
Oilers				(		2		0.0	Oilers						1	2		50.0
Olicia								0.0	Olicis						J			00.0

50.0

Capitals





### **WINNIPEG JETS**

Bell MTS Place 300 Portage Ave. Winnipeg, MB R3C 5S4 0: 204-926-5599

Website: www.nhl.com/jets

PR Website: www.nhl.com/jets/media

Twitter: @NHLJets PR Twitter: @WpgJetsPR Arena Capacity: 15,294

### **EDMONTON OILERS VS WINNIPEG JETS**

### YEARLY RECORD 1999-00 TO 2019-20

TEARLE REGO	יו שוו	JJJ U	0 10 1	2010	, 20						AT	EDMO	NTON				A <sup>-</sup>	r win	INIPE	G	
SEASON	GP	W	L	T	OTL	GF	GA	PTS	PCT.	W	L	Т	OTL	GF	GA	W	L	Т	OTL	GF	GA
1999-00	2	2	Ō	Ö	0	8	4	4	1.000	1	Ō	Ö	0	5	4	ï	Ō	Ō	0	3	0
2000-01	1	0	1	0	0	1	3	0	0.000	0	1	0	0	1	3	0	0	0	0	0	0
2001-02	1	0	1	0	0	2	3	0	0.000	0	0	0	0	0	0	0	1	0	0	2	3
2002-03	2	1	0	1	0	6	3	3	0.750	0	0	1	0	3	3	1	0	0	0	3	0
2003-04	1	1	0	0	0	5	1	2	1.000	1	0	0	0	5	1	0	0	0	0	0	0
2004-05									DID	NOT PL	AY										
2005-06									DID	NOT PL	AY										
2006-07	1	1	0	0	0	5	1	2	1.000	1	0	0	0	5	1	0	0	0	0	0	0
2007-08	1	1	0	0	0	4	2	2	1.000	0	0	0	0	0	0	1	0	0	0	4	2
2008-09	1	0	0	0	1	3	4	1	0.500	0	0	0	1	3	4	0	0	0	0	0	0
2009-10	1	0	1	0	0	2	3	0	0.000	0	0	0	0	0	0	0	1	0	0	2	3
2010-11	1	1	0	0	0	5	3	2	1.000	1	0	0	0	5	3	0	0	0	0	0	0
2011-12	1	1	0	0	0	5	3	2	1.000	0	0	0	0	0	0	1	0	0	0	5	3
2012-13										NOT PL	AY										
2013-14	3	1	1	0	1	12	10	3	0.500	1	1	0	0	10	7	0	0	0	1	2	3
2014-15	3	0	1	0	2	7	12	2	0.333	0	1	0	0	1	4	0	0	0	2	6	8
2015-16	3	2	0	0	1	6	4	5	0.833	1	0	0	1	4	3	1	0	0	0	2	1
2016-17	3	3	0	0	0	12	5	6	1.000	1	0	0	0	3	2	2	0	0	0	9	3
2017-18	3	0	3	0	0	5	14	0	0.000	0	2	0	0	2	10	0	1	0	0	3	4
2018-19	3	1	1	0	1	12	13	3	0.500	0	1	0	0	3	4	1	0	0	1	9	9
2019-20	3	1	1	0	1	5	6	3	0.500	1	1	0	0	5	6	0	0	0	0	0	1
1979-2020	34	16	10	1	7	105	94	40	0.588	8	7	1	2	55	55	8	3	0	4	50	40
WPG 2011-2020	22	9	7	0	6	64	67	24	0.545	4	6	0	1	28	36	5	1	0	4	36	32
ATL 1999-2011	12	7	3	- 1	1	41	27	16	0.667	4	1	1	1	27	19	3	2	0	0	14	8

<sup>\*</sup> Franchise located in Atlanta from 1999-00 to 2010-11. Moved to Winnipeg for 2011-12 season.



### **EDMONTON OILERS VS WINNIPEG JETS**

# 2019-20 RESULTS & STATISTICS

**POWERPLAY** 

0ilers

Jets

PPG

2

0

ATT

5

6

PCT.

40.0

0.0

PENALTY KILLING

0ilers

Jets

PK

6

3

TSH

6

5

PCT.

100.0

60.0

Mike Smith         3         183         1-1-1         5         88         83         1.64           JETS GOALTENDERS Connor Hellebuyck         GP         MIN         W-L-OT         GA         SA         SV         GAA         SS           GOALS BY PERIOD         1         2         3         OT         TOTAL         SHOTS BY PERIOD         1         2         3         OT         TOTAL           Oilers         1         3         1         0         5         Oilers         24         32         28         4	<b>AT EDMONTON</b> 11 Mar '20	WPG 4	<b>SCO</b> @ EDN					<b>VING G</b> yle Cor		AT WINNI 20 Oct '1		EDM 0	<b>SCO</b> @ WPG					<b>VING (</b> yle Co	
Leon Draisaith         3         2         1         3         1         0         2         0         Blake Wheeler         3         3         0         3         1         2         0           Ryan Nugent-Hopkins         3         1         2         3         4         0         0         Patrik Laine         2         1         0         1         0         0         0         1         0         0         0         1         0         0         0         0         0         0         1         1         0         0         0         0         1         1         0	29 Feb '20	WPG 2	@ EDN	И 3		Ryar	Nuger	nt-Hop	kins										
Connor McDavid   3	OILERS	GP	G	A	P	+/-	PIM	PP	SH	JETS		GP	G	A	Р	+/-	PIM	PP	SH
Ryan Nugent-Hopkins   3	Leon Draisaitl	3	2	1	3	-1	0	2	0	Kyle Conr	or	3	3	0	3	1	2	0	0
Tyler Ennis	Connor McDavid	3	1		3	-1	2	0	0	Blake Wh	eeler	3	1	2	3	3	0	0	0
Zack Kassian         3         0         1         1         1         0         0         Nikolaj Ehlers         3         0         1         1         2         0         0         Darnell Nurse         3         0         1         1         2         0         0         Do O         Do D	Ryan Nugent-Hopkins	3	1	2	3		4	0	0			2	1	0	1	1	0	0	0
Darnell Nurse			1	0	1	-1	0	0	0	Logan Sh	aw		1	0			0	0	0
Adam Larsson   2	Zack Kassian	3	0	1	1	1	0	0	0	Nikolaj El	nlers	3	0	1	1	2	0	0	0
Nathan Beaulieu   2	Darnell Nurse	3	0	1	1	-2	2	0	0	Neal Pion	k	3	0	1	1	0	0	0	0
Josh Archibald	Adam Larsson	2	0	1	1	0	0	0	0	Mark Sch	eifele	3	0	1	1	1	0	0	0
Ethan Bear   3   0   0   0   -1   0   0   0   0   0   0   0   0   0	Kailer Yamamoto	1	0	1	1	-1	0	0	0	Nathan B	eaulieu	2	0	1	1	1	0	0	0
Matt Benning         3         0         0         0         -1         0         0         0         Josh Morrissey         2         0         1         1         3         0         0         Alex Chiasson         3         0         0         -1         0	Josh Archibald	3	0	0	0	-2	0	0	0	Gabriel B	ourque	2	0	1	1	1	0	0	0
Matt Benning         3         0         0         0         -1         0         0         0         Josh Morrissey         2         0         1         1         3         0         0         Alex Chiasson         3         0         0         -1         0	Ethan Bear	3	0	0	0	-1	0	0	0			2	0	1	1	2	0	0	0
Alex Chiasson         3         0         0         -1         0         0         Nicholas Shore         2         0         1         1         0         0         Jujhar Khaira         3         0         0         0         2         0         0         Anthony Bitetto         1         0         1         1         0	Matt Benning	3	0	0	0	-1	0	0	0	Josh Morr	issev	2	0	1	1	3	0	0	0
Riley Sheahan   3		3	0	0	0	-1	0	0	0	Nicholas	Shore		0	1	1	1	0	0	0
Riley Sheahan   3	Juihar Khaira	3	0	0	0	0	2	0	0	Anthony F	Bitetto	1	0	1	1	0	0	0	0
Andreas Athanasiou   2			0	0	0			0					0	0	0	-1	0	0	0
Caleb Jones   2			0	0	0	0	0	0	0				0	0	0	-1	2	0	O
Oscar Klefbom   2			0	0	0	-2	2	0					0	0	0	1		0	0
Dames Neal   2	Oscar Klefbom		0	0	0	0	0	0	0			3	0	0	0	-1	0	0	0
Patrick Russell			0	0	0	0	0	0	0			2	0	0	0	-1	0	0	0
Kris Russell	Patrick Russell	2	0	0	0	-2	0	0	0				0	0	0	2	2	0	0
Markus Granlund         1         0	Kris Russell		0	0	0	0	0	0	0				0	0	0	0		0	0
Gaetan Haas	Markus Granlund		0	0	0	0	0	0	0				0	0	0	0	0	0	0
Tomas Jurco		1	0	0	0	0	0	0	0			1	0	0	0	0	0	0	0
Brandon Manning		1	0	0	0							1	0			0			0
Ville Heinola         1         0 <td></td> <td>_</td> <td></td> <td>-1</td> <td>0</td> <td></td> <td>Ö</td>														_		-1	0		Ö
Bryan Little	Dianaon maning	-		•	·		·	·	·			1	0	0		0	0	0	0
Mike Smith         3         183         1-1-1         5         88         83         1.64           JETS GOALTENDERS         GP         MIN         W-L-OT         GA         SA         SV         GAA         SS           Connor Hellebuyck         3         182         2-1-0         5         88         83         1.65           GOALS BY PERIOD         1         2         3         OT         TOTAL         SHOTS BY PERIOD         1         2         3         OT         TO           Oilers         1         3         1         0         5         Oilers         24         32         28         4																0			0
Mike Smith         3         183         1-1-1         5         88         83         1.64           JETS GOALTENDERS         GP         MIN         W-L-OT         GA         SA         SV         GAA         SS           Connor Hellebuyck         3         182         2-1-0         5         88         83         1.65           GOALS BY PERIOD         1         2         3         OT         TOTAL         SHOTS BY PERIOD         1         2         3         OT         TO           Oilers         1         3         1         0         5         Oilers         24         32         28         4	OILERS GOALTENDERS	\$	GP		N	IIN		W-I	-NT	GΔ	SA		SV			GΔΔ		9	SV%
Connor Hellebuyck         3         182         2-1-0         5         88         83         1.65           GOALS BY PERIOD         1         2         3         0T         TOTAL         SHOTS BY PERIOD         1         2         3         0T         TOTAL           Oilers         1         3         1         0         5         Oilers         24         32         28         4		-																	.943
GOALS BY PERIOD         1         2         3         OT         TOTAL         SHOTS BY PERIOD         1         2         3         OT         TOTAL           Oilers         1         3         1         0         5         Oilers         24         32         28         4																			SV%
Oilers         1         3         1         0         5         Oilers         24         32         28         4	Connor Hellebuyck		3		1	.82		2-	1-0	5	88		83			1.65			.943
	GOALS BY PERIOD	1		2		3	ОТ	Т	OTAL	SHOTS BY	PERIOD	1		2		3	ОТ	TO	OTAL
	Oilers	1		3		1	0		5	Oilers		24	3	2	2	8	4		88
	Jets	0		4			0		6	Jets		22							89



#### 2020-21 REGULAR SEASON SCHEDULE BREAKDOWN VERSUS OPPONENTS



#### **CALGARY**

At Edmonton - Feb. 20, Mar. 6, Apr. 2, Apr. 29, May 1 At Calgary - Feb. 6, Feb. 19, Mar. 15, Mar. 17, May 7



#### MONTREAL

At Edmonton - Jan. 16, Jan. 18, Apr. 19, Apr. 20 At Montreal - Feb. 11, Mar. 22, Mar. 24, Mar. 26, Apr.5



#### **OTTAWA**

At Edmonton - Jan. 31, Feb. 2, Mar. 8, Mar. 10, Mar. 12 At Ottawa - Feb. 8, Feb. 9, Apr. 7, Apr. 9



#### TORONT

At Edmonton - Jan. 28, Jan. 30, Feb. 27, Mar. 1, Mar. 3 At Toronto - Jan. 20, Jan. 22, Mar. 27, Mar. 29




#### VANCOUVER

At Edmonton - Jan. 13, Jan. 14, Apr. 3, Apr. 12, Apr. 14 At Vancouver - Feb. 23, Feb. 25, Mar. 13, May 4, May 6



#### WINNIPEG

At Edmonton - Feb. 15, Feb. 17, Mar. 18, Mar. 20 At Winnipeg - Jan. 24, Jan. 26, Apr. 17, Apr. 26, Apr. 28



"MUST BE LEGAL DRINKING AGE. MOLSON CANADIAN IS A REGISTERED TRADEMARK OF MOLSON CANADA 2005.
THE EDMONTON OILERS NAME AND ASSOCIATED LOGOS ARE TRADEMARKS OF EDMONTON OILERS HOCKEY CORP. AND ARE USED UNDER LICENSE.

LAGER

